WA52M7750AV

Samsung activewash[™] Top-Load Washer

5.2 cu. ft. Capacity DOE



Available Colors



Fingerprint Resistant Black Stainless Steel (shown)





Signature Features

VRT Plus[™] Technology

• Built-in sink for pre-treatment.

• Uses the power of steam to remove stains without pre-treatment.

• Reduces vibration 40% more than standard VRT[™] for quiet washing.

activewash™

Steam Wash

activewash™



Steam Wash

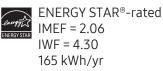
Features

- activewash[™]
- Steam Wash
- VRT Plus[™] Technology
- 5.2 cu. ft. Capacity
- Self Clean
- Smart Care
- Swirl Drum Interior
- EZ Drawer Dispenser
- 800 RPM Maximum Spin Speed
- Stainless Steel Pulsator
- Direct Drive Motor
- 13 Preset Wash Cycles
- 10 Options
- LED Display: Ice Blue
- Door Lid: Chrome Deco Transparent Glass
- Soft-Close Lid

Convenience

- Child Lock
- Delay End
- Dispenser Trays: Main Wash, Softener, Bleach (Manual)

Rating



SAMSUNG

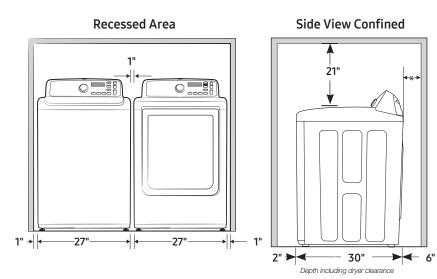
WA52M7750AV

Samsung activewash[™] Top-Load Washer

5.2 cu. ft. Capacity DOE

Installation Specifications

Alcove or closet installation





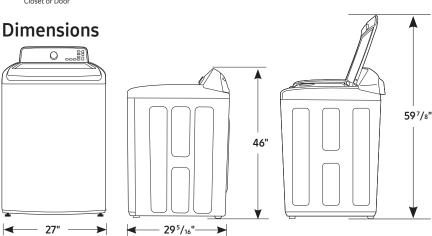
Minimum clearances for closets and alcoves:

Sides – 1" Top – 21" Rear – 6" Closet Fror

Rear – 6" Closet Front – 2"

If the washer and dryer are installed together, the closet front must have at least a 72-inch² unobstructed air opening. Your washer alone does not require a specific air opening.

*Required spacing (External exhaust elbow may require additional space.)



13 Preset Wash Cycles:

Normal, Bedding/WaterProof, Heavy Duty, Permanent Press, Steam Sanitize, Colors/Darks, Brilliant Whites, Active Wear, Delicates/Hand Wash, Quick Wash, Rinse + Spin, Spin Only, Deep Wash

10 Options:

Self Clean, Delay End, My Cycle, Pre Soak, Extra Rinse, Sound On/Off, Child Lock, Fabric Softener, Smart Care, Eco Plus

6 Temperature Settings:

Extra Hot, Hot, Warm, Eco Warm, Cold, Cool

5 Spin Settings: Extra High, High, Medium, Low, No Spin

5 Soil Settings: Heavy, Heavy Medium, Normal, Low Medium, Light

2 Sound Level Settings: On/Off

Dispenser Trays: Main Wash, Softener, Bleach (Manual)

Warranty

One (1) Year Parts and Labor Three (3) Years Stainless Steel Tub (Part Only) Ten (10) Years Direct Drive Motor (Part Only)

Product Dimensions & Weight (WxHxD)

Dimensions: 27" x 46" x 29⁵/₁₆" Weight: 143.3 lbs

Shipping Dimensions & Weight (WxHxD)

Dimensions: 29⁹/₁₆" x 48³/₁₆" x 31¹/₁₆" Weight: 154.3 lbs

Color Fingerprint Resis	Model #	UPC Code
Black Stainless S		887276196428
White	WA52M7750AW	887276196435
Matching Dryer (Electric/Gas) Fingerprint Resistant		
Black Stainless S	iteel DVE52M7750V	887276196855
White	DVE52M7750W	887276196862
Fingerprint Resis	stant	
Black Stainless S	iteel DVG52M7750V	887276197029
White	DVG52M7750W	887276197036

Actual color may vary. Design, specifications, and color availability are subject to change without notice. Non-metric weights and measurements are approximate.

©2018 Samsung Electronics America, Inc., 85 Challenger Road, Ridgefield Park, NJ 07660. Tel: 800-SAMSUNG. samsung.com. Samsung is a registered trademark of Samsung Electronics Co., Ltd.

SAMSUNG