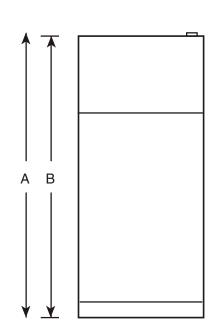
## **GTE18GMH**

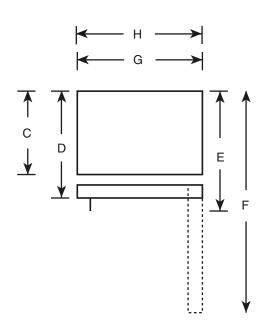
# GE® Series ENERGY STAR® 17.5 Cu. Ft. Top-Freezer Refrigerator

#### **DIMENSIONS AND INSTALLATION INFORMATION (IN INCHES)**

Overall Dimensions	Height to top of hinge (in.) A	67-3/8
	Height to top of case (in.) <b>B</b>	66-7/8
	Case depth without door (in.) <b>C</b>	26-5/8
	Case depth less door handle (in.) <b>D</b>	30-1/2
	Case depth with door handle (in.) <b>E</b>	32-7/8
	Depth with fresh food door open $90^\circ$ (in.) <b>F</b>	56-3/4
	Width (in.) <b>G</b>	28
	Width with door open 90° inc. door handle (in.) <b>H</b>	30-7/8
Air Clearances	Each side (in.)	3/4
	Top (in.)	1
	Back (in.)	2



**FRONT VIEW** 



**TOP VIEW** 









#### **GTE18GMH**

### GE® Series ENERGY STAR® 17.5 Cu. Ft. Top-Freezer Refrigerator

#### **FEATURES AND BENEFITS**

2014 ENERGY STAR® qualified

Upfront temperature controls – Easy-to-use controls regulate both fresh food and freezer sections

Adjustable spillproof glass shelves – Hold up to 12 oz. of spilled liquids for easy cleanup and adjust to provide additional food-storage options

Equipped for optional icemaker – Easily accommodates the installation of an icemaker

Snack drawer - Conveniently stores favorite foods and allows for quick, easy access

Adjustable-humidity drawers – Controls helps food stay fresh

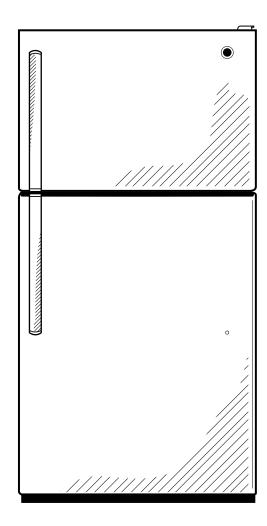
Gallon door storage - Larger items are easily accommodated in the door -

Can storage door shelf - Holds cans in the door for easy selection and quick access

 $\label{lem:adjustable} \begin{tabular}{ll} Adjustable wire freezer shelf-Easily adjusts between two positions to accommodate items of all shapes and sizes \end{tabular}$ 

Spillproof freezer floor - Seamless design of the freezer floor wipes up easily for quick cleanup

Model GTE18GMHES - Slate





As an ENERGY STAR® partner, GE has determined that this product meets the ENERGY STAR guidelines for energy efficiency.