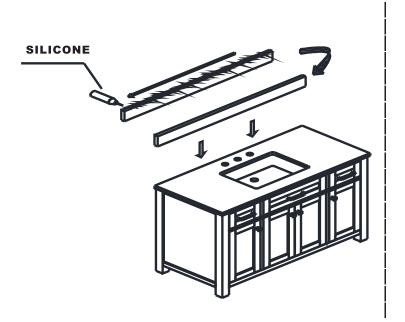


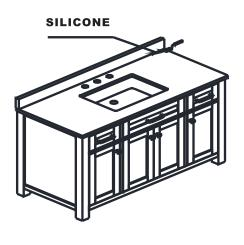
Box Dimensions W: 33" H: 40" D: 25"G.W: 137 LBS

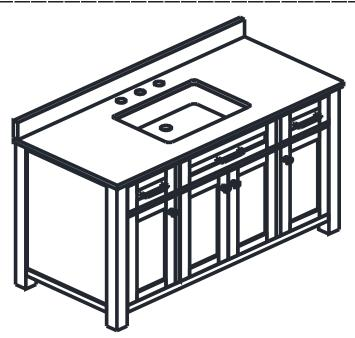




## **BACK SPLASH INSTALLATION**

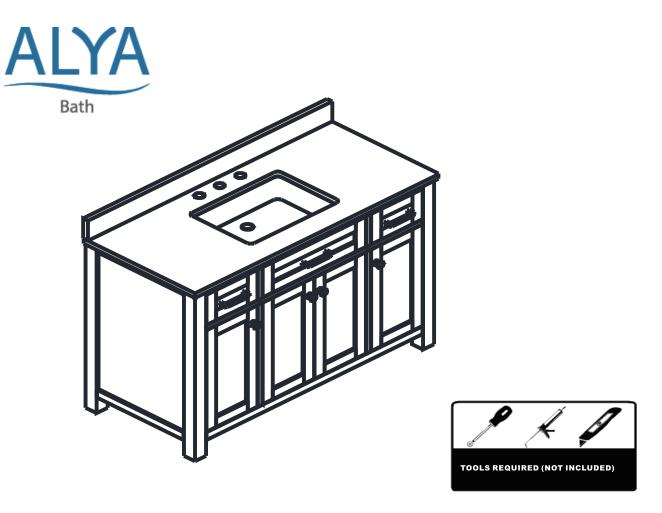




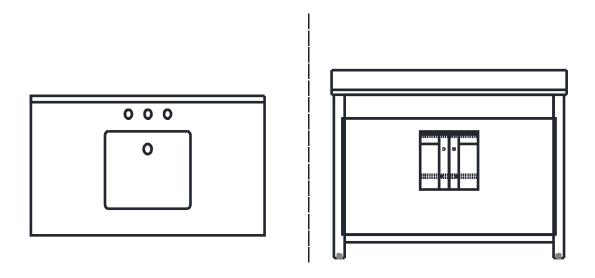




www.alyabath.com



\*THE SKETCH IS FOR INSTALLATION ONLY, IT MAY NOT MATCH TO THE PRODUCTS INSIDE THE CARTON.



## **Installation Manual**

- .carefully read the instructions before starting the installation.
- .This vanity should be installed by an experienced plumber.
- .Drain pipe and drain trap are not supplied. Connect to an existing drain pipe.



\*THE SKETCH IS FOR INSTALLATION ONLY, IT MAY NOT MATCH TO THE PRODUCTS INSIDE THE CARTON.

