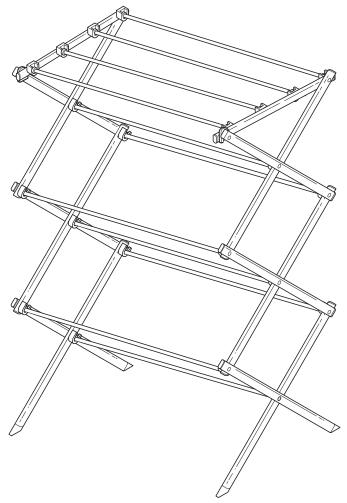
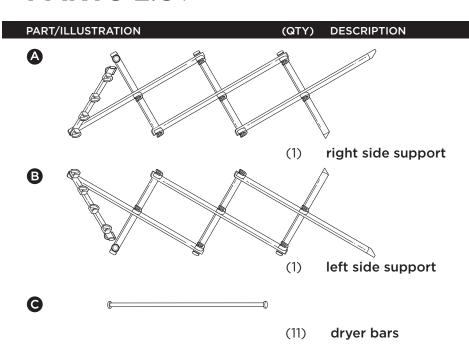


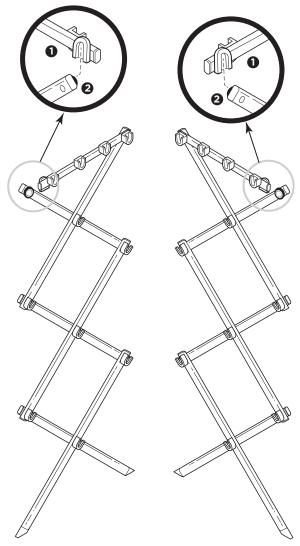
folding drying rack



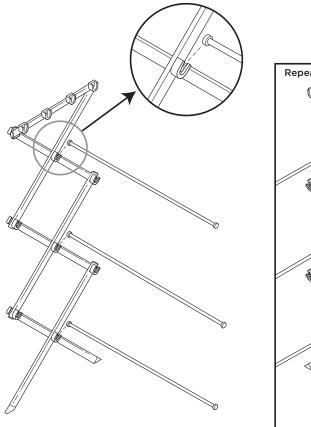
29 in L x 14.2 in W x 42.1 in H (73.7 cm L x 36.1 cm W x 106.9 cm H)

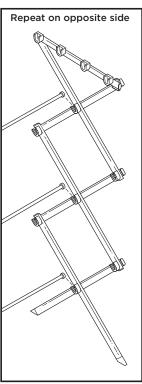
PARTS LIST



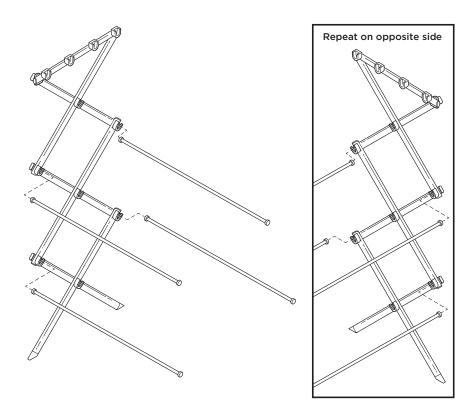


- 1. Begin by expanding each of the side supports and locking them into the open position.
- 2. Insert the knob located at the top of the side supports (2) into the U shaped channel (1) at the end of the side support cross bar.
- 3. Be certain that the knob is pushed firmly into place.

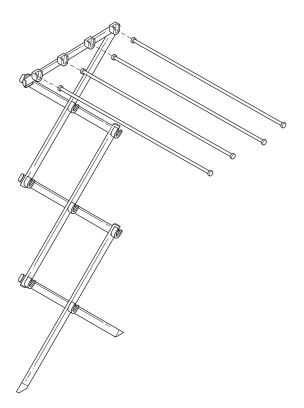


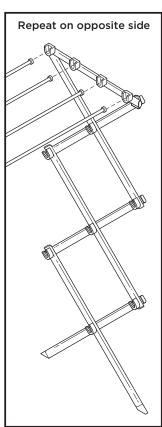


- 1. Insert one end of one dryer bar into each of the center U shaped channels on the left side support.
- 2. Align and insert the opposite end of each dryer bar from step one into the corresponding center U shaped channels on the right side support.



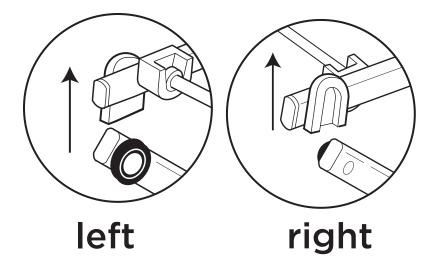
- 1. Insert one end of one dryer bar into each of the lower U shaped channels on the left side support.
- Align and insert the opposite end of each dryer bar from step one into the corresponding lower U shaped channels on the right side support.





- 1. Insert one end of one dryer bar into each of the top U shaped channels on the left side support.
- 2. Align and insert the opposite end of each dryer bar from step one into the corresponding lower U shaped channels on the right side support.

FOLDING AND STORING



- 1. You can quickly and easily fold your drying rack and store it away when it is not in use.
- 2. Simply unclip the top of each side on the side supports.
- 3. Once unclipped the rack will fold down flat.



LIMITED LIFETIME WARRANTY

Honey-Can-Do International, LLC (HCD) warrants its products will be free from defects in materials and workmanship when used for normal personal or household use, except as provided below. HCD, at its option, may offer a comparable product or offer a replacement part or request that the item be returned to the place of purchase. This warranty DOES NOT apply to damage caused by negligence, misuse, excessive use, improper cleaning, improper assembly, or any circumstances not directly attributable to manufacturing defects. Proof of purchase is required in the form of a receipt (copy or original) to validate warranty. HCD provides this limited lifetime warranty in lieu of all other warranties either express or implied. In no event shall HCD, its affiliates, or subsidiaries be responsible for consequential or incidental damages arising out of a claim of defective product. Some states or provinces do not allow some exclusions or limitations, so the above statement may not apply to you. This warranty gives you specific legal rights, and you may also have other rights, which vary by state or province.

WARNING: Keep bags and plastic sheeting away from babies and children. Do not use in cribs, beds, carriages, or playpens. The plastic may cling to nose and mouth and prevent breathing.

