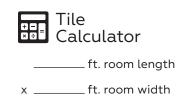


# INSTALLATION IDEAS 18 in. x 18 in.

Square tile is a simple way to give your floors or walls a clean, contemporary look. With fewer materials and grout lines, it's easy to plan and install. Design it your way or try one of our proven patterns.



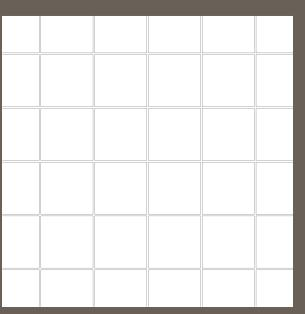
\_\_\_\_\_ total room area

x 1.15\*




\*Accounts for overages and waste when installing tile





## Grid


Pieces	Size	Percent (%)
49	18 in. x 18 in.	100



## Brickwork 1/2 Offset


Pieces	Size	Percent (%)
49	18 in. x 18 in.	100

Pieces and percent coverage are for every 100 sq. ft.



### Diamond

Pieces	Size	Percent (%)
49	18 in. x 18 in.	100



#### Hexagon

Pieces	Size	Percent (%)
49	18 in. x 18 in.	100