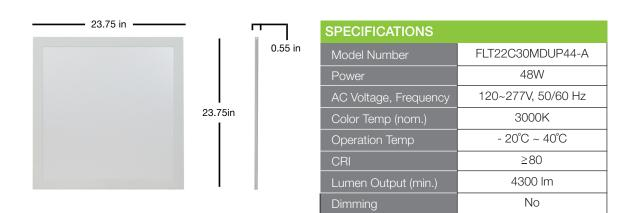
PRODUCT SPECIFICATIONS

2x2 Luminaire Flatlight[™] Fixture

Replaces existing fluorescent 2x2 Luminaires

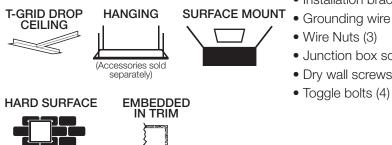


ADVANTAGES

- Internal driver allows for TruFlat® Mounting
- Edge-lit LED provides a thin energy efficient light source with excellent uniformity
- 90° bezel edge
- Lasts 60%* longer than standard troffer lighting
- Bright uniform light
- Low heat dissipation reduce HVAC costs
- Low energy consumption
- Replaces fluorescent fixture and tube
- Environmentally positive RoHS compliant
- Type IC Rated
- 5 year limited warranty

APPLICATIONS

Suitable for dry and damp locations



Contact Information 833-577-PIXI · www.pixilighting.com

PACKAGING	
Weight (±0.5 lb)	10.0 lbs
Mounting plate	2.8 lbs
Size (L x W x H) (±0.1 in)	23.75 x 23.75 x 0.55 in
Box Dimensions	27.5 x 27 x 2.6 in
Gross Weight	15.4 lbs
UPC	8 55158 00322 5





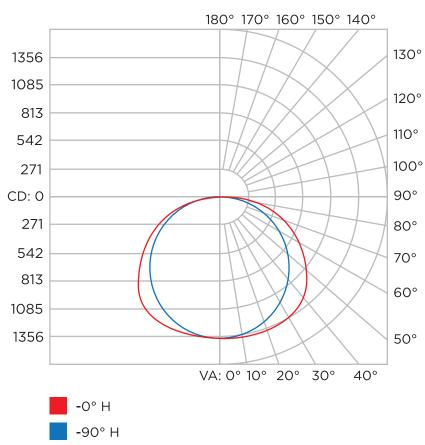
50.000 Hrs

INCLUDED IN BOX

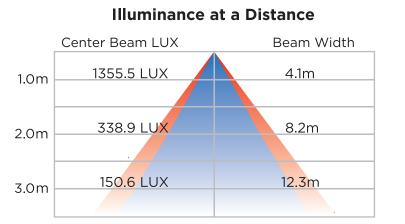
Mounting plate

Lifetime Rating

- Installation guide
- Installation bracket
- Wire Nuts (3)
- Junction box screws (2)
- Dry wall screws (4)
- Toggle bolts (4)



Polar Candela Distribution



Contact Information 833-577-PIXI · www.pixilighting.com