WW22K6800AW

Samsung 24" Front-Load Washer

2.2 cu. ft. Capacity DOE

Features

- Steam Wash
- Super Speed
- VRT™ Vibration Reduction Technology
- Smart Care
- Self Clean
- Diamond Drum Design
- DIT Motor
- 1400 RPM Maximum Spin Speed
- Internal Water Heater
- 12 Preset Wash Cycles
- 8 Options
- Garment+

Convenience

- Child Lock
- Door Lock
- Dispenser Trays:
 Main Wash, Softener, Bleach







Optional Stacking Kit: SK-DH



Steam Wash



Super Speed

Available Color:

White

Signature Features

STEAM WASHING

• Powerful steam helps to remove stains, reducing the need for pre-treatment.

SUPER SPEED

- Over 30% faster wash cycle.1
- Wash a full load in only 40 minutes.
- Laundry gets done quicker without loss of performance.

¹ Normal one-hour wash can now be completed in as little as up to 58 minutes on the WW22K6800.

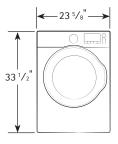
VRT™ - VIBRATION REDUCTION TECHNOLOGY

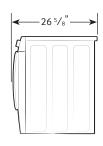
- Virtually silent washing.
- So quiet, you'll hardly know your washer is on.

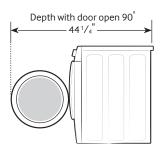
WW22K6800AW

Samsung 24" Front-Load Washer

Dimensions





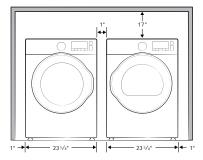


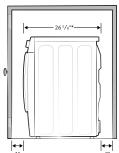
Installation Specifications

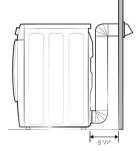
If the washer and dryer are installed together or the dryer alone, the closet front must have two unobstructed air openings for a combined minimum total area of 72 in.² (see stacked build below). Your washer alone does not require a specific air opening.

1. Alcove or closet installation

MINIMUM CLEARANCES FOR CLOSET AND ALCOVE

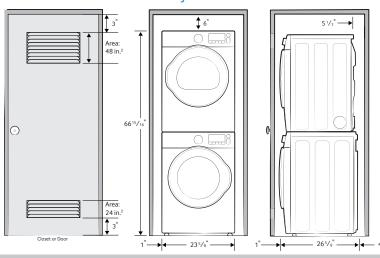






When installing with matching dryer, if the exhaust duct is installed at the rear of the dryer, the rear must have at least $5\,^1\!/_2$ inch clearance.

2. With stacked washer and dryer



2.2 cu. ft. Capacity DOE

12 Preset Wash Cycles:

Normal, Heavy Duty, Permanent Press, Sanitize, Allergen, Self Clean, Deep Steam, Active Wear, Delicates, Wool, Quick Wash, Rinse and Spin

8 Options:

SuperSpeed, Delay End, My Cycle, Extra Rinse, Spin Only, Sound, Child Lock, Smart Care

5 Temperature Settings:

Extra Hot, Hot, Warm, Cold, Tap Cold

5 Spin Settings:

Extra High, High, Medium, Low, No Spin

5 Soil Settings:

Heavy, Heavy Medium, Normal, Low Medium, Light

Dispenser Trays:

Main Wash, Softener, Bleach

Warranty

One (1) Year Parts and Labor One (1) Year Control Board Three (3) Years Stainless Steel Drum Ten (10) Years DIT Motor

Product Dimensions & Weight (WxHxD)

Dimensions: $23^{5}/_{8}$ " x $33^{1}/_{2}$ " x $26^{5}/_{8}$ "

Weight: 157 lbs

Shipping Dimensions & Weight (WxHxD)

Dimensions: $26^{1}/_{4}$ " x $35^{1}/_{16}$ " x $27^{7}/_{16}$ "

Weight: 161 lbs

Color Model # UPC Code
White WW22K6800AW 887276126876

Matching Dryer (Electric)

White DV22K6800EW 887276124537

Optional Stacking Kit

Sold separately SK-DH 887276151052