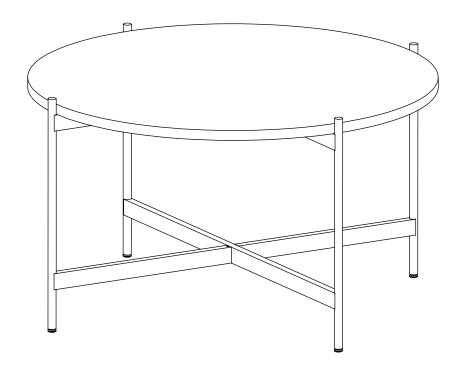
NATHAN JAMES



Product name Contact

Piper Round Coffee Table

Toll-free at 1-866-619-1004 Help@nathanjames.com Nathanjames.com/help

Ok, let's get rolling

This should be easy, just follow our simple instructions and you will be back to Netflix in no time.

Estimated time for assembly



20:00

What you need

- Some of your favourite bubbly or your preferred relaxant
- Use the packaging carton as a working surface to prevent product damage during assembly

Weight Limitation



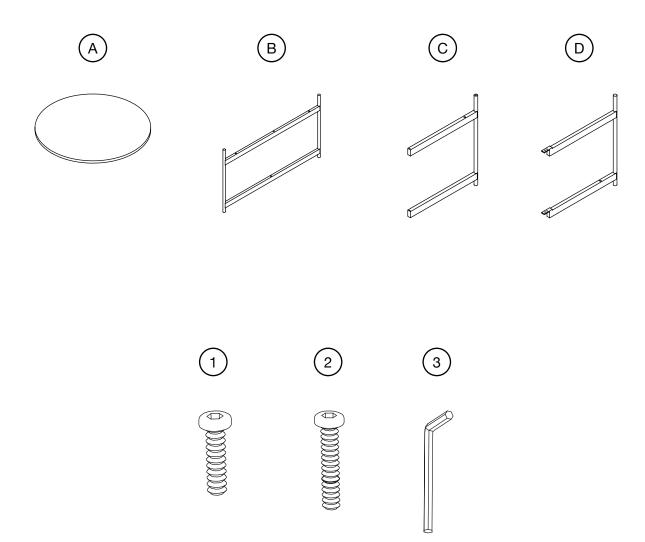
99 lbs

What's included

Code	Description	Qty
А	Top panel	1
В	Mid frame	1
С	Left frame	1
D	Right frame	1
1	M6*12 MM screw	4
2	M6*40 MM screw	4
3	Allen key	1

Toll-free at 1-866-619-1004 Help@nathanjames.com Nathanjames.com/help

The goods

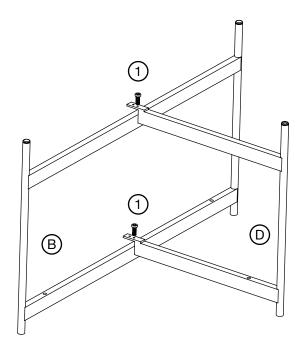


IMPORTANT:

- 1. Do not tighten bolts / screws completely until all bolts / screws are lined up and inserted into holes.
- 2. Do not over tighten screws and bolts to avoid stripping.
- 3. Please use hand tools to assemble this product. Do not use power tools.

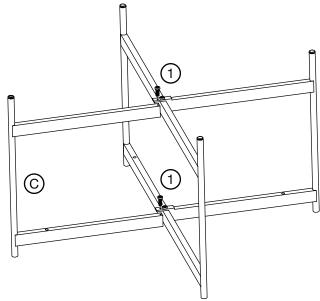
Step 1

Let's fire this thing up! Attach the mid frame to the right frame.



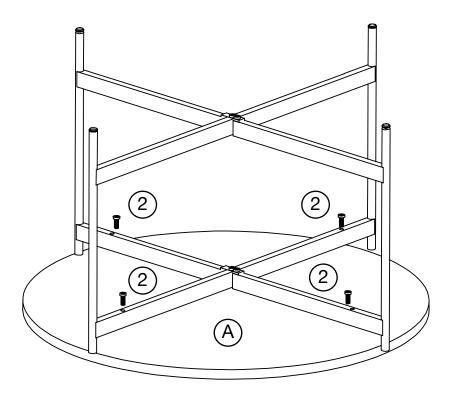
Step 2

We totally understand if you're having a moment of Deja Vu right now. Attach the left frame.



Step 3

Last but not least, screw the legs onto the table top!





No heartburn, when we handle the return

Give us a call **1-866-619-1004** or shoot us a message at **help@nathanjames.com** we will issue you a free replacement with **zero hassle**.

Their way	
Re-package item	
Schedule pick up	
Track package	
Replacement	
You	

We really don't want you to go through the hassle of re-packaging your item and sending it back, because let's be honest...nobody has time for that.

Safety first, fun later

We want your coffee table to last as long as possible, so we recommend that you tighten the table legs 2 weeks after assembly and for added safety check the tightness of all legs every 2 months.

For proper care and treatment of metal please check our website at NathanJames.com/products.

Safety use of this product starts with you.

Use this coffee table responsibly with the primary concern for your safety. Follow assembly instructions carefully and inspect product upon receipt and each use. Nathan James and its parent companies cannot be held legally responsible for any injuries or death resulted from failure to follow instructions or improper use of this product.

Proper Use

DO NOT	use for commercial purposes
DO NOT	place on uneven floor or surface
DO NOT	use as a step-stool or stand on table top
DO NOT	put hot serving liquid directly on the table top
DO NOT	leave spilled liquid on the table top
DO NOT	use if table is damaged or broken
DO NOT	make temporary repairs
DO NOT	use outdoors

We are only in business if you're happy

For starters, thanks for being you.

Toll-free at 1-866-619-1004

NathanJames.com/help

We do our best to ensure your furniture arrives without any problems, but occasionally mistakes happen - as humans we are imperfect beings. In the event that a part is damaged or missing, we will be more than happy to provide you with replacement part(s) for free.

Warranty

This product comes with a lifetime warranty from the date of purchase. Please use your phone to scan the QR code to register your product or visit https://goo.gl/i9dk3q



Did we do alright? Please spread the love!

If you are happy with your product, tell your friends and family about us or even better leave us a review online. Spreading the word gives us the opportunity to make more people happy and keep our prices low for your next purchase.

- Founder, Nathan James