# Samsung FlexDry™ Dryer

7.5 cu. ft. Capacity DOE



### Signature Features

### FlexDry™

• Two dryers in one lets you dry delicates and everyday garments at the same time.

#### **Delicate Dryer**

• Flat dry delicates, sweaters, and accessories to prevent items from shrinking and fabric damage.

### Multi-Steam Technology

• Steam away wrinkles, odors, bacteria, and static.

#### **Available Colors**



Black Stainless Steel (shown)



White



FlexDry™ with Delicate Dryer



Multi-Steam Technology

# **Tumble Dryer Features**

- Steam
- Vent Sensor
- Wi-Fi Connectivity
- Eco Dry
- Sensor Dry
- Smart Care
- Touch Controls
- Stainless Steel Drum
- 12 Preset Dry Cycles

- 11 Options
- 5 Temperature Settings
- Interior Drum Light
- Ice Blue LED Display

#### Convenience

- Child Lock
- Filter Check Indicator
- Door Lock

# **Delicate Dryer Features**

- Wi-Fi Connectivity
- Smart Care
- Drying Rack
- 4 Preset Dry Cycles
- 7 Options

### Convenience

• Child Lock

# **DVE60M9900V**

# **SAMSUNG**

# Samsung FlexDry™ Dryer

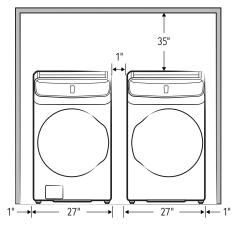
## 7.5 cu. ft. Capacity DOE

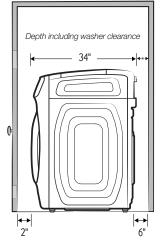
# **Installation Specifications**

If the washer and dryer are installed together or the dryer alone, the closet front must have two unobstructed air openings for a combined minimum total area of 72-inch.<sup>2</sup> Your washer alone does not require a specific air opening.

#### Alcove or closet installation

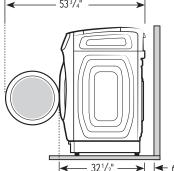
Minimum Clearance for Closet and Alcove Installations:

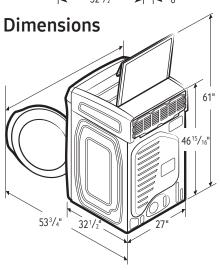


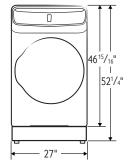


\*Required spacing (External exhaust elbow may require additional space.)

### Installation with pedestal







#### 4-Way Venting

#### **Tumble Dryer**

#### 12 Preset Dry Cycles:

Refresh, Wrinkle Away, Steam Sanitize, Normal, Heavy Duty, Towels, Permanent Press, Active Wear, Bedding, Delicates, Time Dry, Air Fluff

#### 11 Options:

Eco Dry, Adjust Time (up), Adjust Time (down), Anti Static, Mixed Load Bell, Smart Control, Smart Care, Drum Light, Child Lock, Sound, Wrinkle Prevent

#### 5 Temperature Settings:

High, Medium, Medium Low, Low, Extra Low

#### 5 Dry Levels:

Very Dry, More Dry, Normal Dry, Less Dry, Damp Dry

#### **Delicate Dryer**

#### 4 Preset Dry Cycles:

Wool, Shirt/Blouse, Undergarment, Accessory

#### 7 Options:

Time+, Super Speed, Air Dry, Smart Control, Smart Care, Child Lock, Sound

#### Warranty

One (1) All Year Parts and Labor

#### Product Dimensions & Weight (WxHxD)

Dimensions: 27" x  $46^{15}/_{16}$ " x  $32^{1}/_{2}$ "

Weight: 165 lbs

#### Shipping Dimensions & Weight (WxHxD)

Dimensions:  $29^{9}/_{16}$ " x  $50^{1}/_{4}$ " x  $34^{11}/_{16}$ "

Weight: 173.8 lbs

| <b>Electric</b><br>Black Stainless Steel<br>White | Model #<br>DVE60M9900V<br>DVE60M9900W | <b>UPC Code</b><br>887276197562<br>887276197586 |
|---|---------------------------------------|---|
| <b>Gas</b><br>Black Stainless Steel<br>White      | DVG60M9900V<br>DVG60M9900W            | 887276197616<br>887276197623                    |
| Matching Washer<br>Black Stainless Steel<br>White | WV60M9900AV<br>WV60M9900AW            | 887276196947<br>887276196954                    |