## **Specifications**



## **FEATURES**

- · Requires 2- or 4-Hole Sink with 8" On-Center
- · Max Flow Rate: 1.8 gpm (6.8 L/min) at 60 psi
- · Spout Reach: 8 5/8"
- · Spout Height: 14 1/4"
- · Ceramic Valve for Lifetime Drip-Free Operation
- · With Zinc Lever Handle
- · With TurboSpray
- · FastMount Installation

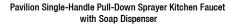
## **CODE COMPLIANCE**

- · IAPMO Certified: ASME A112.18.1/CSA B125.1
- · NSF 61 Section 9
- · NSF 372
- $\cdot \ \text{Calgreen Certified}$
- · Meets AB 1953 Lead Standard
- · ADA Compliant

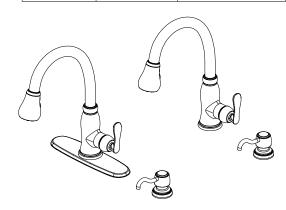


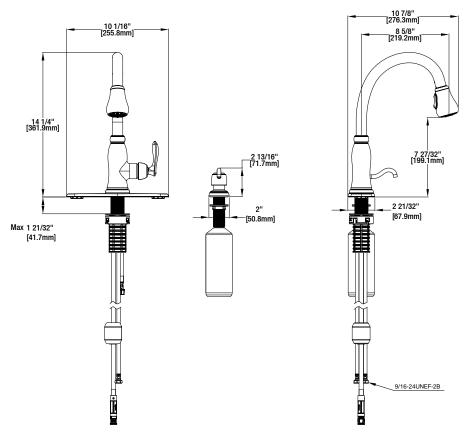
## WARRANTY

· Limited Lifetime Warranty



MODEL	SKU #	FINISH
67780-0001	1000045277	Chrome
67780-0008D2	1000045279	Stainless Steel
HD67780-0027D	302871346	Bronze





**INSTALLATION DIMENSIONS** 

Glacier Bay reserves the right to make changes in specifications and materials and to change and discontinue models, both without notice or obligation. Dimensions are for reference only.

10/17/2017 Rev. C