

INSTALLATION IDEAS 20 in. x 20 in.

Square tile is a simple way to give your floors or walls a clean, contemporary look. With fewer materials and grout lines, it's easy to plan and install. Design it your way or try one of our proven patterns.

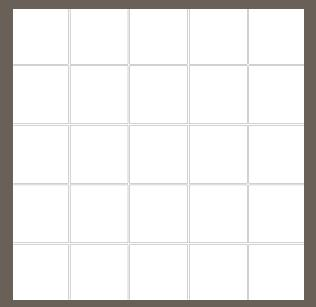
ft. room length x _____ ft. room width total room area x 1.15*

_____sq. ft. of tile

*Accounts for overages and waste when installing tile

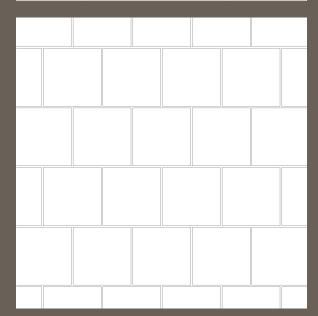






Grid


Pieces	Size	Percent (%)
36	20 in. x 20 in.	100



Brickwork 1/2 Offset


Pieces	Size	Percent (%)
36	20 in. x 20 in.	100

Pieces and percent coverage are for every 100 sq. ft.



Diamond

Pieces	Size	Percent (%)
36	20 in. x 20 in.	100



Hexagon

Pieces	Size	Percent (%)
36	20 in. x 20 in.	100