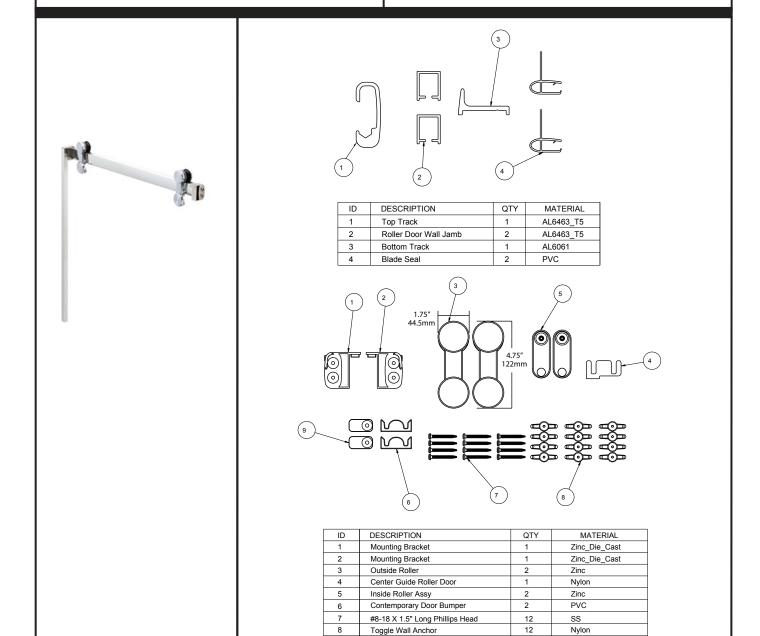
TECHNICAL DATA

Shower Door

SLIDING CONTEMPORARY STYLE SHOWER TRACK 48"- 60"



MATERIALS: Anodized Aluminum Excursions (Track) and Zinc Die Cast (Mounting Brackets). Bronze Finish is Powder Coated.

Bumper

INSTALLATION: Detailed Instructions and Hardware Included for Easy Installation.

UNIQUE FEATURE: Constructed of Corrosion Resistant Anodized Alumninum.

48" - 60" Track Assembly Kit

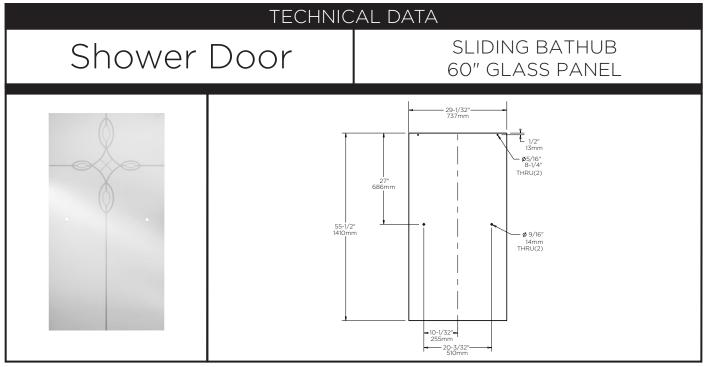
Fits 48" Shower Doors with an Opening min/max of 43 3/8" - 47 3/8" (110cm-120cm), with a Height of 71" (180cm). Fits 60" Shower Doors with an Opening min/max of 50 1/8" - 58 1/2" (127cm-149cm), with a Height of 71" (180cm).

2

PVC

WARRANTY: 5 Year Limited Warranty.





MATERIALS: 1/4" (6mm) Tempered Glass Panel.

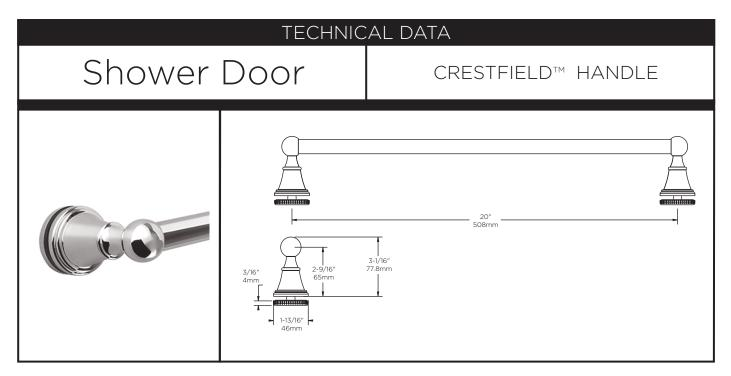
INSTALLATION: Detailed Instructions and Hardware Included for Easy Installation.

UNIQUE FEATURE: Spot Guard Easy Clean Coating.

Traditional: Fits Doors with an Opening min/max of 50 1/8" - 59 3/8" (127cm-151cm), with a Height of 58 1/8" (148cm) **Contemporary:** Fits Doors with an Opening min/max of 50 1/8" - 58 1/2" (127cm-149cm), with a Height of 58 3/4" (149cm)

WARRANTY:





MATERIALS: Zinc Posts for all, Aluminum Bar: Brushed Nickel, Oil Rubbed Bronze, and Polished Brass. Stainless Steel Bar: Polished Chrome.

INSTALLATION: Detailed Instructions and Hardware Included for Easy Installation.

UNIQUE FEATURE: Coordinates with Delta® Faucets and Bath Hardware.

Compatible with All Delta® Sliding Bathtub or Shower Doors.

WARRANTY: 5 Year Limited Warranty.

