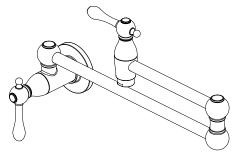




### Constructor 2-Handle Standard Kitchen Faucet

MODEL	SKU#	FINISH
67589-0004	204683820	Brushed Nickel
67589-0027H2	204683825	Bronze



## **FEATURES**

- $\cdot$  Max Flow Rate: 1.8 gpm (6.8 L/min) at 60 psi
- · Spout Reach: 7 3/32"
- · Spout Height: 2 1/4"
- · 1/4 Turn Ceramic Valve for Lifetime Drip-Free Operation
- · Exposed Aerator

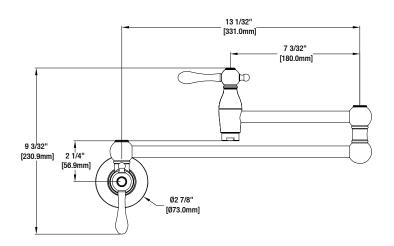
#### **CODE COMPLIANCE**

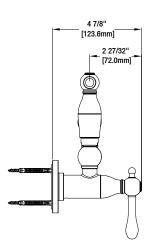
- · IAPMO Certified: ASME A112.18.1/CSA B125.1
- · Compliant to NSF/ANSI 61 Section 9
- · Compliant to NSF/ANSI 372
- · Calgreen Certified
- · Meets AB 1953 Lead Standard
- · ADA Compliant



#### WARRANTY

· Limited Lifetime Warranty





# **INSTALLATION DIMENSIONS**

Glacier Bay reserves the right to make changes in specifications and materials and to change and discontinue models, both without notice or obligation. Dimensions are for reference only.

06/15/2018 Rev. A