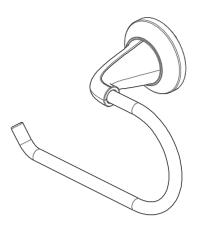


Constructor Family

FEATURES

- · 6.82"L x 4.52"W x 3"H
- · Coordinates with Constructor Series Bath Products
- · Easy Installation
- Includes Mounting Hardware and Plastic Anchors
- · Tools Required for Installation:
- -Drill with 1/4" Drill Bit
- -Philips Screwdriver
- -Small Flat Head Screwdriver

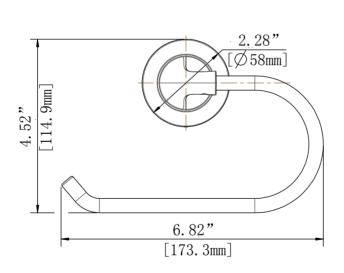


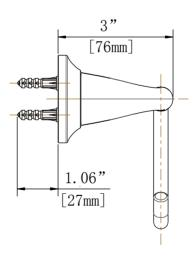
Constructor Series Classic Collection

Tissue Holder

| MODEL | FINISH |
|------------|-----------------|
| 20118-2001 | Chrome Polished |

Available for purchase or special order at Home Depot stores.





INSTALLATION DIMENSIONS

Glacier Bay reserves the right to make changes in specifications and materials and to change and discontinue models, both without notice or obligation. Dimensions are for reference only.