$48 \times 35 \times 72 (1220 \times 890 \times 1830) \bullet Fax on Demand #1031$ 



## **FEATURES**

- Shower stall
- Smooth wall finish
- Molded seats (2)
- Installed acrylic grab bar
- Molded toiletry shelves
- Slip-resistant textured bottom
- Center drain
- Gelcoat surface
- 5-year limited warranty

# **OPTIONS**

- Grab bar reinforcement
- Factory installed assisted care grab bars
- Brass shower drain
- Shower door series LO517, LS531,

# AQUATIC ADVANTAGE

- National distribution
- 5 manufacturing facilities
- Private fleet
- Centralized customer service
- Field support
- 24-hour fax-on-demand

#### COLOR OPTIONS

Stock	Premium
Almond Biscuit	Black Mexican Sand Sand Bar
Linen White	Sterling Silver





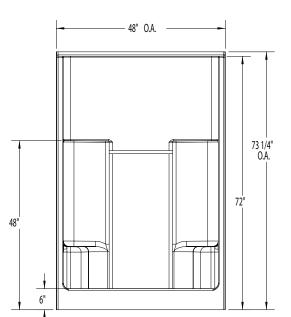


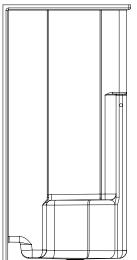
Fax on Demand #1031

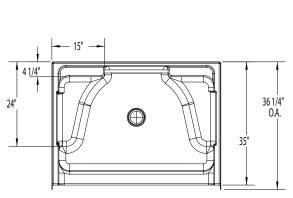
# 1483SG

 $48 \times 35 \times 72$  (1220 × 890 × 1830) inches (mm)









FEATURES Ibs (kg)

Dimensional Tolerance ± 3%". Dimensions needed for site preparation should be measured from the unit. Aquatic assumes no responsibility for preparatory work.

Model #	Material	Wall Finish	Pieces	Drain	Seat	Net Wt.	Pkg. Wt.
Shower #1483SG	Gelcoat	Smooth	1	Center	2 seats	109 (49)	114 (52)

## **DIMENSIONS**

Specifications	inches (mm)
Width: Overall / Net	48 (1220)
Depth: Overall / Net	36 1/4 (920) / 35 (890)
Height: Overall / Net	73 1/4 (1860) / 72 (1830)
Enclosure Opening	43 3/4 (1110)
Skirt Height	6 (150)
Drain Rough-In (from Back Wall)	15 3/4 (400)
Drain Rough-In (from Side Wall)	24 (610)
Drain: Diameter / Clearance	3 1/4 (85) / 3/4 (20)

## FRAMING DIMENSIONS inches (mm)

Туре	<b>D</b> Depth	<b>W</b> Width	<b>H</b> Height	Α	В	С
Alcove	36 <b>¼</b> (920)	48 1/8 (1220)	_	Box Out	24 (610)	15 3/4 (400)

