



Part #: EBR20DM/500/50KLEDG2

Bulb Class: R20



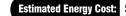
Product Description

LED ER20-1050e, directional flood R20, replaces conventional 45 Watt incandescent bulbs delivering more brightness (lumens) for less energy (Watts). With lower energy consumption levels you will be able to experience considerable energy savings throughout the years. ER20-1050e design reduces internal bulb heat providing greater durability and constant bulb performance. Enjoy features such as: instant on, dimming options, shatter resistance and mercury free.









\$0.84 per year





Specifications

Input Power	Input Voltage	Lumen Output	Beam Angle	Center Beam	ССТ
7 W	120 V	500 lm	130°	153 cd	5000 K

CRI	Luminous Efficacy	Power Factor	Input Current	Base	Lamp Lifespan
80	71 lm/W	0.9	0.08 A	E26	25,000 Hrs.

Product Features

Dimmable



Instant-On/Off

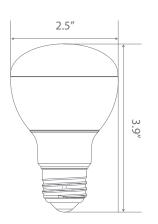


Mercury Free

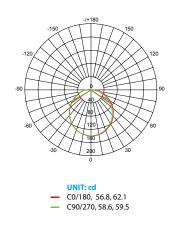


Energy Efficient

Product Dimensions



Product Photometric Data



Euri Lighting I A Division of IRTRONIX Inc.