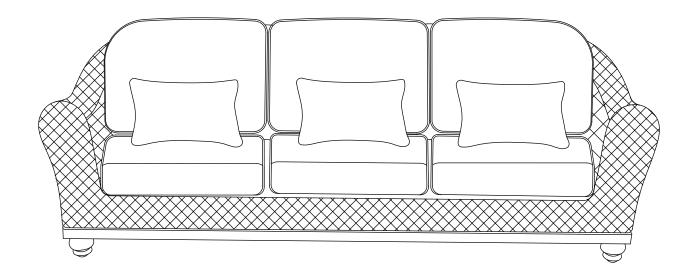


Item # 1002 555 207 1002 555 519 Model # FRA60624ATVWP FRA60624ATSW

## **USE AND CARE GUIDE**

**CAMDEN SOFA** 



Questions, problems, missing parts? Before returning to the store, call Home Decorators Collection Customer Service.

8 a.m. - 7 p.m., EST, Monday - Friday, 9 a.m. - 6 p.m., EST, Saturday

1-800-986-3460

#### HOMEDEPOT.COM/HOMEDECORATORS

#### THANK YOU

### **Table of Contents**

Table of Contents	
Important Safety Instructions	2
Save These Instructions	
Read All Instructions Before Use	2
Warranty	
What is Covered	3
What is Not Covered	3

Pre-Assembly	3
Planning Assembly	3
Hardware Included	3
Package Contents	4
Assembly	5
Care and Cleaning	

## **Important Safety Instructions**

#### **SAVE THESE INSTRUCTIONS**



WARNING: This lounge chair was made for the explicit purpose of providing outdoor functions and is not to be used as a toy. This product is intended for normal outdoor use; however, the manufacturer recommends storing and / or covering this set when any formidable / severe weather is approaching.



WARNING: Do not locate this product near open flames. Do not use this product as a support. Do not shake, lean or climb on the product. Children under the age of 10, near the product, should be supervised by a competent adult at all times. This product is NOT intended for commercial use and will void the warranty.

#### **READ ALL INSTRUCTIONS BEFORE USE**

To reduce the risk of injury to persons:

- Close supervision is necessary when this product is used by or near children, or disabled persons, if applicable.
- Use this furnishing only for its intended use as described in these instructions. Do not use attachments not recommended by the manufacturer.
- Do not move the chairs while the chairs are occupied. Failure to obey this caution could result in injury.
- 4. Do not rock in the chair as you may fall and cause serious injury.
- 5. Please keep children out of the assembly area before assembly.



WARNING: Do not place heavy objects on the chair.



WARNING: Weight limit for chair is 250 lbs. (113.39 kg) for each seat.



**WARNING:** This chair unit is heavy, and may require two adults for safe assembly.



**CAUTION:** Do not locate the product near any heat source.

## **Warranty**

#### **5 YEAR FRAME, FABRIC AND WEAVE LIMITED WARRANTY**

#### WHAT IS COVERED

We warrant the frame, fabric and weave to be free of manufacturing defects to the original purchaser for five years.

#### WHAT IS NOT COVERED

It remains the customer's responsibility for freight and packaging charges to and from our service center. This warranty does not cover commercial use, hardware, acts of nature, fire, freezing and abusive use. In addition, purchased parts are not covered under this warranty. We reserve the right to make substitutions with similar merchandise, if the model in question is no longer in production.

Contact the Customer Service Team at 1-800-986-3460 or visit www.homedepot.com/homedecorators.

## **Pre-Assembly**

#### PLANNING ASSEMBLY

Read all instructions before assembly.

To avoid damaging this product, assemble it on a soft, non-abrasive surface such as carpet or cardboard.



**NOTE:** More than one person may be required to assemble this product.

#### HARDWARE INCLUDED



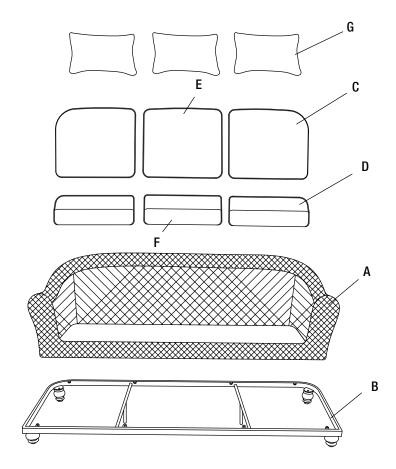
NOTE: Hardware not shown to actual size.



Part	Description	Quantity
AA	M6x25 combination bolt	8+1
BB	Hex wrench	1

# **Pre-Assembly (continued)**

### **PACKAGE CONTENTS**

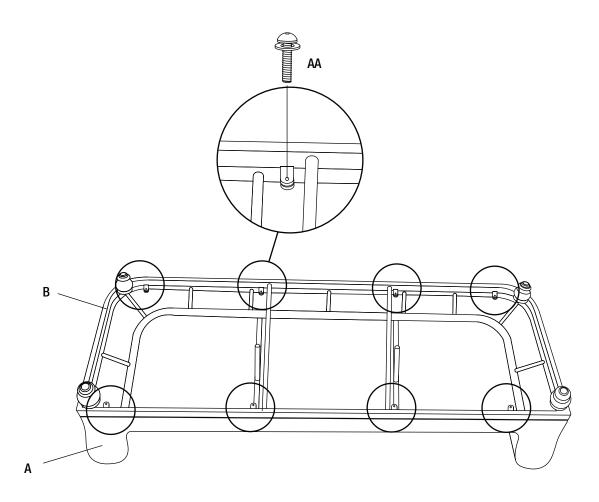


Part	Description	Quantity
Α	Seat	1
В	Base	1
С	Side back cushion	2
D	Side seat cushion	2
E	Middle back cushion	1
F	Middle seat cushion	1
G	Accent pillow	3

## **Assembly**

# 1 CONNECTING THE BASE TO THE SEAT

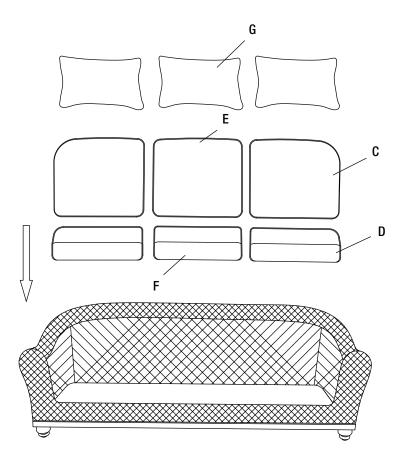
- □ Attach the base (B) to the seat (A) using M6x25 combination bolts (AA).
- Once all of the bolts are in place, fully tighten all the bolts using the hex wrench (BB).



## **Assembly (continued)**

# **2** CHECKING THE CHAIR

- Turn the chair right side up.
- □ Place the side seat, the middle seat, the side back, the middle back cushions and the accent pillows (D & F & C & E & G) to finish the assembly of the sofa.
- Ensure all connections are secure before use.



## **Care and Cleaning**

- □ For best results, clean the sofa with a damp cloth and dry thoroughly. This will help prevent mildew by removing dirt particles that may accumulate.
- Do not clean with abrasive materials, bleach, or solvents.
- □ Store the sofa in a dry, sheltered place when not in use.
- □ Keep the sofa away from fire, extreme heat, freezing conditions, and inclement weather such as rain, hail, sleet, snow, or wind .



Questions, problems, missing parts? Before returning to the store, call Home Decorators Collection Customer Service.

8 a.m. - 7 p.m., EST, Monday - Friday, 9 a.m. - 6 p.m., EST, Saturday

1-800-986-3460

#### HOMEDEPOT.COM/HOMEDECORATORS

Retain this manual for future use.

For certification use only

Factory chair ID # FRA60624AT