

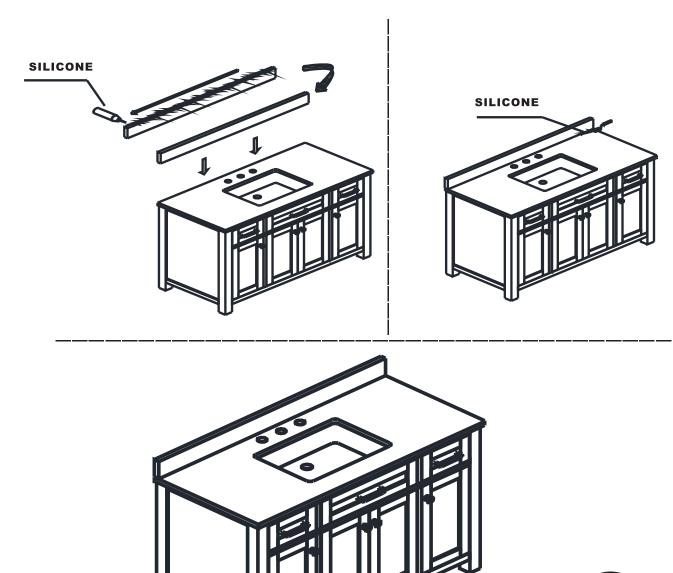


Box Dimensions W: 46" H: 40" D: 25" G.W: 183 LBS

All dimensions and specifications are approximate and subject to change without notice.

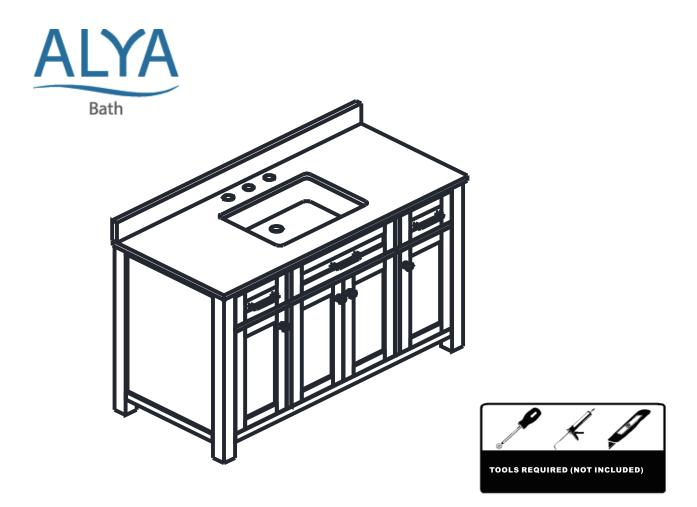


## **BACK SPLASH INSTALLATION**

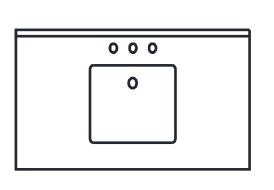


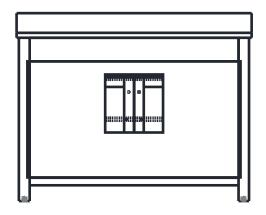


www.alyabath.com



\*THE SKETCH IS FOR INSTALLATION ONLY, IT MAY NOT MATCH TO THE PRODUCTS INSIDE THE CARTON.





## **Installation Manual**

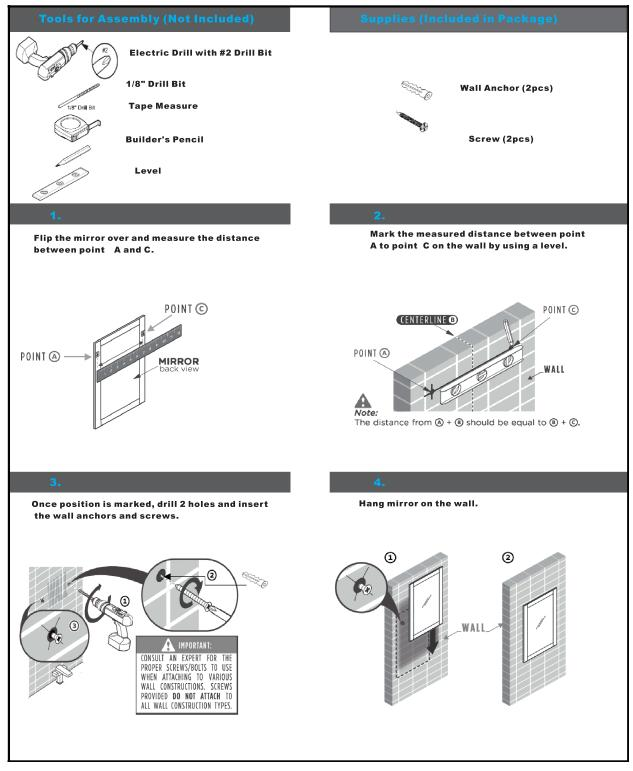
.carefully read the instructions before starting the installation.

.This vanity should be installed by an experienced plumber.

.Drain pipe and drain trap are not supplied. Connect to an existing drain pipe.



\*THE SKETCH IS FOR INSTALLATION ONLY, IT MAY NOT MATCH TO THE PRODUCTS INSIDE THE CARTON.



www.alyabath.com