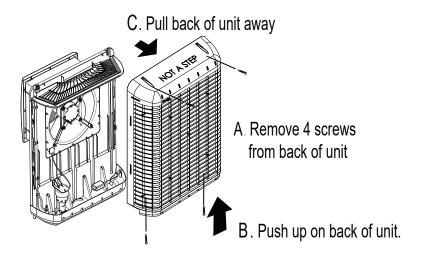


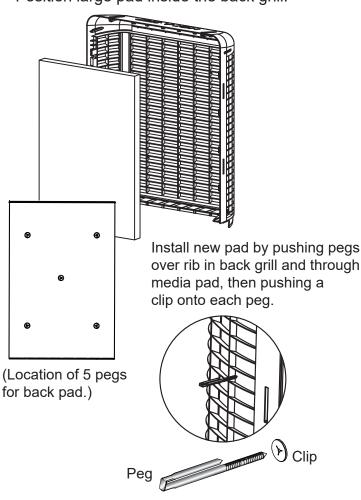
INSTRUCTIONS FOR REPLACEMENT OF COOLER PADS

1. OPEN UNIT UP



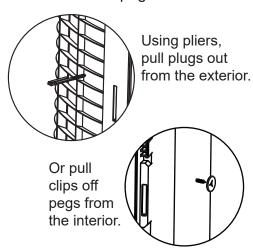
3. INSTALL NEW BACK PAD

Position large pad inside the back grill.



2. REMOVE OLD PADS

Locate media pegs and remove.



NOTE: New plugs and clips are included in replacement kit. Dispose of used pads, plugs and clips.

4. INSTALL NEW SIDE PADS

Position small sections of the pad in the sides of the back grill.

