

Specifications

FINISH

Menlo Single-Handle Pullout Sprayer Kitchen Faucet

FEATURES

- · Requires 1 or 3-Hole Sink with 8" On-Center
- · 3/8" IPS Connections
- · Max Flow Rate: 1.8 gpm (6.8 L/min) at 60 psi
- Max Countertop Thickness: 1 3/4"
- Spout Reach: 8 15/32"
- Spout Height: 12 1/2"
- · Ceramic Valve for Lifetime Drip-Free Operation
- With Zinc Lever Handle

CODE COMPLIANCE

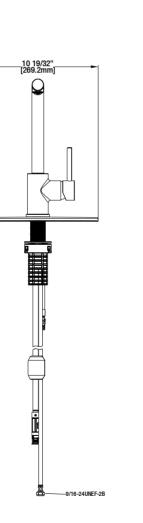
С

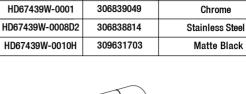
- · IAPMO Certified: ASME A112.18.1/CSA B125.1
- Compliant to NSF/ANSI 61 Section 9
- Compliant to NSF/ANSI 372
- · Calgreen Certified
- · Meets AB 1953 Lead Standard
- ADA Compliant



WARRANTY

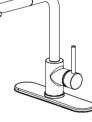
· Limited Lifetime Warranty

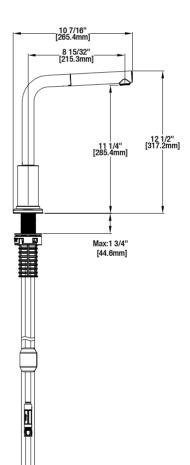




SKU #

MODEL





INSTALLATION DIMENSIONS

鳳凰

Glacier Bay reserves the right to make changes in specifications and materials and to change and discontinue models, both without notice or obligation. Dimensions are for reference only.