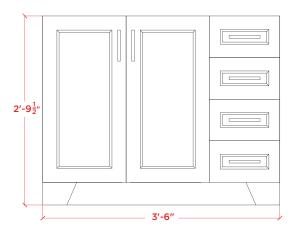
TAYLOR VANITY



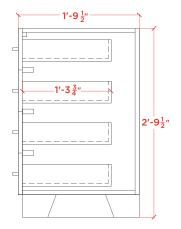
Q043S-L-BC



BASE CABINET FRONT VIEW



BASE CABINET SIDE VIEW



BASE CABINET DIMENSIONS

42" W x 21.5" D x 33.5" H

FEATURES

- Solid wood construction
- Soft closing doors & drawers
- · Satin finish hardware

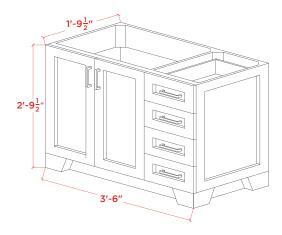
INCLUDED

- Base Cabinet
- Hardware

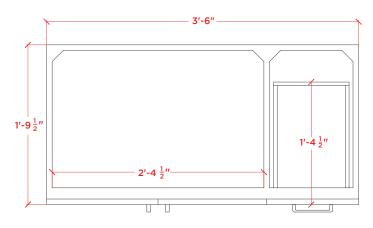
AVAILABLE COLORS



BASE CABINET THREE DIMENSIONAL VIEW



BASE CABINET PLAN VIEW



TAYLOR VANITY



WQ-043SL-REC-CT



COUNTERTOP DIMENSIONS

43" W x 22" D x 1.5" H

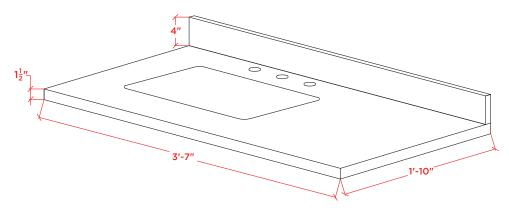
FEATURES

- Solid white quartz countertop
- Matching backsplash
- Pre-drilled for 8" spread faucet

INCLUDED

- Countertop
- Backsplash
- Sink

THREE DIMENSIONAL COUNTERTOP VIEW



COUNTERTOP PLAN VIEW

