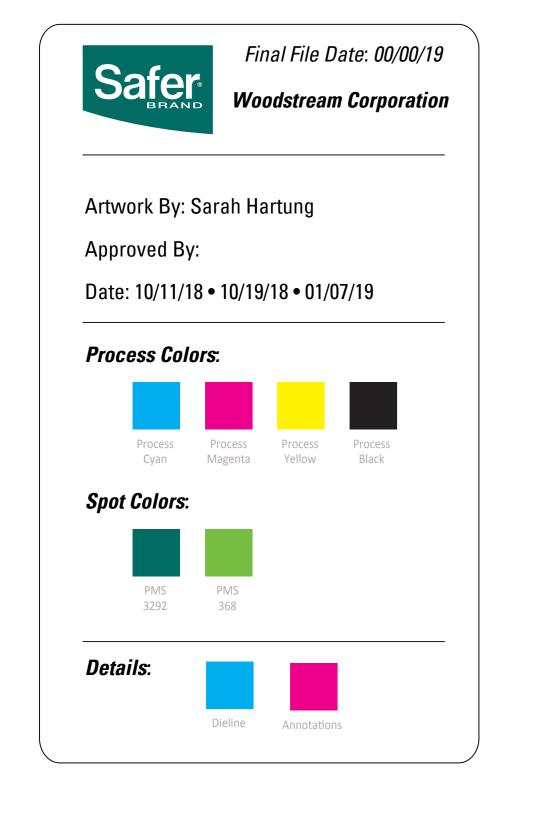
PRESS DIRECTION

18.250"



2

ы С С С С

J

フ

ω

0

0

GUSSE

J

.5"

.750 TRI

2



Revitalize YOUR LAWN TO A THICK VIGOROUS TURF

Promotes a Robust Root System

Helps Repair Thin Lawns, Strengthen Sod or New Seeding, and Alleviate Stress Conditions

Non Burning - Long Lasting

After Application, Children and Pets May Return to the Lawn Area

Thick, Lush, Green Grass

TM

Promotes Soil Vitality and Strong Root Development



25 lb NET WT. (11.35kg)

Image demostrates lawn potential with continued use of product. Individual results may vary.

Without

THESHUP.

RM09334

Model #9334

With

A2U ni 9bsM F1432 Restore® per 1,000 sq ft per year. northern Florida on centipede grass, only apply up to 5.54 lbs of Lawn ⁺⁺ Do not apply Lawn Restore® in Northern Florida during winter months. In seal tightly. This product is moisture absorbent and needs to stay dry.

ZNAJTTA9 NOITAJIJ99A

 \longrightarrow

MT

 $\overrightarrow{}$

61

8

attracted to the product's ingredients. Store unused fertilizer in the bag and Storage: Store in a cool, dry place out of reach of animals. Animals may be

management practices. Check with your county or city government to

sidewalk, or street, back onto your lawn. Check with your local Cooperative

drainage ditches. Do not apply if heavy rain is expected. Apply this product

Apply only to actively growing turt. Do not apply near water, storm drains or

Extension Agency to obtain specific information on local turf best

only to your lawn, and sweep any product that lands in the driveway,

*Additional winter application of up to 8 lbs per 1,000 sq ft may be

(including rainfall). A typical sprinkler takes 3-4 hours to provide 1" of

Apply in spring, summer, and fall* at a rate of 4-8 lbs of fertilizer per

Scotts AccuGreen, Scotts EverGreen and Scotts Turf Builder Classic Drop

determine if there are local regulations for fertilizer use

desirable in climates with a longer growing cycle¹¹.

weekly to provide 1" of moisture

next 3-4 days. For continued moist, but not saturated for the

to activate product. Keep lawn

Water immediately after application

Ib rate, you deliver 0.72 Ib of N per

0.36 lb of N per 1,000 sq ft; at 8

spreader (at 4 lb rate, you deliver 1,000 sq ft with a rotary or drop

maintenance, water once or twice

:30AAGE:

DISCLAIMER:

.¹¹(f) ps 000, I

SNWAJ JAMAON

Turf Precision Green

G.01

Spreaders.

. vewdheg

. [®]ds-FingA

... [®]yewgA

Drop Spreaders:

Scotts Easy Green .

moisture.

8f0f# v9A Imtd.zlst9M\gro.ootqss.www\\:qttd product is available on the internet at:

sidt ni elesan to elevel bas eratents and levels of metals in this

Look for other Safer® Brand products for your home, lawn, and garden at www.SaferBrand.com

2.00%

%00.6

(Jammer)

69 N. Locust St Lititz, PA 17543 • (800) 800-1819 Manufactured for: Woodstream Corporation

8.53% Water Insoluble Nitrogen

ngovi NisseinommA %50.0

0.44% Other Water Soluble Nitrogen

into the soil and breaks up compacted soil.

keep grass longer than in the spring and fall.

provide one inch of moisture.

enhance the quality of your lawn:

Package sold by weight, not volume.

Molasses, Sulfate of Potash

Soluble Potash (K₂0).

.. (N) negortiN listoT

<u>SisylenA bestnereuD</u>

NEM 20D OK 2EED:

SIZYJANA DJJTNAAAUD

sod/seedlings are established.

MOODSTREAMTM

Derived from: Feather Meal, Soybean Meal, Blood Meal, Alfalfa,

Water to keep surface moist, but not saturated, until prior

into topsoil before laying sod. For new seed, work into topsoil prior to seeding.

Simply apply at a rate of 5-8 lbs of fertilizer per 1,000 sq ft. For new sod, work

Unlike some fertilizers, Lawn Restore® won't burn tender, developing roots.

4. Aerating – Core aerating in spring or fall. Core aerating allows air

3. Mowing - Adopt the 1/3 rule: do not remove more than 1/3 of the

a week (including rainfall). A typical sprinkler takes 3-4 hours to

1. Fertilization – For best results, we recommend to apply fertilizer at

least four times per season (spring, summer, fall, and early winter)¹¹.

2. Watering – Lawns should receive approximately one inch of water

blade of grass in any one mowing. During times of stress

Broadcast Spreaders (Rotary): DIRECTIONS (5,000 SQ FT COVERAGE):

Check your thatch by extracting a 2" to 4" deep soil core sample with a coring

excess of 1/2", or for a problem lawn, we recommend the following four steps to

above the soil surface. The optimum thatch level of a lawn is 1/4" to 1/5". If in

tool or knife and measure the brown layer of roots and organic material just

Easy-to-Use Directions: 7. Fill Spreader • 2. Choose Settings • 3. Apply and Water

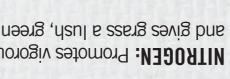
A higher number does not mean a better product. What is important is the type of nutrients provided and the ways in which they release. Lawn Restore® provides WHAT THE NUMBERS MEAN: The three numbers on fertilizer bags show the percentage by weight of nitrogen, phosphate, and potash contained within the product.

Lawn Restore® works with nature to produce a dramatically better lawn. This fertilizer feeds your soil with natural nutrients. The result is a lush, thick, green lawn

EXMUSION STATES OF A STATES OF PROBLEM LAWUS:

J0.5


that will rival any in the area.



JTAH920H9

NO ODOR: Lawn Restore® combines high-quality protein ingredients to create a robust formula that contains no manures and bears no manure odor.

BAOLSEA NMT



drought stresses and promotes robust root growth. potest; Helps plants withstand heat, cold, and

Covers Up To

20°. FT.

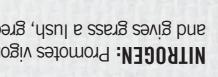
6-0-5

NON-BURNING: Because of its non-burning formulation, Lawn Restore® can be applied at any time during the growing season¹¹.

GRANULATION: Lawn Restore®'s granules contain equal proportions of nutrients to ensure uniform feeding of your grass.

FOR A LUSH, THICK, GREEN LAWN THE SAFER® BRAND WAY.

and gives grass a lush, green color.



NITROGEN: Promotes vigorous growth

the appropriate ratio of nutrients for a lush, thick, green lawn.

JIAH920H9 ON

аидяа

Saler