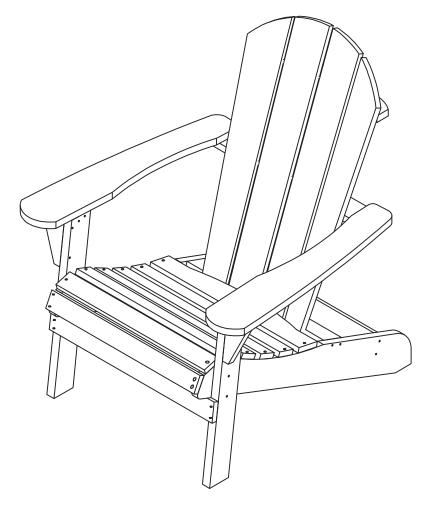
CARE INSTRUCTIONS

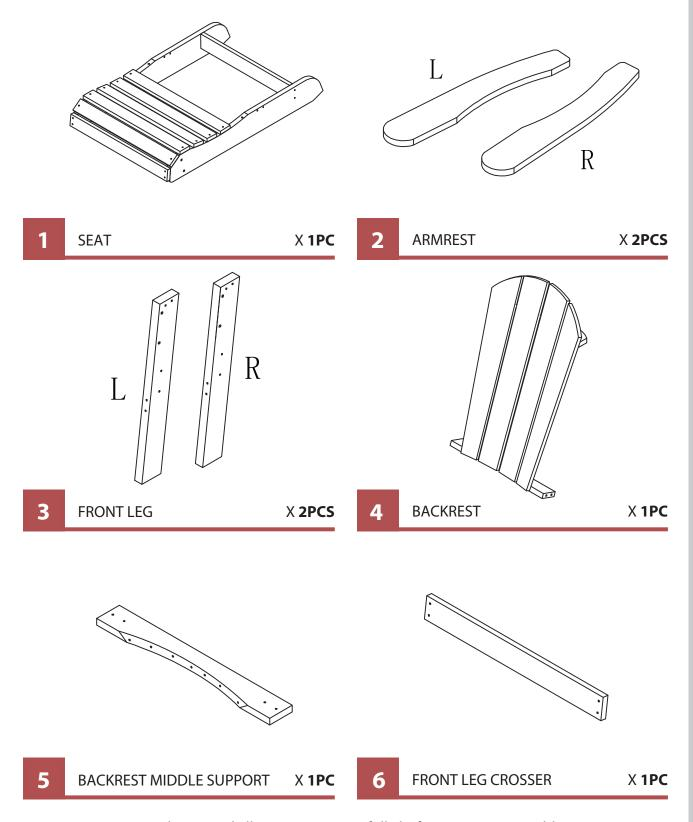
Thank you for choosing northbeam™ FAUX WOOD RELAXED ADIRONDACK CHAIR. With a little care and maintainance, the northbeam™ FAUX WOOD RELAXED ADIRONDACK CHAIR will provide you with comfort and enjoyment for many years to come!

- To clean panels, use clean water on a damp cloth.
- When assembling northbeam[™] FAUX WOOD RELAXED ADIRONDACK CHAIR, please handle all the panels and/or hardware with care to avoid any possibilities of damages and/or injuries.
- Cover during harsh weather to keep it from weathering.



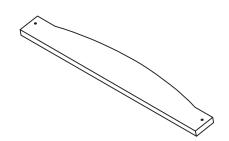
NOTE: Please read all instructions carefully before starting assembly. Also, we recommend that the unit is fully assembled on a level surface. Two people are recommended to assemble this product. DO NOT over torque screws and bolts.

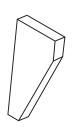
north beam ADC0461120110/ ADC0481120810 - FAUX WOOD RELAXED ADIRONDACK CHAIR



NOTE: Please read all instructions carefully before starting assembly. Also, we recommend that the unit is fully assembled on a level surface. Two people are recommended to assemble this product. DO NOT over torque screws and bolts.

northbeam ADC0461120110/ ADC0481120810 - FAUX WOOD RELAXED ADIRONDACK CHAIR



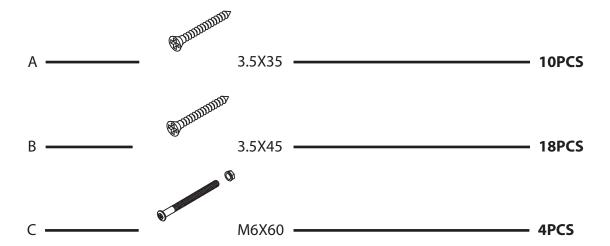


REAR SEAT SLAT

X 1PC

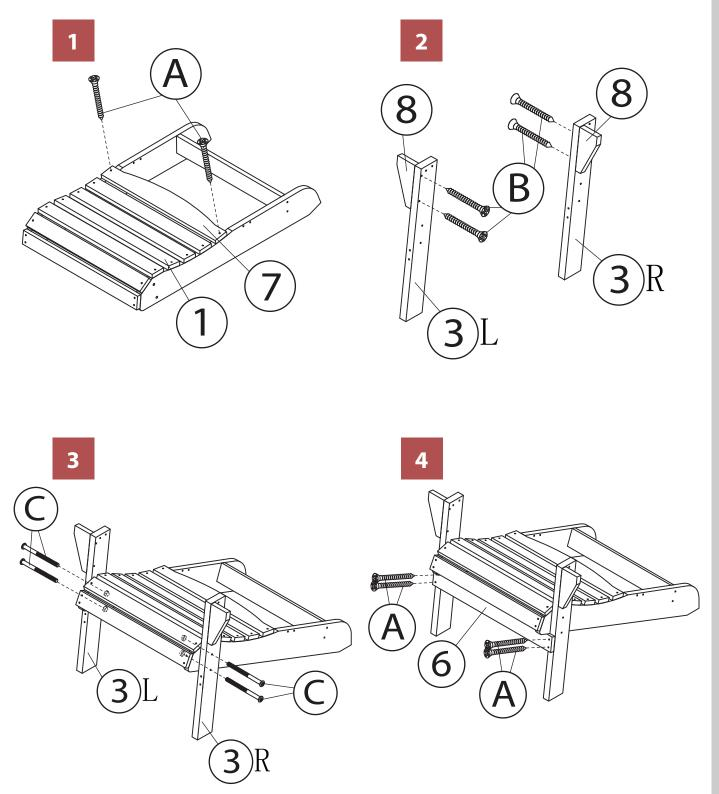
ARMRST SUPPORT

X 2PCS

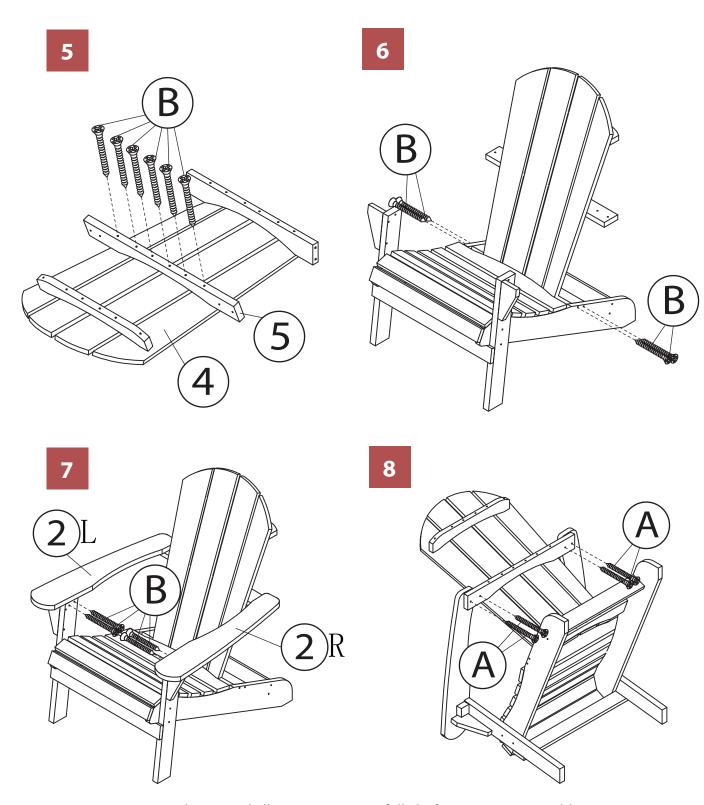


NOTE: Please read all instructions carefully before starting assembly. Also, we recommend that the unit is fully assembled on a level surface. Two people are recommended to assemble this product. DO NOT over torque screws and bolts.

north beam ADC0461120110/ ADC0481120810 - FAUX WOOD RELAXED ADIRONDACK CHAIR



NOTE: Please read all instructions carefully before starting assembly. Also, we recommend that the unit is fully assembled on a level surface. Two people are recommended to assemble this product. DO NOT over torque screws and bolts.



NOTE: Please read all instructions carefully before starting assembly. Also, we recommend that the unit is fully assembled on a level surface. Two people are recommended to assemble this product. DO NOT over torque screws and bolts.



Please check contents before assembly. If any items are missing or damaged, do not take the unit back to the store. Call (775) 629-5029 or email: service@merryproducts.com for customer service and we will save you time by correcting any problems directly for you.

NOTE: Please read all instructions carefully before starting assembly. Also, we recommend that the unit is fully assembled on a level surface. Two people are recommended to assemble this product. DO NOT over torque screws and bolts.