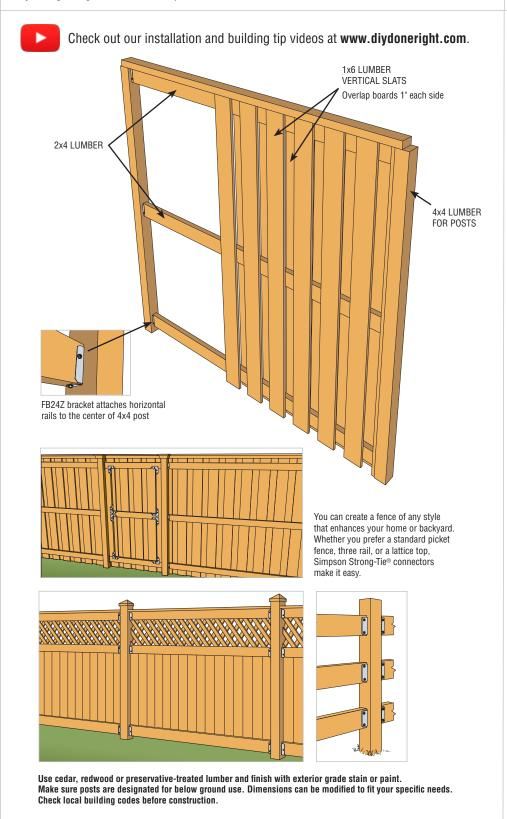


## **STURDY FENCES THAT STAND UP TO THE ELEMENTS**

# Wood Fencing

Simpson Strong-Tie makes it affordable for you to build a fence that will withstand the test of time, and best of all, complement the character and design of your home. Your style, your way. Building a fence with Simpson Strong-Tie® connectors can save you the cost of hiring a contractor and save on long-term costs by adding strength that minimizes repairs.





#### **TOOLS YOU NEED**

- Saw
  - Screw gun
  - #2 Phillips head bit
  - 1/4" hex drive socket
  - Tape measure
  - Clamps

  - Framing square
  - Straight edge
  - Level
  - · Post hole digger
  - · String for layout

#### **CONNECTING 2x4 HORIZONTAL RAILS (FB24Z BRACKET)**

Mark the desired position and use a FB24Z fence bracket to hold the horizontal rails to the center of the 4x4. Attach

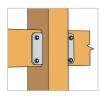
with Simpson Strong-Tie® #9x11/2" Strong-Drive® SD Connector screws.



#### **CONNECTING 2x6 HORIZONTAL RAILS (FB26Z BRACKET)**

If you prefer 2x6 rails (or are building

a post-and-rail fence) use a FB26Z bracket centered on the post. Attach with #9x11/2" SD Connector screws.

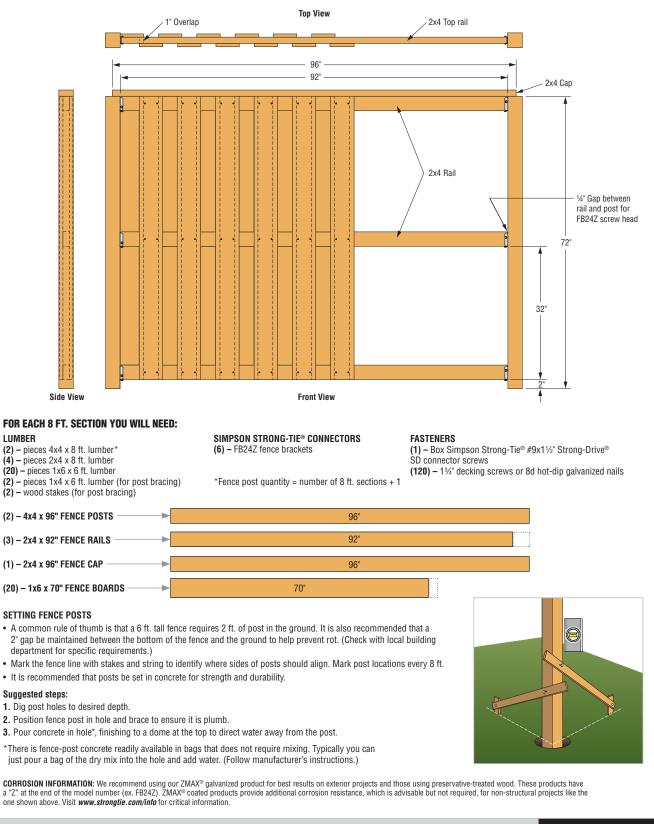


For more inspiration visit www.diydoneright.com

## MATERIALS AND CUTTING DIAGRAM

SIMPSON Strong-Tie

## Wood Fencing



The construction plan for this project is designed to be completed by people with basic carpentry skills in standard situations. If your situation is unique, talk with someone with detailed carpentry or construction experience before starting your project. Particular attention was paid to the steps and details in this plan, but they cannot be guaranteed to be error free. Simpson Strong-Tie shall not be responsible for any possible loss, damage or injury resulting directly or indirectly from the information contained here.

800-999-5099 www.strongtie.com

© 2015 Simpson Strong-Tie Company Inc. • P.O. Box 10789, Pleasanton, CA 94588