SAVING WATER MAKES SENSE



NEOPERL® Retail Water Limited



flow, stop and go $^{\circ}$



Available at The Home Depot in select stores and online (www.homedepot.com)

0.35 gpm & 0.5 gpm Ultra Saving Faucet Aerators





Meets California kitchen and lavatory requirements.

1.0 gpm Super Water Saving Aerators



Regular PCA[®] Aerator Insert w/2 Washers 1 pack - Online SKU 203673018



Regular Male PCA® Aerator 1 pack - Online SKU 203673058



Regular Female PCA® Aerator 1 pack - Online SKU 203673057



Tom Thumb[®]

Dual Thread PCA[®] Spray 1 pack - Store SKU 706083 1 pack - Online SKU 203673002



Small PCA[®] Aerator Insert w/2 Washers 1 pack - Online SKU 303486738 Replacing old, inefficient faucet aerators with WaterSense labeled models can save the average family nearly 11,000 gallons of water over the faucets' lifetime.



Meets California kitchen and lavatory requirements.

1.2 gpm Super Water Saving Aerators Regular PCA[®] Mikado Spray Regular PCA[®] Aerator Insert w/2 Regular SLC[®] Aerator Insert 2 pack - Online SKU 308910520 Washers w/2 Washers 1 pack - Store SKU 1001533848 1 pack- Store SKU 1001533902 1 pack - Online SKU 206587640 1 pack- Online SKU 206590046 Regular Female PCA® Aerator Dual Thread PCA® Aerator Dual Thread PCA® Laminar Aerator 1 pack - Store SKU 1001533834 1 pack - Store SKU 1001533836 1 pack - Store SKU 1001533843 1 pack - Online SKU 206587043 1 pack - Online SKU 206587236 1 pack - Online SKU 206587521 6 pack - Store SKU 1001533908 6 pack- Online SKU 206592444

1 pack - Store SKU 1001533846 1 pack - Online SKU 206587629

Stream type and flow:



Small Male PCA® Aerator 1 pack - Store SKU 1001533904



1 pack - Online SKU 206592480





Regular Male PCA® Aerator 1 pack - Store SKU 1001533807 1 pack - Online SKU 206584479



Dual Thread Polished Brass Aerator 1 pack - Online SKU 206592438



Dual Thread Brushed Nickel Aerator



1 pack - Online SKU 206590070



Meets California kitchen and residential bathroom requirements.

Faucet Aerator Gender:



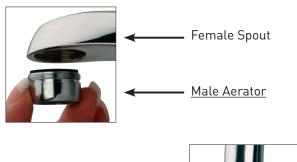
Aerated streams introduce air into the water stream to produce a larger white stream, soft to the touch and non-splashing. Aerated streams are the usual choice for residential faucet.

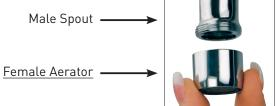


Laminar stream straighteners produce a crystal clear and nonsplashing stream (no mix water/ air).



A Spray device is used to produce a miniature shower pattern to provide full coverage of the hands during washing when the water pressure is too low to produce an aerated or laminar stream. Recommended for use in bathroom.





- Male housing fits faucets with inside threads.
- Female housings fits faucet with outside threads.

Tip:

Dual thread housings fit regular size faucets with inside or outside threads.

1.5 gpm Water Saving Aerators



Regular PCA® Aerator Insert w/2 Washers 1 pack - Online SKU 203673064



Regular Male PCA® Aerator 1 pack - Online SKU 203673063 6 pack - Online SKU 204690121



Regular Female PCA® Aerator 1 pack - Online SKU 203673062 6 pack - Online SKU 204690122





Regular Dual Thread PCA[®] Aerator 1 pack - Online SKU 203673061 6 pack - Online SKU 204690123 50 pack - Online SKU 204690124



Regular PCA[®] SSR Aerator Insert w/2 Washers 1 pack - Online SKU 203673079



SSR Aerator 1 pack - Online SKU 203673078



Regular Female PCA® SSR Aerator 1 pack - Online SKU 203673077



Dual Thread Polished Brass Aerator 1 pack - Store SKU 706116 1 pack - Online SKU 203673003



Regular PCA® Auto Clean Aerator Insert w/2 Washers 1 pack - Online SKU 203673074



Regular Male PCA® Auto Clean Aerator 1 pack - Online SKU 203673076



Regular Female PCA® Auto Clean Aerator 1 pack - Online SKU 203673075



Regular Dual Thread PCA® Auto Clean Aerator 1 pack - Online SKU 203673073



Regular Aerator Insert w/2 Washers 1 pack - Store SKU 704862 1 pack - Online SKU 203672994



Regular SLC[®] Aerator Insert w/2 Washers 1 pack - Store SKU 704136 1 pack - Online SKU 203672993



Dual Thread Brushed Nickel Aerator 1 pack - Store SKU 706149 1 pack - Online SKU 203673004



Regular Male Aerator 1 pack - Store SKU 704994 1 pack - Online SKU 203672995

Small PCA® Aerator Insert

1 pack - Online SKU 203673065



1 pack - Online SKU 203672996



Dual Thread Aerator 1 pack - Store SKU 705654 1 pack - Online SKU 203672997 6 pack - Store SKU 706347 6 pack - Online SKU 203673006



Tom Thumb[®]PCA[®] Aerator Insert w/2 Washers 1 pack - Online SKU 203673066

Dual Thread Laminar Aerator 1 pack - Store SKU 705918 1 pack - Online SKU 203673000



w/2 Washers

Small Male Aerator 1 pack - Store SKU 705852 1 pack - Online SKU 203672998



Small Female Aerator 1 pack - Store SKU 705885 1 pack - Online SKU 203672999



Regular Dual Thread PCA[®] SLC[®] Aerator 1 pack - Online SKU 303490592

Meets California kitchen and residential bathroom requirements.



In addition to flow restricted aerators, NEOPERL also offers a

pressure compensating (PCA®) faucet aerator that maintains a constant and comfortable water flow. for use in the kitchen or bathroom.



SLC[®] is the only faucet aerator with a silicone tip to eliminate lime and scale build up. Simply rub the bottom of the aerator with the tip of your finger.



With NEOPERL's SSR faucet aerators, you can easily adjust the stream direction and eliminate

splashing from the curvature of the sink.



The PCA[®] Auto Clean, accumulates the sediments in the dome screen

until the faucet is shut off. The sediments will be flushed within the first few seconds after the faucet is turned on.

1.8 gpm Standard Flow Aerators





Spring-Flo® Ultra Dual Thread Aerator 1 pack - Store SKU 1001533839 1 pack - Online SKU 206587420

Meets California kitchen requirements.

Dual Thread PCA[®] Aerator 1 pack - Store SKU 1001533837 1 pack - Online SKU 206587303

50 pack - Online SKU 204690136

2.2 gpm Standard Flow Aerators



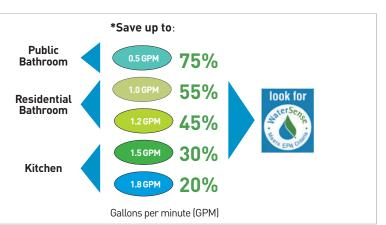
Not for sale in California.

Flow rate

Choose the right one for your needs

Tip:

Lowering your flow rate helps you reduce water use in your home and save money on water bills. If you are in California, water laws state you can only order a 1.8 gpm for your kitchen, 1.2 gpm for residential bathroom and 0.5 gpm for a public bathroom.



^{*} Water savings based on national standard of 2.2 gpm.



1.2 gpm & 1.5 gpm Water Saving Swivels



Classic Flotalia Swivel Spray **1.5 gpm 1 pack - Store** 706182 **1.5 gpm 1 pack - Online** 203673005



BBS Softgrip Green Double Swivel **1.5 gpm 1 pack - Online** 204296607

Meets California kitchen requirements.



Softgrip Double Swivel 1.2 gpm 1 pack - Store 1001551783 1.2 gpm 1 pack - Online 206592648 1.5 gpm 1 pack - Store 461713 1.5 gpm 1 pack - Online 203673041



BBS Softgrip Purple Double Swivel 1.5 gpm 1 pack - Online 204296609




Dual Thread On/Off Swivel 1.2 gpm 1 pack - Store 1001533850 1.2 gpm 1 pack - Online 206587876 1.5 gpm 1 pack - Store 792708 1.5 gpm 1 pack - Online 203673045



BBS Softgrip Pink Double Swivel 1.5 gpm 1 pack - Online 204296608



Flotalia Swivel Spray 1.2 gpm 1 pack - Online 206664624



BBS Softgrip Blue Double Swivel 1.5 gpm 1 pack - Online 204296605

1.8 gpm & 2.2 gpm Standard Flow Swivels



Dual Thread Swivel 1.8 gpm 1 pack - Store 1001533841 1.8 gpm 1 pack - Online 206587470 2.2 gpm 1 pack - Store 703113 2.2 gpm 1 pack - Online 203672989



Dual Thread Swivel Brushed Nickel 1.8 gpm 1 pack - Store 1001533898 1.8 gpm 1 pack - Online 206587908 2.2 gpm 1 pack - Store 701925 2.2 gpm 1 pack - Online 203672987



Dual Thread Swivel 1.8 gpm 1 pack - Store 1001533844 1.8 gpm 1 pack - Online 206587542 2.2 gpm 1 pack - Store 702750 2.2 gpm 1 pack - Online 203672988



Dual Thread Double Swivel 2.2 gpm 1 pack - Online 204370115

1.8 gpm meets California kitchen requirements.

Specialty Aerators





Instructions

gpm meets California residential bathroom requirements.



Insert installation:

- 1. Unthread old aerator from faucet and remove washer and insert.
- 2. Place new aerator insert into the original housing.
- 3. For housings with inside threads, use thinner washer. For housings with outside threads, use thicker washer.
- 4. Install onto spout by hand. If leak occurs, tighten more firmly.



Dual thread installation:

- 1. Unthread old aerator from faucet.
- For housings with inside threads, use thinner washer. For housings with outside threads, use thicker washer.
- Install onto spout by hand. If leak occurs, tighten more firmly.

Male or Female installation:

- 1. Unthread old aerator from faucet.
- 2. Install onto spout by hand. If leak occurs, tighten more firmly.





Shower Flow Controller installation:

- 1. R 2. A th 3. Ir ha
- 1. Remove showerhead.
 - 2. Apply plumber's tape to threads.
 - Install adapter onto spout by hand. Reconnect showerhead.
 - 4. Turn on shower. If leak occurs, tighten more firmly.

Caché[®] Hidden Aerators

1.2 gpm Super Water Saving Hidden Faucet Aerators



۱ 🔶 🥰





Junior PCA[®] Caché[®] Aerator with Key *2 pack - Online SKU* 301338511 Tiny Junior PCA[®] Caché[®] Aerator with Key **1 pack - Online SKU** 311745014

Meets California kitchen and residential bathrooms requirements.

1.5 gpm Water Saving Hidden Faucet Aerators



Regular PCA[®] Caché[®] Aerator with Key *1 pack - Store SKU* 1001551246 *1 pack - Online SKU* 203673054



Delta[®] Caché[®] Aerator Kit with Key **1 pack - Store SKU** 1001551284 **1 pack - Online SKU** 203673059

Meets California kitchen requirements.



Junior PCA[®] Caché[®] Aerator with Key **1 pack - Store SKU** 1001551256 **1 pack - Online SKU** 203673052



Moen[®] Caché[®] Aerator Kit with Key **1 pack - Store SKU** 1001551263 **1 pack - Online SKU** 203673060

Junior PCA® Caché® Aerator

1 pack - Online SKU 203673055



Tiny Junior PCA[®] Caché[®] Aerator with Key **1 pack - Online SKU** 203673053



Tom Thumb[®] PCA[®] Caché[®] Aerator with Key **2 pack - Online SKU** 301680405

Caché[®] installation instructions:

- 1. Use key to remove hidden aerator from spout.
- 2. Clean threads inside spout.
- 3. Use key to install the new hidden aerator.
- 4. Turn on faucet. If leak occurs, tighten more firmly.

2.2 gpm Standard Flow Hidden Faucet Aerators

with Key



Regular PCA[®] Caché[®] Aerator with Key *1 pack - Online SKU* 203673056

Not for sale in California.

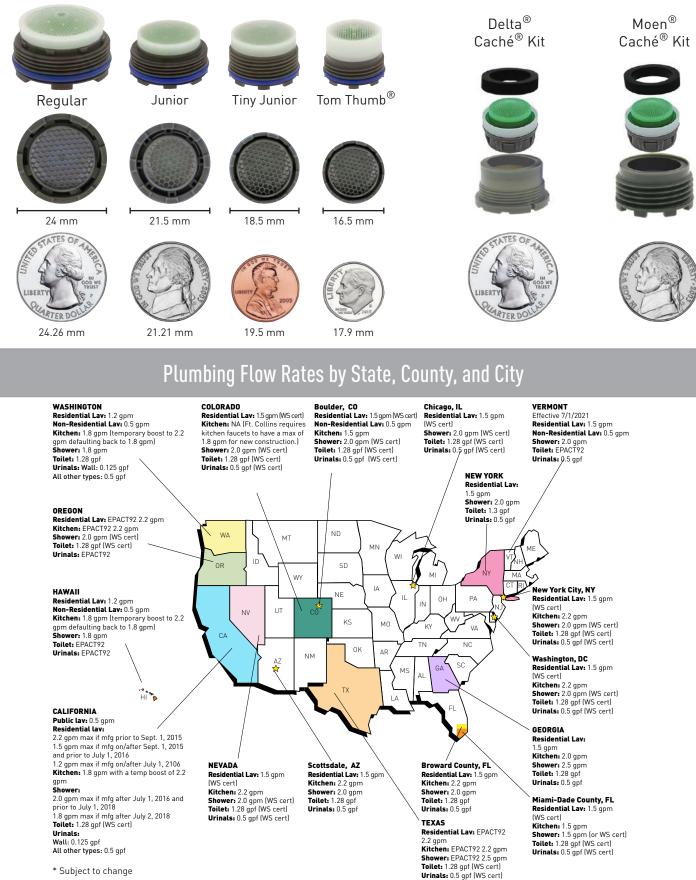




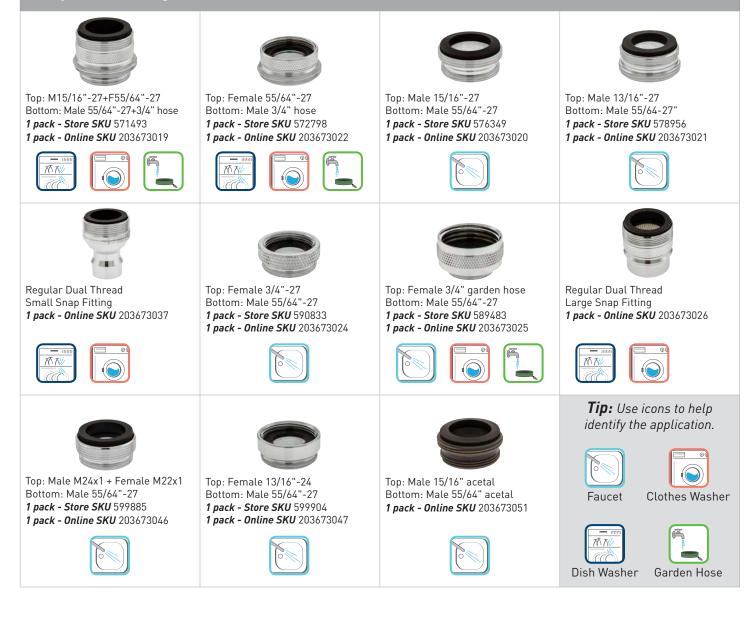
Tip: Save your key for future use.

What Caché[®] sizes are available?

Caché[®] models are available in 4 sizes and 2 custom models. Use this simple coin chart to determine the size you need:



Adapters & Fittings





Installation instructions for dual thread adapters and fittings:

- 1. Remove aerator from faucet. If a wrench is necessary, place cloth over aerator to prevent damage.
- 2. Remove any old washers that might be caught inside the spout.
- 3. Clean the threads on faucet.
- 4. For faucets with outside threads, remove thicker washer. For faucets with inside threads, leave thicker washer in place. Install adapter onto spout by hand.
- 5. Connect appliance with relevant threads.
- 6. Turn on faucet. If leak occurs, tighten more firmly.

Installation instructions for male or female adapters:

- 1. Remove old aerator from faucet. Use wrench if necessary.
- 2. Remove any old washers that might be caught inside the spout.
- 3. Clean the threads on faucet for easier installation.
- 4. Install onto spout by hand.
- 5. Connect appliance with relevant threads.
- 6. Turn on faucet. If leak occurs, tighten more firmly.





Large Coupler and Fitting Instructions:

Small Coupler and Fitting Instructions:

Image: Constraint of the plastic ring and slide score the plastic ring the score the





NEOPERL, Inc. 171 Mattatuck Heights Road Waterbury, CT 06705 USA www.neoperl.com/consumer

Retail Sales Customer SupportTel:203-756-8451Fax:203-757-5512E-mail:retail.sales@neoperl.com
retail.support@neoperl.com