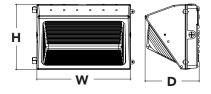






# **Specifications**

Width:	12-15/16" (32.9 cm)
Height:	<b>9''</b> (22.9 cm)
Depth:	<b>7-1/2″</b> (19 cm)
Weight:	11.95 lbs (5.42kg)



Catalog Numbe

Notes

Туре

## Introduction

The popular TWR1 luminaire is now available with long-lasting, energy-efficient LED technology. Featuring a classic dayform, the TWR1 LED offers a traditional appearance and is powered by advanced LEDs.

The TWR1 LED luminaire is powerful yet energy efficient, capable of replacing up to a 320W metal halide luminaire while saving up to 80% in energy costs. Offering an expected service life of more than 20 years, the TWR1 LED eliminates frequent lamp and ballast replacements associated with traditional technologies.

EXAMPLE: TWR1 LED 2 50K MVOLT

## **Ordering Information**

#### TWR1 LED Voltage Series Performance Package **Color Temperature** Controls Finish TWR1 LED MVOLT<sup>2</sup> 1 2,500 lumens 40K 4000 K <sup>1</sup> (blank) No controls (blank) Dark bronze 2 3,600 lumens **PE** <sup>3</sup> MVOLT photo control 50K 5000 K <sup>1</sup> 3 4,900 lumens

#### NOTES

Correlated color temperature (CCT) shown is nominal per ANSI C78 1

377-2008. MVOLT driver operates on any line voltage from 120-277V (50/60 Hz).

3 Photo control not available with 4000 K.

### **FEATURES & SPECIFICATIONS**

### INTENDED USE

The TWR1 LED combines traditional wall pack design with high-output LEDs to provide an energyefficient, low maintenance LED wall pack suitable for replacing up to 320W MH fixtures. The traditional shape helps maintain building aesthetics when replacing only a portion of your building's wall packs. TWR1 LED is ideal for outdoor applications such as carports, loading areas, driveways and parking areas

#### CONSTRUCTION

Rugged cast-aluminum housing with bronze polyester powder paint for lasting durability. Door is hinged on the side so door swings out of the way during installation and service. Castings are sealed with a one-piece gasket to inhibit the entrance of external contaminants. MVOLT driver operates on any line voltage from 120-277V (50/60Hz). TWR1 LED 1 has 6kV surge protection. TWR1 LED 2 and 3 have 10kV protection. Rated for outdoor installations, -40°C minimum ambient.

#### OPTICS

High-performance LEDs maintain up to 87% of light output at 100,000 hours of service life (L87/100,000 hours). Prismatic glass lens designed for superior lighting distribution, uniformity and fixture spacing. See Lighting Facts label and photometry reports for specific fixture performance

#### INSTALLATION

Designed for wall mounting above four feet from ground. Housing is configured for mounting directly over a standard 4" outlet box (by others) or for surface wiring via any of three convenient  $1/2^{\prime\prime}$  threaded conduit entry hubs.

#### LISTINGS

UL Listed to U.S. and Canadian safety standards for wet locations. Tested in accordance with IESNA LM-79 and LM-80 standards

DesignLights Consortium® (DLC) qualified product. Not all versions of this product may be DLC qualified. Please check the DLC Qualified Products List at www.designlights.org confirm which versions are qualified. Note: TWR1 LED 1 40K/50K MVOLT qualified only for 120V applications.

#### WARRANTY

Five-year limited warranty. Full warranty terms located at rces/Terms\_and\_conditions.aspx

Note: Actual performance may differ as a result of end-user environment and application. All values are design or typical values, measured under laboratory conditions at 25 °C Specifications subject to change without notice.



## **Performance Data**

### Lumen Output

Lumen values are from photometric tests performed in accordance with IESNA LM-79-08. Data is considered to be representative of the configurations shown, within the tolerances allowed by Lighting Facts.

Fixture Model Number	System Watts	Lumens	В	U	G	LPW	CRI
TWR1 LED 1 40K MVOLT	32	2,533	1	3	3	80	72
TWR1 LED 1 50K MVOLT	31	2,553	1	3	3	82	66
TWR1 LED 2 40K MVOLT	39	3,633	1	3	3	93	74
TWR1 LED 2 50K MVOLT	39	3,555	1	3	3	92	80
TWR1 LED 3 40K MVOLT	54	4,939	1	3	3	92	73
TWR1 LED 3 50K MVOLT	54	4,963	1	3	3	93	78

Electrical Load				Current Load (A) @			
Fixture Model Number	Drive Current	System Watts	120V	208V	240V	277V	
TWR1 LED 1 40K MVOLT	960mA	33W	0.31	0.18	0.15	0.13	
TWR1 LED 1 50K MVOLT	960mA	35W	0.34	0.20	0.17	0.15	
TWR1 LED 2 40K MVOLT	530mA	39W	0.36	0.21	0.18	0.16	
TWR1 LED 2 50K MVOLT	530mA	41W	0.40	0.23	0.20	0.17	
TWR1 LED 3 40K MVOLT	530mA	55W	0.51	0.29	0.25	0.22	
TWR1 LED 3 50K MVOLT	530mA	59W	0.56	0.32	0.28	0.24	

## **Photometric Diagrams**

IEGEND

0.2 fc 0.5 fc 1.0 fc 2.0 fc



Test No. LTL22697 tested in accordance with IESNA LM-79-08.

### Lumen Ambient Temperature (LAT) Multipliers

Use these factors to determine relative lumen output for average ambient temperatures from 0-40°C (32-104°F).

Ambient		Lumen Multiplier		
0°C	32°F	1.03		
10°C	50°F	1.01		
20°C	68°F	1.00		
25°C	77°F	1.00		
30°C	86°F	0.99		
40°C	104°F	0.98		

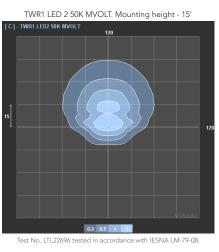
### **Projected LED Lumen Maintenance**

Data references the extrapolated performance projections in a **40°C ambient**, based on 10,000 hours of LED testing (tested per IESNA LM-80-08 and projected per IESNA TM-21-11).

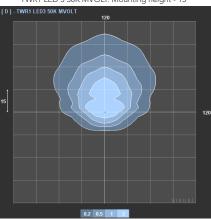
To calculate LLF, use the lumen maintenance factor that corresponds to the desired number of operating hours below. For other lumen maintenance values, contact factory.

1		,			
Operating Hours	0	25,000	50,000	60,000	100,000
LM Factor TWR1 LED 1	1.0	.93	.88	.86	.79
LM Factor TWR1 LED 2	1.0	.94	.91	.90	.86
LM Factor TWR1 LED 3	1.0	.94	.92	.91	.87

To see complete photometric reports or download .ies files for this product, visit the Lithonia Lighting TWR1 LED homepage. Tested in accordance with IESNA LM-79 and LM-80 standards







Test No. LTL22695 tested in accordance with IESNA LM-79-08.

## Lighting Facts Labels

Lighting facts	Lithonia Lighting
Light Output (Lumens) Watts Lumens per Watt (Efficacy)	2553 31 82.35
Color Accuracy Color Rendering Index (CRI)	66
	Daylight Daylight 6500K
All results are according to IESNA LM-79-2008: Approved Method Photometric Testing of Solid-State Lighting. The U.S. Department of product test data and results.	
Visit www.lightingfacts.com for the Label Refe	rence Guide.
Registration Number: NJSM-BY73PB (Revised 11/27/2012) Model Number: TWR1 LED 1 50K MVolt Type: Luminaire - Area/Roadway	

