

Transfer Hydro Massage Walk In Bathtub

(Wheelchair Accessible)



OLA3052H-L Left Drain

Actual Size: 29.5'' W x 52'' L x 42'' H Shipping Size: 32'' W x 54'' L x 50'' H

Shipping Weight: 300lbs. Net Weight: 220lbs.

Water Capacity: 90 gal. US (unoccupied)

55-75 gal. US (occupied)

Approx. Drain Time: +/- 2 minutes (unoccupied bathtub)

at ideal home plumbing conditions

Approx. Fill Time: +/- 14 minutes (unoccupied bathtub)

based on in-house water pressure



OLA3052H-R Right Drain

Options:

• Left or Right Hinged Door

Included Features:

- 1. Acrylic Tub Shell:
 - · High quality acrylic
 - Excellent color uniformity
 - High Gloss White Finish
 - Fiberglass Reinforced
- 2. Low threshold step in 7"
- 3. Stainless Steel Frame with Adjustable Leveling Legs
- 4. Seat: 22'' W x 17'' H x 19'' L
- 5. One (1) front and one (1) end removable access panels
- Wall and deck mounted stainless steel safety grab bar in plated chrome finish
- 7. LED multiple color chromatherapy light (.04AMP)
- 8. L-shaped door for wheelchair accessible
- 9. Hydro Massage System: (5AMP 6000W)
 - Six (6) adjustable and seven (7) fixed hydro jets
 - Hydro massage air flow intensity control
 - In-line water heater (5.5AMP 650W)
 - On/Off push control
- 10. Five-Piece thermostatic faucet set (chrome finish)
 - Thermostatic control valve
 - Two (2) 2-way diverters with extension handles
 - Pull out, hand held, chrome plated shower with 5 ft. retractable stainless steel braided hose

Plumbing:

- Two (2) x 5' long stainless steel braided water supply lines with 3/4" IPS connectors
- Two (2) x 2" floor drains
- Two (2) PVC 2" drain elbows

Electrical:

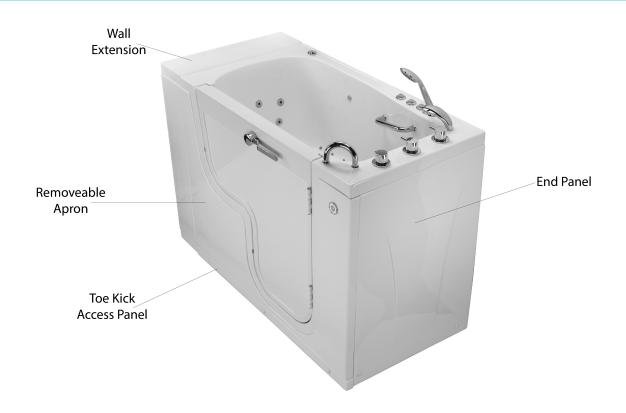
Electrical requirement is one dedicated 120 V electrical line with a 20AMP GFCI standard three prong outlet

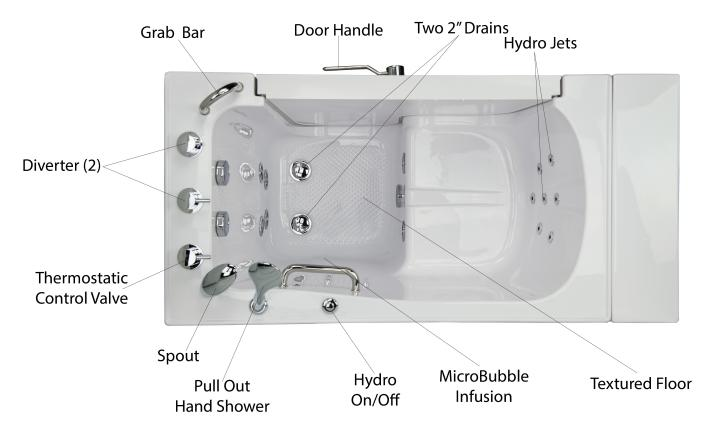
Warranty

- Lifetime limited warranty on acrylic walk in tub shell, frame, and door.
- 5 Year parts warranty*
- Thermostatic Control Valve (TCV) 1 year limited warranty



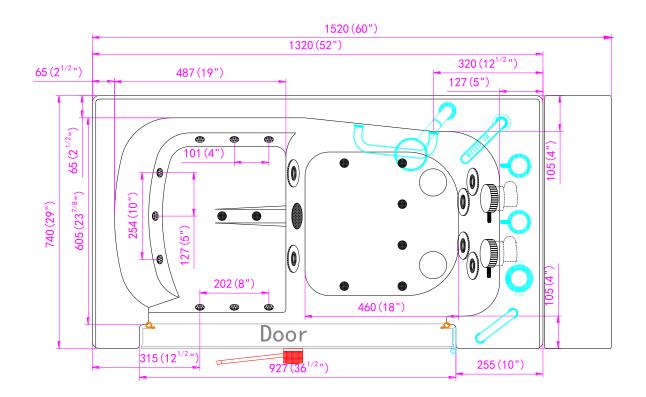
Transfer Hydro Massage Walk In Bathtub (Wheelchair Accessible)

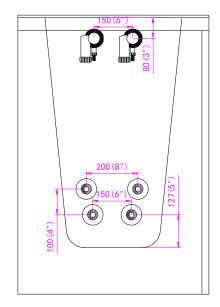


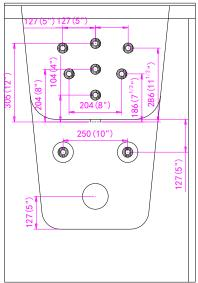




Transfer Hydro Massage Walk In Bathtub (Wheelchair Accessible)





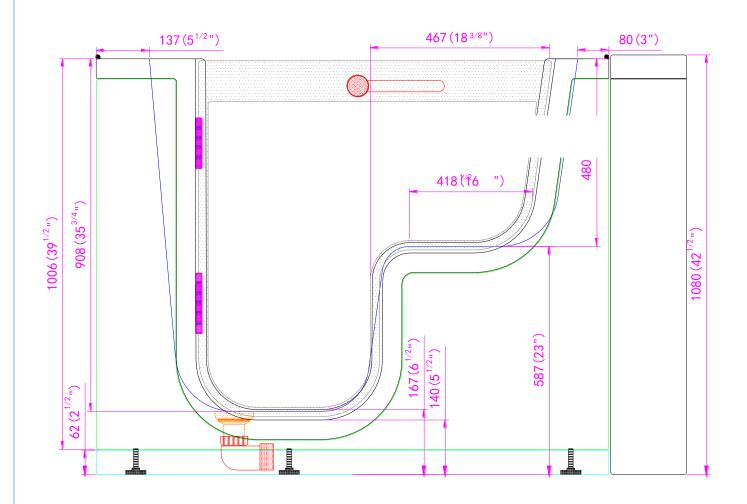


Disclaimer:

In an effort to continually improve our product, specifications and configurations are subject to change without notice. Before ordering or installing, consider future access to essential equipment.



Transfer Hydro Massage Walk In Bathtub (Wheelchair Accessible)



Disclaimer:

In an effort to continually improve our product, specifications and configurations are subject to change without notice. Before ordering or installing, consider future access to essential equipment.