

espresso / primary white / grey

Wood Table & 2 Chairs

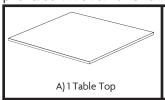
Washers

MAR18HY Made in China

Recommended for ages 3 - 8 years

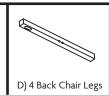


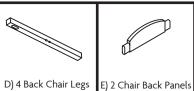
6600 West Rogers Circle . Suite 13 . Boca Raton . Florida . 33487 phone: 561.995.8940 email: info@tottutors.com website: www.tottutors.com

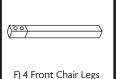














Screws



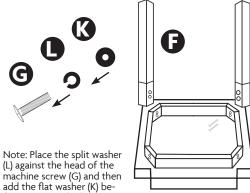




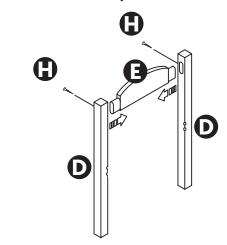
L) 24 Split Washers

Please read instructions completely before assembling. Assemble on a soft, smooth area. Adult assembly required. /!\WARNING: CHOKING HAZARD - Small parts NOT for children under 3 years.

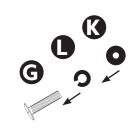
1 - Chair Assembly



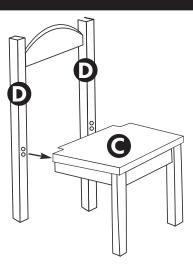
2 - Chair Assembly



3 - Chair Assembly

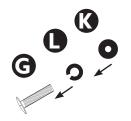


Note: Place the split washer (L) against the head of the machine screw (G) and then add the flat washer (K) before screwing the leg on

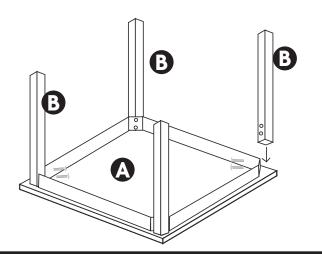


4 - Table Assembly

fore screwing the leg on



Note: Place the split washer (L) against the head of the machine screw (G) and then add the flat washer (K) before screwing the leg on



Cleaning

Use only household soap or mild detergent and warm water. Wipe with damp cloth.

Periodically check for loose screws to avoid accidental injury.

Use Allen Wrench (I) for screws when assembling. Do not use power tools. Do not over tighten the screws.

