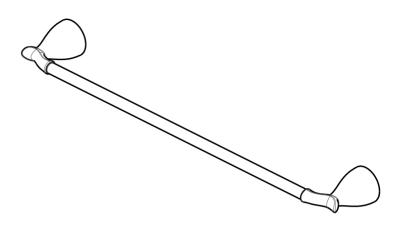
FEATURES

- · 25 7/10 "L x 1 7/10"W x 2 8/10"H
- · Coordinates with Edgewood Series Bath Products
- · Easy Installation
- Includes Mounting Hardware and Plastic Anchors
- · Tools Required for Installation:
- -Drill with 1/4" Drill Bit
- -Philips Screwdriver
- -Small Flat Head Screwdriver

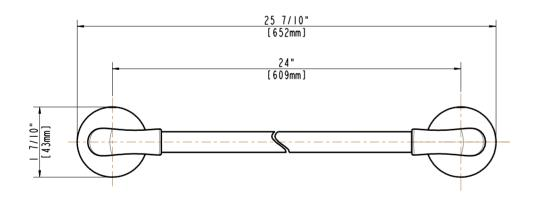


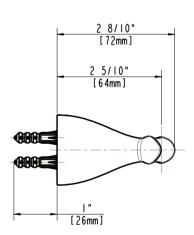
Edgewood Series Classic Collection

24"Towel Bar

MODEL	FINISH
20064-0201	Chrome Polished
20064-0204	Brushed Nickel PVD

Available for purchase or special order at Home Depot stores.





INSTALLATION DIMENSIONS

Glacier Bay reserves the right to make changes in specifications and materials and to change and discont inue models, both without notice or obligation. Dimensions are for reference only.