OWNER'S MANUAL THREE-PERSON & FOUR-PERSON CORNER SAUNAS



SA1312/SA1320/SA2412DX/SA2420DX

TABLE OF CONTENTS

ASSEMBLY TIPS & WARNINGS	3
PARTS IDENTIFIER	4
ASSEMBLY INSTRUCTIONS	5-10
OPERATION INSTRUCTIONS	11
ENJOYING YOUR SAUNA	12
HEALTH & SAFETY WARNINGS	13
CLEANING & MAINTANENCE	14
TROUBLESHOOTING GUIDE	14-15
REPLACEMENT PARTS	16-23
WARRANTY INFORMATION	24


If you would like a French version of this manual, please contact our Customer Service Department at 800-759-0977 or custserv@splashnetxpress.com

Si vous voulez une version française d'un manuel, s'il vous plaît contacter notre service à la clientèle au 800-759-0977 ou custserv@splashnetxpress.com

The information contained in this manual is subject to change without notice.

ASSEMBLY TIPS & WARNINGS

- Before you begin, read all assembly instructions and safety warnings carefully.
- This sauna requires at least 3 adults to complete assembly.



• Remove all of the contents from boxes and verify that you have all of the parts shown on the Parts Identifier before you begin assembly. *Note: Some parts may be pre-installed or pre-assembled*.

- This manual is used for the assembly of several sauna models; therefore, some figures or drawings may not look exactly like your product.
- Cover the sauna floor during assembly to avoid staining the unfinished wood surface.
- Retain this Owner's Manual for future reference.

ELECTRICAL REQUIREMENTS

• We recommend consulting a licensed electrician and checking local ordinances before installing ANY sauna.

• This sauna requires a 20 amp receptacle and a 20 amp circuit breaker. *Note: Electrical modifications may be required to accommodate 20 amp power.*



• Refer to the serial plate on the back of the sauna for complete electrical specifications.

• This sauna requires a dedicated circuit - No other appliances should share the same outlet with the sauna.

CHOOSING A LOCATION

- This sauna should only be placed INDOORS on a dry, level surface.
- There should be a minimum of 5 inches clearance between the sauna and any wall.
- Make sure the main power cord will reach the outlet and remains easy to access.

• The sauna should only be used in a dry location as moisture will damage the wood and electrical components.

• Keep the sauna away from any potential hazards including water sources, flammable objects and combustible materials.

PARTS IDENTIFIER (NOT TO SCALE)

FRONT PANEL WITH GLASS DOOR	LEFT PANEL	LEFT BACK PANEL	RIGHT PANEL	RIGHT BACK PANEL
ROOF	ROOF COVER	FLOOR	FLOOR HEATER	LONG BENCH SEAT
LONG BENCH HEATER PANEL	SHORT BENCH SEAT	SHORT BENCH HEATER PANEL	BACK REST	DOOR HANDLE
STEREO SHELF	AM/FM CD PLAYER WITH MP3 INPUT	CUP HOLDER	MAGAZINE RACK	DOUBLE TOWEL HOOK
COLOR THERAPY CONTROL PANEL	OXYGEN IONIZER	2" (50mm) SCREW ²	1-1/2" (40mm) SCREW ²	1-1/8" (30mm) SCREW ²
3/4" (20mm) SCREW ²	ADDITIONAL EQUIPMENT REQUIRED: PHILLIPS HEAD SCREWDRIVER	STEP LADDER		r the assembly of several ore, some images or drawi


* Refer to REPLACEMENT PARTS (PAGE 16-24) to determine the correct part number when ordering replacements.

ASSEMBLY INSTRUCTIONS

1. Begin assembly by determining an appropriate location for your sauna – see ASSEMBLY TIPS & WARNINGS for details. Attach the FRONT PANEL to the FLOOR by lining up the FRONT PANEL with the groove in the front of the FLOOR.



2. Attach the LEFT PANEL to the FRONT PANEL by aligning the hooks and sliding the LEFT PANEL down, locking it into place.



3. Attach the RIGHT PANEL to the FRONT PANEL by aligning the hooks and sliding the RIGHT PANEL down, locking it into place.



4. Attach the LEFT BACK PANEL to the FLOOR. Buckle the LEFT BACK PANEL to the LEFT PANEL.




5. Attach the RIGHT BACK PANEL to the FLOOR. Buckle the RIGHT BACK PANEL to the RIGHT PANEL and to the LEFT BACK PANEL.




6. Attach the FLOOR HEATER to the FLOOR with 1-1/2" SCREWS. Connect the heater plug.



7. Slide the LONG BENCH HEATER PANEL into place between the LEFT BACK PANEL and RIGHT PANEL. Connect the heater plug. *Note: It may be necessary to unbuckle the RIGHT PANEL from the RIGHT BACK PANEL in order to slide the LONG BENCH HEATER PANEL into place.*




8. Slide the SHORT BENCH HEATER PANEL into place between the LONG BENCH HEATER PANEL and LEFT PANEL. Connect the heater plug. *Note: Make sure the FLOOR HEATER cable is placed through the groove in the bottom of the SHORT BENCH HEATER PANEL*.



9. Attach LONG BENCH SEAT with 2" SCREWS.




10. Attach SHORT BENCH SEAT with 2" SCREWS.



11. Lift the ROOF above the sauna, feeding the control panel and heater cables through the corresponding holes. Feed the cables for the AM/FM CD PLAYER through the hole in the bottom of the ROOF. Secure the ROOF to the sauna with 1-1/8" SCREWS. Connect the control panel and heater plugs.




12. Feed the main power cable through hole in ROOF and plug securely into receptacle on back of POWER SUPPLY box . Secure the ROOF COVER with 3/4" SCREWS.




13. Attach the DOOR HANDLE to the GLASS DOOR.



14. Gently pull the cables for the AM/FM CD PLAYER through the opening in the front of the STEREO SHELF. Attach the STEREO SHELF with 3/4" SCREWS.



15. Plug the controller and antenna into the back of the AM/FM CD PLAYER. Slide and lock the AM/FM CD PLAYER into the STEREO SHELF.



16. Attach the MAGAZINE RACK with 1-1/2" SCREWS. Note: A sticker indicates the optimal position for this accessory, but attaching it is optional. Consider the position carefully before driving any screws into the sauna interior.

17. Attach the CUP HOLDER(S) with 3/4" SCREWS. Note: A sticker indicates the optimal position for this accessory, but attaching it is optional. Consider the position carefully before driving any screws into the sauna interior.

18. Attach the DOUBLE TOWEL HOOK with 3/4" SCREWS. Note: A sticker indicates the optimal position for this accessory, but attaching it is optional. Consider the position carefully before driving any screws into the sauna interior.

19. Attach the COLOR THERAPY CONTROL PANEL into the designated position with 2" SCREWS.



20. Remove the back cover of the OXYGEN IONIZER by turning is as indicated. Unwrap and install the fragrance patch, then reattach the back cover. Attach the OXYGEN IONIZER in the designated position with 3/4" SCREWS. Plug the power cable into the OXYGEN IONIZER.



21. Plug the main power cable into a dedicated outlet. *Note: No other appliances should share the same outlet with this sauna*.

CONGRATULATIONS!

The assembly of your sauna is now complete.

Please review the Operation Instructions and Health & Safety warnings before using your sauna.

To ensure years of trouble-free use, follow the Cleaning & Maintenance guidelines carefully.

OPERATION INSTRUCTIONS

SAUNA CONTROL PANEL

Note: The sauna controls are the same for both the interior and exterior Control Panels.

- 1. Press POWER to turn ON the sauna.
- 2. Set the desired TEMPERATURE with the (+) and (-) buttons.
- 3. Press and hold both (+) and (-) to switch between °F (Fahrenheit) and °C (Celsius).
- 4. Set the desired TIME with the (+) and (-) buttons.
- 5. Press INSIDE or OUTSIDE to turn on or off the corresponding light.
- 6. When the TIME reaches 00, the heaters will turn OFF automatically.
- 7. After your sauna session, press POWER to turn OFF the sauna.

COLOR THERAPY CONTROL PANEL

1. Press POWER to turn ON the Color Therapy Light. The Color Therapy Light will cycle through all the available colors.

- 2. Press SELECT to locate your preferred color or pattern, then press SET.
- 3. Set the desired TIME with the (+) and (-) buttons, then press SET.
- 4. Press POWER to turn OFF the Color Therapy Light.

OXYGEN IONIZER

- 1. Press ION to release negatively charged ions to purify the air.
- 2. Press O3 to disinfect the air with ozone.

ENJOYING YOUR SAUNA

1. Prior to initial use, wipe down all interior surfaces of the sauna with a damp cloth.

2. Turn on the sauna and set temperature to 104° F for one hour to burn off any factory dust.

3. Always drink plenty of water before, during and after your sauna session to stay properly hydrated.

4. A normal sauna session should last 30 minutes or less.

5. Allow approximately 15 to 25 minutes for the sauna to warm up before entering.

6. Perspiration will begin within 15 to 25 minutes after entering the sauna.

7. Limit the use of lotions or oils on your body while using your sauna. These products can block your pores and limit perspiration, decreasing the effectiveness of your sauna session.

8. For spot treatment of a particular area, position that body part closer to the heater, allowing for deeper heating in that area.

9. During your sauna session, place towels on the bench seats and on the floor to absorb perspiration and maintain the cleanliness of your sauna.

10. Towel off excess perspiration during your sauna session to help your body perspire more freely.

11. Open the ceiling vent or the front door to allow fresh air into your sauna.

12. Allow your body to cool down following your sauna session, then rinse the perspiration off your body in a warm shower.

1. Review all instructions and warnings before operating your sauna. A sauna is not a toy. Serious injury may result from negligence, intentional misuse and failure to follow safety instructions.

2. Hyperthermia Danger: Hyperthermia occurs when the body absorbs more heat than it can dissipate. When the elevated body temperatures are sufficiently high, hyperthermia is a medical emergency and requires immediate treatment to prevent disability or death. It is very important not to allow your body's core temperature to rise above 103° F. Symptoms of hyperthermia include dizziness, lethargy, drowsiness and fainting. The effects of hyperthermia may include failure to perceive heat, failure to recognize the need to exit the sauna, unawareness of the impending health hazard, physical inability to exit the sauna and unconsciousness.

3. If you are feeling uncomfortable, faint or dizzy, exit the sauna immediately.

- 4. Do not exceed recommended time and temperature guidelines.
- 5. Do not touch or interfere with the temperature sensor on the control panel.
- 6. Do not touch or spray water on the heater elements.
- 7. Do not use the sauna while under the influence of drugs or alcohol.

8. Do not sleep inside the sauna.

9. Do not use the sauna immediately following strenuous exercise. Allow your body to cool down for 30 minutes before entering the sauna.

10. Pets should never be placed in the sauna.

11. Pregnant women, children under the age of 6, the elderly and infirm should not use the sauna.

12. Children over the age of 6 should always be supervised by an adult.

13. People with health problems including open wounds, fever, sunburn or dehydration should not use the sauna.

14. People suffering from obesity or with a history of heart disease, low or high blood pressure, circulatory system problems or diabetes should consult a physician before using the sauna.

15. Consult a physician before using the sauna if you take any prescription medications.

16. Keep towels and combustible materials away from the heater elements.

17. Remove all towels and materials after your sauna session.

18. Never leave your sauna unattended while in use.

19. Always unplug the sauna and allow it to cool down before performing any cleaning or maintenance.

20. Always turn off and unplug the sauna when not in use.

CLEANING & MAINTENANCE

1. Always unplug the sauna and allow it to cool down before performing any cleaning or maintenance.

2. Use furniture polish or furniture oil when cleaning the sauna exterior.

3. The sauna interior surfaces should only be wiped down with a damp cloth. Do NOT use chemicals, abrasive cleaners or solvents on the unfinished interior wood.

4. As with all natural wood products, variations in the color and the grain as well as irregularities such as knots and fine cracks may be present. These characteristics are a part of the natural beauty of the wood and should not be considered defective.

TROUBLESHOOTING GUIDE

WARNING!

- Always unplug the sauna and allow it to cool down before performing any maintenance.
- Repairs to the electrical components of the sauna should only be performed by a qualified service technician.
- Unauthorized repairs or alterations will void the manufacturer's warranty.

Problem THERE IS NO POWER TO THE SAUNA

1. Check that the Main Power Cable is plugged into the wall outlet.

2. Check that the circuit breaker for the outlet has not tripped. If the breaker has tripped, check that the amperage of the breaker is appropriate for your sauna.

- 3. Check all connections to the Power Supply Box.
- 4. Check for damage to the Main Power Cable; replace, if necessary.
- 5. Replace the Power Supply Box, if necessary.



Problem	ONE HEATER DOES NOT WORK	
Solution	1. Check that all the connections are tight.	
	2. Replace the Heater Element.	
Problem	NONE OF THE HEATERS WORK	
Solution	1. Check that all connections are tight.	

2. Replace the Heater Circuit Board, if necessary.



TROUBLESHOOTING GUIDE (CONT.)

Problem THE CONTROL PANEL DOES NOT WORK

- 1. Check that all the connections are tight.
- Solution 2. If the numbers are scrambled or the buttons are unresponsive, replace the Control Panel.
 - 3. If the temperature indicator does not work or reads "--" or "EP", replace the Control Panel.



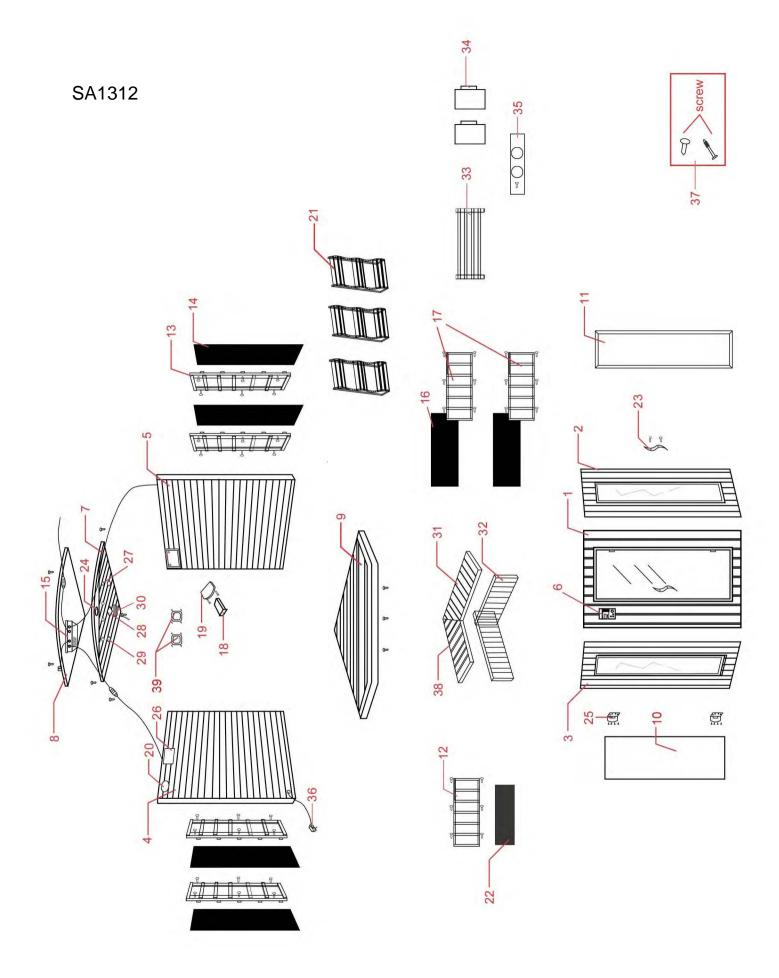
Problem	THE LIGHTS ARE NOT WORKING	
	1. Check that all the connections are tight.	
Solution	2. If one light does not work, replace the bulb. <i>Note: Do not touch the glass part of the bulb with your fingers during installation.</i>	
	3. If neither the lights nor the radio are working, replace the Power Supply Box.	
Problem	THE RADIO AND/OR CD PLAYER IS NOT WORKING	
	1. Check that all the connections are tight.	
Solution	2. Check the fuse; replace if necessary.	
Solution	3. Replace the radio.	
	4. If neither the radio nor the lights are working, replace the Power Supply Box.	
Problem	THE SPEAKERS ARE NOT WORKING	
	1. Check that the volume is not turned all the way down and that the fader control is set correctly.	
Solution	2. If only one speaker is working, check to see that the sound balance on the stereo is not set all the way to one side.	
	3. Check that all the connections are tight.	
	4. Replace the speaker, if necessary.	
Problem	THE COLOR THERAPY LIGHTS ARE NOT WORKING	
Solution	1. Check that all the connections are tight.	
Solution	2. Replace the Color Therapy Light or Color Therapy Control Panel, if necessary.	

REPLACEMENT PARTS

The following pages list part numbers specific to your particular sauna model. Please reference the model number at the top of each page to make sure you're using the correct list for your sauna. In the event that you need replacement parts, use these guides to reference the part number. It is important to use only replacement parts specified by the manufacturer. The use of unauthorized substitutes may damage your sauna or cause electrical hazards resulting in injury or fire.

SA1312 THREE-PERSON CEDAR CORNER SAUNA

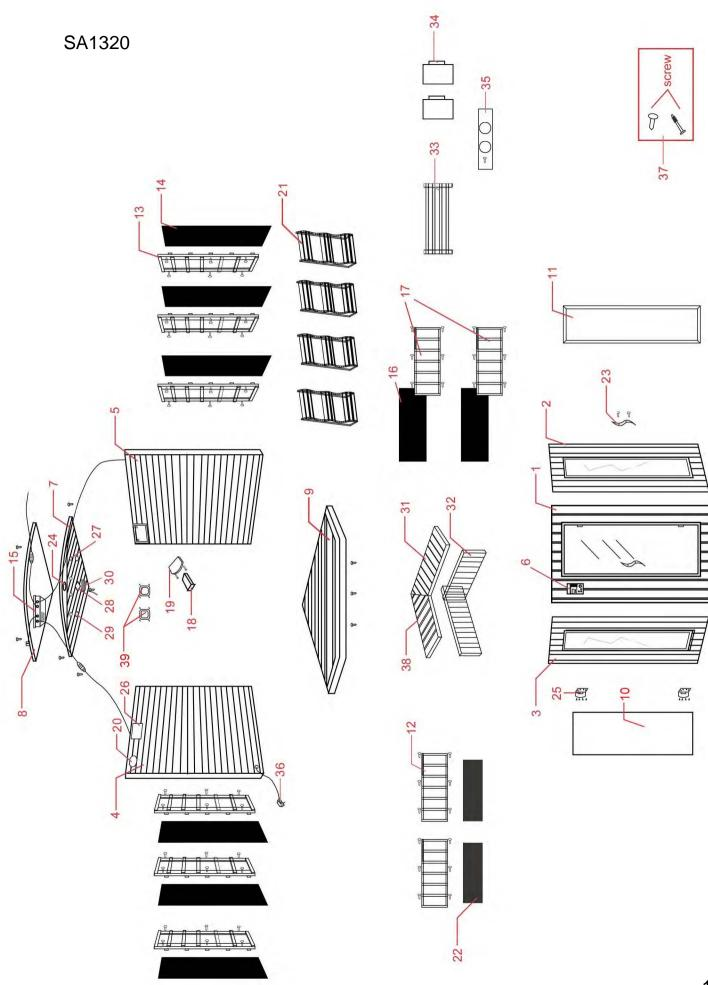
1 FRONT PANEL with GLASS DOOR SAP30214 1 2 RIGHT PANEL SAP30214 1 3 LEFT PANEL SAP30214 1 4 LEFT BACK PANEL SAP30244 1 5 RIGHT BACK PANEL SAP30246 1 6 CONTROL PANEL SAP30255 1 7 ROOF SAP30277 1 10 GLASS DOOR SAP30277 1 10 GLASS DOOR SAP30281 1 11 GLASS CLIP - METAL SAP25371 2 10 DOOR MAGNET SAP24574 1 11 GLASS CLIP - METAL SAP24371 2 12 FLOOR HEATER ELEMENT - LEFT BACK PANEL SAP2418 2 13.14 330W HEATER ELEMENT - NIGHT BACK PANEL SAP2418 2 15 POWER SUPPLY RCEPTACLE SAP24073 1 16.17 180W HEATER ELEMENT - SHORT BACK PANEL SAP2419 1 16.17 180W HEATER ELEMENT - SHORT BACK PANEL SAP2409	REF. #	DESCRIPTION	PART NUMBER	QTY.
4 LEFT BACK PANEL SAP30224 1 5 RIGHT BACK PANEL SAP30244 1 6 CONTROL PANEL SAP30255 1 7 ROOF SAP30255 1 9 FLOOR SAP30255 1 9 FLOOR SAP3027 1 10 GLASS DOOR SAP24574 1 10 GLASS DOOR SAP23028 1 11 GLASS DOOR SAP24571 2 11 GLASS DOOR SAP24571 2 12 FLOOR HEATER SAP24571 2 13.14 330W HEATER ELEMENT - LEFT BACK PANEL SAP24071 1 15 POWER SUPPLY RECEPTACLE SAP24073 1 16.17 180W HEATER ELEMENT - LONG BENCH HEATER SAP24071 1 16.17 180W HEATER ELEMENT - LONG BENCH HEATER SAP24073 1 16.17 180W HEATER ELEMENT - LONG BENCH HEATER SAP2419 1 16.17 180W HEATER ELEMENT - LONG BENCH HEATER SAP2419		FRONT PANEL with GLASS DOOR	SAP30204	1
4 LEFT BACK PANEL SAP30224 1 5 RIGHT BACK PANEL SAP30244 1 6 CONTROL PANEL SAP30255 1 7 ROOF SAP30255 1 9 FLOOR SAP30255 1 9 FLOOR SAP3027 1 10 GLASS DOOR SAP24574 1 10 GLASS DOOR SAP23028 1 11 GLASS DOOR SAP24571 2 11 GLASS DOOR SAP24571 2 12 FLOOR HEATER SAP24571 2 13.14 330W HEATER ELEMENT - LEFT BACK PANEL SAP24071 1 15 POWER SUPPLY RECEPTACLE SAP24073 1 16.17 180W HEATER ELEMENT - LONG BENCH HEATER SAP24071 1 16.17 180W HEATER ELEMENT - LONG BENCH HEATER SAP24073 1 16.17 180W HEATER ELEMENT - LONG BENCH HEATER SAP2419 1 16.17 180W HEATER ELEMENT - LONG BENCH HEATER SAP2419	2			1
7 ROOF SAP30255 1 8 ROOF COVER SAP3026 1 9 FLOOR SAP3026 1 10 GLASS DOOR SAP3027 1 10 GLASS DOOR SAP24574 1 10 DOOR MAGNET SAP23371 2 11 DOOR MAGNET SAP24574 1 13.14 330W HEATER ELEMENT – LEFT BACK PANEL SAP24718 2 13.14 330W HEATER ELEMENT – RIGHT BACK PANEL SAP24071 1 15 POWER SUPPLY RECEPTACLE SAP24073 1 16.17 180W HEATER ELEMENT – CONG BENCH HEATER SAP2419 1 16.17 180W HEATER ELEMENT – SHORT BENCH HEATER SAP2419 1 16.17 180W HEATER ELEMENT – SHORT BENCH HEATER SAP2409 1 17 180W HEATER ELEMENT – SHORT BENCH HEATER SAP2409 1 18 STEREO SHELF SAP2409 1 20 OXYGEN IONIZER SAP3011 1 21 BACKREST <t< td=""><td>3</td><td></td><td></td><td>1</td></t<>	3			1
7 ROOF SAP30255 1 8 ROOF COVER SAP3026 1 9 FLOOR SAP3026 1 10 GLASS DOOR SAP3027 1 10 GLASS DOOR SAP24574 1 10 DOOR MAGNET SAP23371 2 11 DOOR MAGNET SAP24574 1 13.14 330W HEATER ELEMENT – LEFT BACK PANEL SAP24718 2 13.14 330W HEATER ELEMENT – RIGHT BACK PANEL SAP24071 1 15 POWER SUPPLY RECEPTACLE SAP24073 1 16.17 180W HEATER ELEMENT – CONG BENCH HEATER SAP2419 1 16.17 180W HEATER ELEMENT – SHORT BENCH HEATER SAP2419 1 16.17 180W HEATER ELEMENT – SHORT BENCH HEATER SAP2409 1 17 180W HEATER ELEMENT – SHORT BENCH HEATER SAP2409 1 18 STEREO SHELF SAP2409 1 20 OXYGEN IONIZER SAP3011 1 21 BACKREST <t< td=""><td>4</td><td></td><td></td><td>1</td></t<>	4			1
7 ROOF SAP30255 1 8 ROOF COVER SAP3026 1 9 FLOOR SAP3026 1 10 GLASS DOOR SAP3027 1 10 GLASS DOOR SAP24574 1 10 DOOR MAGNET SAP23371 2 11 DOOR MAGNET SAP24574 1 13.14 330W HEATER ELEMENT – LEFT BACK PANEL SAP24718 2 13.14 330W HEATER ELEMENT – RIGHT BACK PANEL SAP24071 1 15 POWER SUPPLY RECEPTACLE SAP24073 1 16.17 180W HEATER ELEMENT – CONG BENCH HEATER SAP2419 1 16.17 180W HEATER ELEMENT – SHORT BENCH HEATER SAP2419 1 16.17 180W HEATER ELEMENT – SHORT BENCH HEATER SAP2409 1 17 180W HEATER ELEMENT – SHORT BENCH HEATER SAP2409 1 18 STEREO SHELF SAP2409 1 20 OXYGEN IONIZER SAP3011 1 21 BACKREST <t< td=""><td>5</td><td></td><td></td><td></td></t<>	5			
8 ROOF COVER SAP3027 1 9 FLOOR SAP3027 1 10 GLASS DOOR SAP24574 1 10 GLASS CLIP - METAL SAP2537 2 10 DOOR MAGNET SAP25371 2 11 GLASS CLIP - METAL SAP25371 2 11 JOOR MAGNET SAP2418 2 12.1 A30W HEATER ELEMENT - LEFT BACK PANEL SAP2418 2 13.14 330W HEATER ELEMENT - LEFT BACK PANEL SAP24073 1 15 POWER SUPPLY BOX SAP24073 1 16.17 180W HEATER ELEMENT PCOTECTOR SAP2430 1 16.17 180W HEATER ELEMENT - SHORT BENCH HEATER SAP2419 1 16.17 180W HEATER ELEMENT - FLOOR MEATER SAP24085 1 20 OXYGEN IONIZER SAP2409 1 21 BACKREST SAP3011 3 22 BOOR HANDLE SAP2404 2 24.27 LIGHT BULB SAP2404 2 <td>6</td> <td></td> <td></td> <td>1</td>	6			1
9 FLOOR SAP3027 1 10 GLASS DOOR SAP24574 1 10 GLASS CLIP - METAL SAP2537 2 10 DOOR MAGNET SAP23571 2 11 DOOR MAGNET SAP23571 2 13 J4 330W HEATER ELEMENT - LEFT BACK PANEL SAP2418 2 13.14 330W HEATER ELEMENT - RIGHT BACK PANEL SAP2418 2 15 POWER SUPPLY RECEPTACLE SAP24071 1 15 POWER SUPPLY RECEPTACLE SAP2428 1 16.17 180W HEATER ELEMENT - NOTOR BENCH HEATER SAP2419 1 16.17 180W HEATER ELEMENT - SHORT BENCH HEATER SAP24085 1 19 AMIFM CD PLAYER with MP3 INPUT SAP24085 1 11 BACKREST SAP3010 3 22 80W HEATER ELEMENT - FLOOR HEATER SAP2409 1 23 DOOR HANDLE SAP3010 3 24 EXTERIO RUGHT BULB SAP2404 2 25 <				1
10 GLASS DOOR SAP2574 1 10 GLASS CLIP - METAL SAP2537 2 10 DOOR MAGNET SAP25371 2 12 FLOOR HEATER SAP2028 1 13.14 330W HEATER ELEMENT - LEFT BACK PANEL SAP2418 2 13.14 330W HEATER ELEMENT - RIGHT BACK PANEL SAP24071 1 15 POWER SUPPLY BOX SAP24073 1 16 POWER SUPPLY RECEPTACLE SAP24073 1 15 HEATER ELEMENT - LONG BENCH HEATER SAP2428 1 16.17 180W HEATER ELEMENT - SHORT BENCH HEATER SAP2419 1 16.17 180W HEATER ELEMENT - SHORT BENCH HEATER SAP30124 1 19 AMIFM CD PLAYER with MP3 INPUT SAP24085 1 20 OXYGEN IONIZER SAP3010 3 21 BACKREST SAP3010 3 22 80W HEATER ELEMENT - FLOOR HEATER SAP2400 1 24.27 LIGHT MOUSING SAP2404 2 24.27 <td></td> <td></td> <td></td> <td>1</td>				1
10 GLASS CLIP - METAL SAP2537 2 10 DOOR MAGNET SAP25371 2 12 FLOOR HEATER SAP3028 1 13,14 330W HEATER ELEMENT - LEFT BACK PANEL SAP2418 2 15 POWER SUPPLY BOX SAP24073 1 15 POWER SUPPLY BOX SAP24073 1 15 POWER SUPPLY RECEPTACLE SAP24073 1 16,17 180W HEATER ELEMENT - LONG BENCH HEATER SAP2428 1 16,17 180W HEATER ELEMENT - LONG BENCH HEATER SAP2419 1 16,17 180W HEATER ELEMENT - SHORT BENCH HEATER SAP24085 1 20 OXYGEN IONIZER SAP24085 1 21 BACKREST SAP3010 3 22 80W HEATER ELEMENT - FLOOR HEATER SAP24085 1 23 DOOR HANDLE SAP3010 3 24 Z SAP3010 3 25 DOOR HANDLE SAP3010 3 26 COLOR THERAPY CONTROL PANEL FRAME				1
13.14 330W HEATER ELEMENT - LEFT BACK PANEL SAP2418 2 13.14 330W HEATER ELEMENT - RIGHT BACK PANEL SAP2418 2 15 POWER SUPPLY BOX SAP24073 1 15 POWER SUPPLY RECEPTACLE SAP24073 1 15 HEATER CIRCUIT BOARD SAP2428 1 15 25 AMP OVERCURRENT PROTECTOR SAP2439 1 16.17 180W HEATER ELEMENT - LONG BENCH HEATER SAP2419 1 16.17 180W HEATER ELEMENT - SHORT BENCH HEATER SAP2419 1 18 STEREO SHELF SAP30124 1 19 AM/FM CD PLAYER with MP3 INPUT SAP24085 1 20 OXYGEN IONIZER SAP2409 1 21 BACKREST SAP2409 1 22 80W HEATER ELEMENT - FLOOR HEATER SAP2404 2 24.27 LIGHT HOUSING SAP2406 6 25 DOOR HINGE SAP24154 2 26 COLOR THERAPY CONTROL PANEL SAP2416 1 27 INTERIOR LIGHT BULB SAP2416 2 24.27 </td <td></td> <td></td> <td></td> <td></td>				
13.14 330W HEATER ELEMENT - LEFT BACK PANEL SAP2418 2 13.14 330W HEATER ELEMENT - RIGHT BACK PANEL SAP2418 2 15 POWER SUPPLY BOX SAP24073 1 15 POWER SUPPLY RECEPTACLE SAP24073 1 15 HEATER CIRCUIT BOARD SAP2428 1 15 25 AMP OVERCURRENT PROTECTOR SAP2439 1 16.17 180W HEATER ELEMENT - LONG BENCH HEATER SAP2419 1 16.17 180W HEATER ELEMENT - SHORT BENCH HEATER SAP2419 1 18 STEREO SHELF SAP30124 1 19 AM/FM CD PLAYER with MP3 INPUT SAP24085 1 20 OXYGEN IONIZER SAP2409 1 21 BACKREST SAP2409 1 22 80W HEATER ELEMENT - FLOOR HEATER SAP2404 2 24.27 LIGHT HOUSING SAP2406 6 25 DOOR HINGE SAP24154 2 26 COLOR THERAPY CONTROL PANEL SAP2416 1 27 INTERIOR LIGHT BULB SAP2416 2 24.27 </td <td></td> <td></td> <td></td> <td>2</td>				2
13.14 330W HEATER ELEMENT - LEFT BACK PANEL SAP2418 2 13.14 330W HEATER ELEMENT - RIGHT BACK PANEL SAP2418 2 15 POWER SUPPLY BOX SAP24073 1 15 POWER SUPPLY RECEPTACLE SAP24073 1 15 HEATER CIRCUIT BOARD SAP2428 1 15 25 AMP OVERCURRENT PROTECTOR SAP2439 1 16.17 180W HEATER ELEMENT - LONG BENCH HEATER SAP2419 1 16.17 180W HEATER ELEMENT - SHORT BENCH HEATER SAP2419 1 18 STEREO SHELF SAP30124 1 19 AM/FM CD PLAYER with MP3 INPUT SAP24085 1 20 OXYGEN IONIZER SAP2409 1 21 BACKREST SAP2409 1 22 80W HEATER ELEMENT - FLOOR HEATER SAP2404 2 24.27 LIGHT HOUSING SAP2406 6 25 DOOR HINGE SAP24154 2 26 COLOR THERAPY CONTROL PANEL SAP2416 1 27 INTERIOR LIGHT BULB SAP2416 2 24.27 </td <td></td> <td></td> <td></td> <td>1</td>				1
13.14 330W HEATER ELEMENT - RIGHT BACK PANEL SAP2418 2 15 POWER SUPPLY BOX SAP24071 1 15 POWER SUPPLY RECEPTACLE SAP24073 1 15 HEATER CIRCUIT BOARD SAP2428 1 15 25 AMP OVERCURENT PROTECTOR SAP2500 1 16,17 180W HEATER ELEMENT - LONG BENCH HEATER SAP2419 1 16,17 180W HEATER ELEMENT - SHORT BENCH HEATER SAP2409 1 18 STEREO SHELF SAP30124 1 19 AMFM CD PLAYER with MP3 INPUT SAP2409 1 20 OXYGEN IONIZER SAP3010 3 21 BACKREST SAP3010 3 23 DOOR HANDLE FLOOR HEATER SAP2404 2 24,27 LIGHT HOUSING SAP24154 2 2 26 COLOR THERAPY CONTROL PANEL SAP2416 1 27 INTERIOR LIGHT BULB SAP2416 2 30 THERMOSTAT WIRE SAP230304 1				
15 POWER SUPPLY BOX SAP24071 1 15 POWER SUPPLY RECEPTACLE SAP24073 1 15 PERCEPTACLE SAP24073 1 15 25 AMP OVERCURRENT PROTECTOR SAP2428 1 16,17 180W HEATER ELEMENT - LONG BENCH HEATER SAP2419 1 16,17 180W HEATER ELEMENT - SHORT BENCH HEATER SAP2419 1 16,17 180W HEATER ELEMENT - SHORT BENCH HEATER SAP2419 1 18 STEREO SHELF SAP24085 1 20 OXYGEN IONIZER SAP2409 1 21 BACKREST SAP2401 3 22 80W HEATER ELEMENT - FLOOR HEATER SAP2404 2 24,27 LIGHT BULB SAP2404 2 24,27 LIGHT HOUSING SAP2606 6 25 DOOR HINGE SAP2404 4 26 COLOR THERAPY CONTROL PANEL FRAME SAP2404 4 28,02 DI HERAPY CONTROL PANEL FRAME SAP2410 1 29,39 SPE	,			2
15 POWER SUPPLY RECEPTACLE SAP24073 1 15 HEATER CIRCUIT BOARD SAP2428 1 15 25 AMP OVERCURENT PROTECTOR SAP2530 1 16,17 180W HEATER ELEMENT - LONG BENCH HEATER SAP2419 1 16,17 180W HEATER ELEMENT - SHORT BENCH HEATER SAP2419 1 18 STEREO SHELF SAP30124 1 19 AM/FM CD PLAYER with MP3 INPUT SAP24085 1 20 OXYGEN IONIZER SAP3010 3 21 BACKREST SAP3010 3 22 80W HEATER ELEMENT - FLOOR HEATER SAP2409 1 23 DOOR HANDLE SAP2404 2 24 EXTERIOR LIGHT BULB SAP2404 2 25 DOOR HINGE SAP24154 2 26 COLOR THERAPY CONTROL PANEL FRAME SAP2416 2 27 INTERIOR LIGHT BULB SAP2416 2 28 COLOR THERAPY LIGHT SAP2410 1 29.3 SPEAKER SAP2410 1 29.3 SPEAKER SAP230304	,			
15 HEATER CIRCUIT BOARD SAP2428 1 15 25 AMP OVERCURRENT PROTECTOR SAP2530 1 16,17 180W HEATER ELEMENT - LONG BENCH HEATER SAP2419 1 18 STEREO SHELF SAP30124 1 19 AMJFM CD PLAYER with MP3 INPUT SAP24095 1 20 OXYGEN IONIZER SAP3010 3 21 BACKREST SAP3010 3 22 80W HEATER ELEMENT - FLOOR HEATER SAP2409 1 23 DOOR HANDLE SAP2400 1 24 EXTERIOR LIGHT BULB SAP2404 2 24,27 LIGHT HOUSING SAP2406 6 25 DOOR HINGE SAP2416 2 26 COLOR THERAPY CONTROL PANEL SAP3112 1 26 COLOR THERAPY CONTROL PANEL SAP2410 1 27 INTERIOR LIGHT BULB SAP2410 2 28 COLOR THERAPY CONTROL PANEL SAP3016 1 29.39 SPEAKER SAP2410 1 29.30 SPEAKER SAP2410 1 <				1
16,17 180W HEATER ELEMENT - LONG BENCH HEATER SAP2419 1 16,17 180W HEATER ELEMENT - SHORT BENCH HEATER SAP2419 1 18 STEREO SHELF SAP30124 1 19 AM/FM CD PLAYER with MP3 INPUT SAP24085 1 20 OXYGEN IONIZER SAP3010 3 21 BACKREST SAP3010 3 22 80W HEATER ELEMENT - FLOOR HEATER SAP2400 1 23 DOOR HANDLE SAP2404 2 24,27 LIGHT HOUSING SAP2404 2 24,27 LIGHT HOUSING SAP2406 6 25 DOOR HINGE SAP2404 2 26 COLOR THERAPY CONTROL PANEL SAP3112 1 26 COLOR THERAPY CONTROL PANEL FRAME SAP2404 4 28 COLOR THERAPY LIGHT SAP2410 1 29,39 SPEAKER SAP2416 2 30 THERANOSTAT WIRE SAP30304 1 31 LONG BENCH HEATER PANEL SAP30324 1 32 SHORT BENCH HEATER PANEL SAP30324<		HEATER CIRCUIT BOARD	SAP2428	1
16,17 180W HEATER ELEMENT - SHORT BENCH HEATER SAP2419 1 18 STEREO SHELF SAP30124 1 19 AM/FM CD PLAYER with MP3 INPUT SAP24085 1 20 OXYGEN IONIZER SAP2409 1 21 BACKREST SAP3010 3 22 80W HEATER ELEMENT - FLOOR HEATER SAP2409 1 23 DOOR HANDLE SAP3011 1 SET 24 EXTERIOR LIGHT BULB SAP2404 2 24.27 LIGHT HOUSING SAP2404 2 26 COLOR THERAPY CONTROL PANEL SAP3112 1 26 COLOR THERAPY CONTROL PANEL SAP3016 1 27 INTERIOR LIGHT BULB SAP2404 4 28 COLOR THERAPY LIGHT SAP2410 1 29,39 SPEAKER SAP2410 1 31 LONG BENCH HEATER PANEL SAP30304 1 32 LONG BENCH HEATER PANEL SAP3015 1 33 MAGAZINE RACK SAP3013				1
18 STEREO SHELF SAP30124 1 19 AM/FM CD PLAYER with MP3 INPUT SAP24085 1 20 OXYGEN IONIZER SAP3010 3 21 BACKREST SAP3010 3 22 80W HEATER ELEMENT - FLOOR HEATER SAP2409 1 23 DOOR HANDLE SAP2404 2 24. EXTERIOR LIGHT BULB SAP2404 2 24.27 LIGHT HOUSING SAP2606 6 25 DOOR HINGE SAP3016 1 26 COLOR THERAPY CONTROL PANEL SAP3016 1 27 INTERIOR LIGHT BULB SAP2404 4 28 COLOR THERAPY CONTROL PANEL FRAME SAP3016 1 29.39 SPEAKER SAP2410 1 29.30 SPEAKER SAP2404 4 21 LONG BENCH HEATER PANEL SAP30304 1 23 LONG BENCH HEATER PANEL SAP30324 1 33 MGAZINE RACK SAP3013 2	16,17	180W HEATER ELEMENT – LONG BENCH HEATER	SAP2419	1
19 AM/FM CD PLAYER with MP3 INPUT SAP24085 1 20 OXYGEN IONIZER SAP2409 1 21 BACKREST SAP3010 3 22 80W HEATER ELEMENT – FLOOR HEATER SAP2420 1 23 DOOR HANDLE SAP3011 1 SET 24 EXTERIOR LIGHT BULB SAP2404 2 24,27 LIGHT HOUSING SAP2404 2 24,27 LIGHT HOUSING SAP2404 2 26 COLOR THERAPY CONTROL PANEL SAP3112 1 26 COLOR THERAPY CONTROL PANEL FRAME SAP2404 4 28 COLOR THERAPY LIGHT SAP2410 1 29,39 SPEAKER SAP2410 1 30 THERMOSTAT WIRE SAP30304 1 31 LONG BENCH SEAT SAP3013 2 32 LONG BENCH HEATER PANEL SAP3013 2 33 MAGAZINE RACK SAP3013 2 34 CUP HOLDER SAP2411 1				1
20 OXYGEN IONIZER SAP2409 1 21 BACKREST SAP3010 3 22 80W HEATER ELEMENT - FLOOR HEATER SAP3010 1 23 DOOR HANDLE SAP3011 1 SET 24 EXTERIOR LIGHT BULB SAP2404 2 24,27 LIGHT HOUSING SAP2606 6 25 DOOR HINGE SAP24154 2 26 COLOR THERAPY CONTROL PANEL SAP3016 1 27 INTERIOR LIGHT BULB SAP2410 1 28 COLOR THERAPY CONTROL PANEL FRAME SAP2410 1 29,39 SPEAKER SAP2416 2 30 THERMOSTAT WIRE SAP30304 1 31 LONG BENCH HEATER PANEL SAP3013 2 32 LONG BENCH HEATER PANEL SAP3014 1 33 MAGAZINE RACK SAP3013 2 35 DOUBLE TOWEL HOOK SAP3013 2 36 MAIN POWER CABLE SAP2411 6				1
21 BACKREST SAP3010 3 22 80W HEATER ELEMENT – FLOOR HEATER SAP2420 1 23 DOOR HANDLE SAP3011 1 SET 24 EXTERIOR LIGHT BULB SAP2404 2 24,27 LIGHT HOUSING SAP2404 2 26 COLOR THERAPY CONTROL PANEL SAP3016 1 26 COLOR THERAPY CONTROL PANEL FRAME SAP3016 1 27 INTERIOR LIGHT BULB SAP2404 4 28 COLOR THERAPY CONTROL PANEL FRAME SAP3016 1 29,39 SPEAKER SAP2404 4 28 COLOR THERAPY LIGHT SAP2416 2 30 THERMOSTAT WIRE SAP2416 2 30 THERMOSTAT WIRE SAP30329 1 31 LONG BENCH HEATER PANEL SAP30324 1 32 LONG BENCH HEATER PANEL SAP3013 2 33 MAGAZINE RACK SAP3013 2 34 CUP HOLDER SAP2411 1				1
22 80W HEATER ELEMENT – FLOOR HEATER SAP2420 1 23 DOOR HANDLE SAP3011 1 SET 24 EXTERIOR LIGHT BULB SAP2404 2 24,27 LIGHT HOUSING SAP2606 6 25 DOOR HINGE SAP24154 2 26 COLOR THERAPY CONTROL PANEL SAP3016 1 27 INTERIOR LIGHT BULB SAP2404 4 28 COLOR THERAPY CONTROL PANEL FRAME SAP3016 1 27 INTERIOR LIGHT BULB SAP2404 4 28 COLOR THERAPY LIGHT SAP2410 1 29,39 SPEAKER SAP2416 2 30 THERMOSTAT WIRE SAP30329 1 31 LONG BENCH HEATER PANEL SAP30304 1 32 LONG BENCH HEATER PANEL SAP3013 2 33 MAGAZINE RACK SAP3013 2 34 CUP HOLDER SAP2411 1 36 MAIN POWER CABLE SAP2411 1				1
23 DOOR HANDLE SAP3011 1 SET 24 EXTERIOR LIGHT BULB SAP2404 2 24,27 LIGHT HOUSING SAP2406 6 25 DOOR HINGE SAP24154 2 26 COLOR THERAPY CONTROL PANEL SAP3112 1 26 COLOR THERAPY CONTROL PANEL SAP3016 1 27 INTERIOR LIGHT BULB SAP2404 4 28 COLOR THERAPY LIGHT SAP2410 1 29,39 SPEAKER SAP2416 2 30 THERMOSTAT WIRE SAP30304 1 31 LONG BENCH SEAT SAP30304 1 32 SHORT BENCH HEATER PANEL SAP30324 1 33 MAGAZINE RACK SAP3013 2 35 DOUBLE TOWEL HOOK SAP3015 1 36 MAIN POWER CABLE SAP2411 6 37 1'/2" (40mm) SCREW SAP2411 10 37 1'/3" (30mm) SCREW SAP2411 35 38				
24 EXTERIOR LIGHT BULB SAP2404 2 24,27 LIGHT HOUSING SAP2606 6 25 DOOR HINGE SAP24154 2 26 COLOR THERAPY CONTROL PANEL SAP3112 1 26 COLOR THERAPY CONTROL PANEL SAP3112 1 26 COLOR THERAPY CONTROL PANEL FRAME SAP3016 1 27 INTERIOR LIGHT BULB SAP2404 4 28 COLOR THERAPY LIGHT SAP2410 1 29,39 SPEAKER SAP2416 2 30 THERMOSTAT WIRE SAP25314 1 31 LONG BENCH SEAT SAP300304 1 32 SHORT BENCH HEATER PANEL SAP3013 2 33 MAGAZINE RACK SAP3013 2 34 CUP HOLDER SAP2411 1 37 JOUBLE TOWEL HOOK SAP2411 6 37 1-1/2" (40mm) SCREW SAP2411 8 37 3/4" (20mm) SCREW SAP2411 8				
24,27 LIGHT HOUSING SAP2606 6 25 DOOR HINGE SAP24154 2 26 COLOR THERAPY CONTROL PANEL SAP3112 1 26 COLOR THERAPY CONTROL PANEL FRAME SAP3116 1 27 INTERIOR LIGHT BULB SAP2404 4 28 COLOR THERAPY LIGHT SAP2410 1 29,39 SPEAKER SAP2416 2 30 THERMOSTAT WIRE SAP25314 1 31 LONG BENCH SEAT SAP30304 1 32 LONG BENCH HEATER PANEL SAP30324 1 33 MAGAZINE RACK SAP3013 2 34 CUP HOLDER SAP3013 2 35 DOUBLE TOWEL HOOK SAP3013 2 36 MAIN POWER CABLE SAP2411 10 37 1'12" (40mm) SCREW SAP2411 10 37 1-1/2" (40mm) SCREW SAP2411 10 37 1-1/2" (40mm) SCREW SAP2411 35 38 SHORT BENCH SEAT SAP3031 1 37				
25 DOOR HINGE SAP24154 2 26 COLOR THERAPY CONTROL PANEL SAP3112 1 26 COLOR THERAPY CONTROL PANEL SAP3016 1 27 INTERIOR LIGHT BULB SAP2404 4 28 COLOR THERAPY LIGHT SAP2410 1 29,39 SPEAKER SAP2416 2 30 THERMOSTAT WIRE SAP25314 1 31 LONG BENCH SEAT SAP30029 1 32 LONG BENCH HEATER PANEL SAP30304 1 33 MAGAZINE RACK SAP3013 2 35 DOUBLE TOWEL HOOK SAP3013 2 36 MAIN POWER CABLE SAP2411 1 37 2" (50mm) SCREW SAP2411 6 37 1-1/2" (40mm) SCREW SAP2411 8 37 3/4" (20mm) SCREW SAP2411 35 38 SHORT BENCH SEAT SAP3031 1 BUCKLE SAP3031 1				
26 COLOR THERAPY CONTROL PANEL SAP3112 1 26 COLOR THERAPY CONTROL PANEL FRAME SAP3016 1 27 INTERIOR LIGHT BULB SAP2404 4 28 COLOR THERAPY LIGHT SAP2410 1 29,39 SPEAKER SAP2416 2 30 THERMOSTAT WIRE SAP2416 2 30 THERMOSTAT WIRE SAP3029 1 31 LONG BENCH SEAT SAP30304 1 32 SHORT BENCH HEATER PANEL SAP30324 1 33 MAGAZINE RACK SAP3013 2 35 DOUBLE TOWEL HOOK SAP3013 2 36 MAIN POWER CABLE SAP2704 1 37 1'1/2'' (40mm) SCREW SAP2411 6 37 1-1/2'' (40mm) SCREW SAP2411 8 37 3/4'' (20mm) SCREW SAP2411 8 37 1-1/8'' (30mm) SCREW SAP2411 35 38 SHORT BENCH SEAT SAP3031 1 <tr< td=""><td></td><td></td><td></td><td></td></tr<>				
26COLOR THERAPY CONTROL PANEL FRAMESAP3016127INTERIOR LIGHT BULBSAP2404428COLOR THERAPY LIGHTSAP2410129,39SPEAKERSAP2416230THERMOSTAT WIRESAP25314131LONG BENCH SEATSAP3029132LONG BENCH HEATER PANELSAP30304133MAGAZINE RACKSAP3014134CUP HOLDERSAP3015135DOUBLE TOWEL HOOKSAP2015136MAIN POWER CABLESAP27041372" (50mm) SCREWSAP24116371-1/2" (40mm) SCREWSAP24118373/4" (20mm) SCREWSAP24113538SHORT BENCH SEATSAP30311BUCKLESAP26079WOODEN POWER CABLE COVERSAP21281COLOR THERAPY CONTROL PANEL 4 PRONG WIRESAP25321COLOR THERAPY CONTROL PANEL 5 PRONG WIRESAP25361CONTROL PANEL WIRE (LONG)SAP253611				2
27 INTERIOR LIGHT BULB SAP2404 4 28 COLOR THERAPY LIGHT SAP2410 1 29,39 SPEAKER SAP2416 2 30 THERMOSTAT WIRE SAP25314 1 31 LONG BENCH SEAT SAP3029 1 32 LONG BENCH HEATER PANEL SAP30304 1 33 MAGAZINE RACK SAP30324 1 34 CUP HOLDER SAP3013 2 35 DOUBLE TOWEL HOOK SAP3015 1 36 MAIN POWER CABLE SAP2411 6 37 1'(50mm) SCREW SAP2411 10 37 1-1/8" (30mm) SCREW SAP2411 8 37 3/4" (20mm) SCREW SAP2411 8 37 3/4" (20mm) SCREW SAP2411 8 37 3/4" (20mm) SCREW SAP2411 8 38 SHORT BENCH SEAT SAP3031 1 BUCKLE SAP2607 9 WOODEN POWER CABLE COVER SAP3128 1 WOODEN POWER CABLE COVER				
28 COLOR THERAPY LIGHT SAP2410 1 29,39 SPEAKER SAP2416 2 30 THERMOSTAT WIRE SAP25314 1 31 LONG BENCH SEAT SAP3029 1 32 LONG BENCH HEATER PANEL SAP30304 1 32 SHORT BENCH HEATER PANEL SAP30324 1 33 MAGAZINE RACK SAP3014 1 34 CUP HOLDER SAP3013 2 35 DOUBLE TOWEL HOOK SAP3015 1 36 MAIN POWER CABLE SAP2411 6 37 1-1/2" (40mm) SCREW SAP2411 10 37 1-1/8" (30mm) SCREW SAP2411 10 37 1-1/8" (30mm) SCREW SAP2411 8 37 3/4" (20mm) SCREW SAP2411 10 37 1-1/8" (30mm) SCREW SAP2411 8 37 3/4" (20mm) SCREW SAP2411 35 38 SHORT BENCH SEAT SAP3031 1				
29,39 SPEAKER SAP2416 2 30 THERMOSTAT WIRE SAP25314 1 31 LONG BENCH SEAT SAP3029 1 32 LONG BENCH HEATER PANEL SAP30304 1 32 SHORT BENCH HEATER PANEL SAP30304 1 33 MAGAZINE RACK SAP3014 1 34 CUP HOLDER SAP3013 2 55 DOUBLE TOWEL HOOK SAP3015 1 36 MAIN POWER CABLE SAP2411 6 37 1°1/2" (40mm) SCREW SAP2411 10 37 1°1/2" (40mm) SCREW SAP2411 8 37 3/4" (20mm) SCREW SAP2411 8 37 3/4" (20mm) SCREW SAP2411 35 38 SHORT BENCH SEAT SAP3031 1 BUCKLE SAP2607 9 WOODEN POWER CABLE COVER SAP3128 1 COLOR THERAPY CONTROL PANEL 4 PRONG WIRE SAP2532 1 <				
30 THERMOSTAT WIRE SAP25314 1 31 LONG BENCH SEAT SAP3029 1 32 LONG BENCH HEATER PANEL SAP30304 1 32 SHORT BENCH HEATER PANEL SAP30324 1 33 MAGAZINE RACK SAP3014 1 34 CUP HOLDER SAP3015 1 35 DOUBLE TOWEL HOOK SAP3015 1 36 MAIN POWER CABLE SAP2704 1 37 2" (50mm) SCREW SAP2411 6 37 1-1/2" (40mm) SCREW SAP2411 10 37 1-1/2" (20mm) SCREW SAP2411 35 38 SHORT BENCH SEAT SAP3031 1 38 SHORT BENCH SEAT SAP2607 9 WOODEN POWER CABLE COVER SAP3128 1 WOODEN POWER CABLE COVER SAP3128 1 COLOR THERAPY CONTROL PANEL 4 PRONG WIRE SAP2532 1 COLOR THERAPY CONTROL PANEL 5 PRONG WIRE SAP2533 1 COLOR THERAPY CONTROL PANEL 5 PRONG WIRE <t< td=""><td></td><td></td><td></td><td>2</td></t<>				2
32 LONG BENCH HEATER PANEL SAP30304 1 32 SHORT BENCH HEATER PANEL SAP30324 1 33 MAGAZINE RACK SAP3014 1 34 CUP HOLDER SAP3013 2 35 DOUBLE TOWEL HOOK SAP3015 1 36 MAIN POWER CABLE SAP2704 1 37 2" (50mm) SCREW SAP2411 6 37 1-1/2" (40mm) SCREW SAP2411 10 37 1-1/8" (30mm) SCREW SAP2411 35 38 SHORT BENCH SEAT SAP3031 1 38 SHORT BENCH SEAT SAP3031 1 38 SHORT BENCH SEAT SAP3031 1 39 WOODEN POWER CABLE COVER SAP3128 1 WOODEN POWER CABLE COVER SAP3128 1 COLOR THERAPY CONTROL PANEL 4 PRONG WIRE SAP2532 1 COLOR THERAPY CONTROL PANEL 5 PRONG WIRE SAP2533 1 COLOR THERAPY CONTROL PANEL 5 PRONG WIRE SAP2533 1 CONTROL PANEL WIRE (SHORT)		THERMOSTAT WIRE	SAP25314	1
32 SHORT BENCH HEATER PANEL SAP30324 1 33 MAGAZINE RACK SAP3014 1 34 CUP HOLDER SAP3013 2 35 DOUBLE TOWEL HOOK SAP3015 1 36 MAIN POWER CABLE SAP2704 1 37 2" (50mm) SCREW SAP2411 6 37 1-1/2" (40mm) SCREW SAP2411 10 37 1-1/8" (30mm) SCREW SAP2411 35 38 SHORT BENCH SEAT SAP3031 1 37 3/4" (20mm) SCREW SAP2411 35 38 SHORT BENCH SEAT SAP3031 1 BUCKLE SAP2607 9 WOODEN POWER CABLE COVER SAP3128 1 COLOR THERAPY CONTROL PANEL 4 PRONG WIRE SAP2532 1 COLOR THERAPY CONTROL PANEL 5 PRONG WIRE SAP2533 1 CONTROL PANEL WIRE (SHORT) SAP2536 1 CONTROL PANEL WIRE (LONG) SAP25361 1	31	LONG BENCH SEAT	SAP3029	1
33 MAGAZINE RACK SAP3014 1 34 CUP HOLDER SAP3013 2 35 DOUBLE TOWEL HOOK SAP3015 1 36 MAIN POWER CABLE SAP2704 1 37 2" (50mm) SCREW SAP2411 6 37 1-1/2" (40mm) SCREW SAP2411 10 37 1-1/8" (30mm) SCREW SAP2411 8 37 3/4" (20mm) SCREW SAP2411 8 37 3/4" (20mm) SCREW SAP2411 1 38 SHORT BENCH SEAT SAP3031 1 BUCKLE SAP2607 9 WOODEN POWER CABLE COVER SAP3128 1 COLOR THERAPY CONTROL PANEL 4 PRONG WIRE SAP2532 1 COLOR THERAPY CONTROL PANEL 5 PRONG WIRE SAP2533 1 COLOR THERAPY CONTROL PANEL 5 PRONG WIRE SAP2536 1 CONTROL PANEL WIRE (SHORT) SAP25361 1		LONG BENCH HEATER PANEL	SAP30304	1
34 CUP HOLDER SAP3013 2 35 DOUBLE TOWEL HOOK SAP3015 1 36 MAIN POWER CABLE SAP2704 1 37 2" (50mm) SCREW SAP2411 6 37 1-1/2" (40mm) SCREW SAP2411 10 37 1-1/8" (30mm) SCREW SAP2411 8 37 3/4" (20mm) SCREW SAP2411 35 38 SHORT BENCH SEAT SAP3031 1 BUCKLE SAP2607 9 WOODEN POWER CABLE COVER SAP3128 1 COLOR THERAPY CONTROL PANEL 4 PRONG WIRE SAP2532 1 COLOR THERAPY CONTROL PANEL 5 PRONG WIRE SAP2533 1 COLOR THERAPY CONTROL PANEL 5 PRONG WIRE SAP2536 1 CONTROL PANEL WIRE (SHORT) SAP25361 1				1
35 DOUBLE TOWEL HOOK SAP3015 1 36 MAIN POWER CABLE SAP2704 1 37 2" (50mm) SCREW SAP2411 6 37 1-1/2" (40mm) SCREW SAP2411 10 37 1-1/8" (30mm) SCREW SAP2411 8 37 3/4" (20mm) SCREW SAP2411 8 37 3/4" (20mm) SCREW SAP2411 35 38 SHORT BENCH SEAT SAP3031 1 BUCKLE SAP2607 9 WOODEN POWER CABLE COVER SAP3128 1 COLOR THERAPY CONTROL PANEL 4 PRONG WIRE SAP2532 1 COLOR THERAPY CONTROL PANEL 5 PRONG WIRE SAP2533 1 CONTROL PANEL WIRE (SHORT) SAP2536 1 CONTROL PANEL WIRE (LONG) SAP25361 1				1
36 MAIN POWER CABLE SAP2704 1 37 2" (50mm) SCREW SAP2411 6 37 1-1/2" (40mm) SCREW SAP2411 10 37 1-1/8" (30mm) SCREW SAP2411 8 37 3/4" (20mm) SCREW SAP2411 35 38 SHORT BENCH SEAT SAP3031 1 BUCKLE SAP2607 9 WOODEN POWER CABLE COVER SAP3128 1 COLOR THERAPY CONTROL PANEL 4 PRONG WIRE SAP2532 1 COLOR THERAPY CONTROL PANEL 5 PRONG WIRE SAP2533 1 CONTROL PANEL WIRE (SHORT) SAP2536 1 CONTROL PANEL WIRE (LONG) SAP25361 1				
37 2" (50mm) SCREW SAP2411 6 37 1-1/2" (40mm) SCREW SAP2411 10 37 1-1/8" (30mm) SCREW SAP2411 8 37 3/4" (20mm) SCREW SAP2411 35 38 SHORT BENCH SEAT SAP3031 1 BUCKLE SAP2607 9 WOODEN POWER CABLE COVER SAP3128 1 COLOR THERAPY CONTROL PANEL 4 PRONG WIRE SAP2532 1 COLOR THERAPY CONTROL PANEL 5 PRONG WIRE SAP2533 1 CONTROL PANEL WIRE (SHORT) SAP2536 1 CONTROL PANEL WIRE (LONG) SAP25361 1				
37 1-1/2" (40mm) SCREW SAP2411 10 37 1-1/8" (30mm) SCREW SAP2411 8 37 3/4" (20mm) SCREW SAP2411 35 38 SHORT BENCH SEAT SAP3031 1 BUCKLE SAP2607 9 WOODEN POWER CABLE COVER SAP3128 1 COLOR THERAPY CONTROL PANEL 4 PRONG WIRE SAP2532 1 COLOR THERAPY CONTROL PANEL 5 PRONG WIRE SAP2533 1 COLOR THERAPY CONTROL PANEL 5 PRONG WIRE SAP2536 1 CONTROL PANEL WIRE (SHORT) SAP25361 1 CONTROL PANEL WIRE (LONG) SAP25361 1				-
37 1-1/8" (30mm) SCREW SAP2411 8 37 3/4" (20mm) SCREW SAP2411 35 38 SHORT BENCH SEAT SAP3031 1 BUCKLE SAP2607 9 WOODEN POWER CABLE COVER SAP3128 1 COLOR THERAPY CONTROL PANEL 4 PRONG WIRE SAP2532 1 COLOR THERAPY CONTROL PANEL 5 PRONG WIRE SAP2533 1 CONTROL PANEL WIRE (SHORT) SAP2536 1 CONTROL PANEL WIRE (LONG) SAP25361 1				
373/4" (20mm) SCREWSAP24113538SHORT BENCH SEATSAP30311BUCKLESAP26079WOODEN POWER CABLE COVERSAP31281COLOR THERAPY CONTROL PANEL 4 PRONG WIRESAP25321COLOR THERAPY CONTROL PANEL 5 PRONG WIRESAP25331CONTROL PANEL WIRE (SHORT)SAP25361CONTROL PANEL WIRE (LONG)SAP253611				
38SHORT BENCH SEATSAP30311BUCKLESAP26079WOODEN POWER CABLE COVERSAP31281COLOR THERAPY CONTROL PANEL 4 PRONG WIRESAP25321COLOR THERAPY CONTROL PANEL 5 PRONG WIRESAP25331CONTROL PANEL WIRE (SHORT)SAP25361CONTROL PANEL WIRE (LONG)SAP253611				
BUCKLESAP26079WOODEN POWER CABLE COVERSAP31281COLOR THERAPY CONTROL PANEL 4 PRONG WIRESAP25321COLOR THERAPY CONTROL PANEL 5 PRONG WIRESAP25331CONTROL PANEL WIRE (SHORT)SAP25361CONTROL PANEL WIRE (LONG)SAP253611				
WOODEN POWER CABLE COVERSAP31281COLOR THERAPY CONTROL PANEL 4 PRONG WIRESAP25321COLOR THERAPY CONTROL PANEL 5 PRONG WIRESAP25331CONTROL PANEL WIRE (SHORT)SAP25361CONTROL PANEL WIRE (LONG)SAP253611				
COLOR THERAPY CONTROL PANEL 4 PRONG WIRESAP25321COLOR THERAPY CONTROL PANEL 5 PRONG WIRESAP25331CONTROL PANEL WIRE (SHORT)SAP25361CONTROL PANEL WIRE (LONG)SAP253611				1
COLOR THERAPY CONTROL PANEL 5 PRONG WIRESAP25331CONTROL PANEL WIRE (SHORT)SAP25361CONTROL PANEL WIRE (LONG)SAP253611				1
CONTROL PANEL WIRE (SHORT)SAP25361CONTROL PANEL WIRE (LONG)SAP253611				1
CONTROL PANEL WIRE (LONG) SAP25361 1				1
				1
			SAP24281	1



Rev. 6/16

SA1320 FOUR-PERSON CEDAR CORNER SAUNA

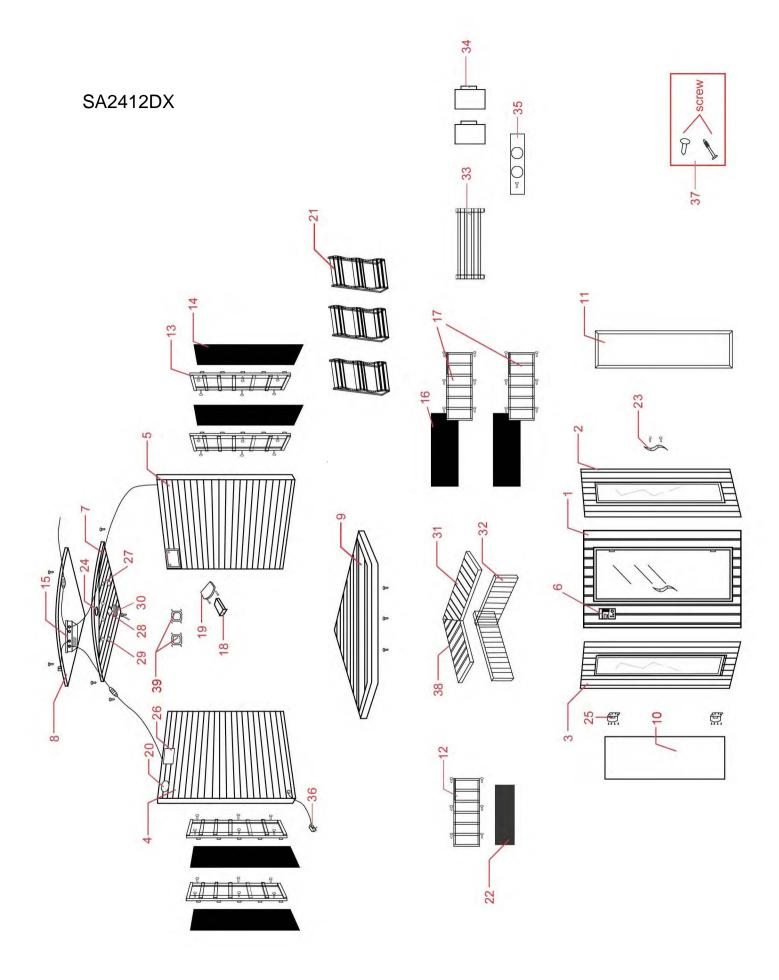
REF. #	DESCRIPTION	PART NUMBER	QTY.
1	FRONT PANEL with GLASS DOOR	SAP30434	1
2	RIGHT PANEL	SAP30464	1
3	LEFT PANEL	SAP30444	1
4	LEFT BACK PANEL	SAP30454	1
5	RIGHT BACK PANEL	SAP30474	1
5 6 7	CONTROL PANEL	SAP2406	1
7	ROOF	SAP30485	1
8 9	ROOF COVER	SAP3049	1
	FLOOR	SAP3050	1
10	GLASS DOOR	SAP24574	1
10 10	GLASS CLIP - METAL DOOR MAGNET	SAP2537 SAP25371	2
12	FLOOR HEATER	SAP25371 SAP3051	2 2 1
40.44			1
13,14		040404	2
13,14	300W HEATER ELEMENT – LEFT BACK PANEL 300W HEATER ELEMENT – RIGHT BACK PANEL – MIDDLE	SAP2422	2 1
13,14	225W HEATER ELEMENT – RIGHT BACK PANEL	SAP2421	2
15	POWER SUPPLY BOX	SAP24071	2 1
15	225W HEATER ELEMENT – RIGHT BACK PANEL POWER SUPPLY BOX POWER SUPPLY RECEPTACLE	SAP24073	1
15	HEATER CIRCUIT BOARD 25 AMP OVERCURRENT PROTECTOR 180W HEATER ELEMENT – LONG BENCH HEATER 180W HEATER ELEMENT – SHORT BENCH HEATER STEREO SHELF	SAP2428	1
15	25 AMP OVERCURRENT PROTECTOR	SAP2530	1
16,17	180W HEATER ELEMENT – LONG BENCH HEATER	SAP2419	1
16,17	180W HEATER ELEMENT – SHORT BENCH HEATER	SAP2419	1
18	STEREO SHELF	SAP30124	1
19	AM/FM CD PLAYER with MP3 INPUT	SAP24085	1
20	OXYGEN IONIZER	SAP2409	1
21	BACKREST	SAP3010	4
22	180W HEATER ELEMENT – FLOOR HEATER	SAP2419	1
22	80W HEATER ELEMENT – FLOOR HEATER	SAP2420	1
23	DOOR HANDLE	SAP3011	1 SET
24	EXTERIOR LIGHT BULB	SAP2404	2
24,27	LIGHT HOUSING	SAP2606	6 2 1
25 26	DOOR HINGE COLOR THERAPY CONTROL PANEL	SAP24154 SAP3112	2
26	COLOR THERAPY CONTROL PANEL	SAP3016	1
20 27	INTERIOR LIGHT BULB	SAP2404	4
28	COLOR THERAPY LIGHT	SAP2410	1
29,39	SPEAKER	SAP2416	2
30	THERMOSTAT WIRE	SAP25314	1
31	LONG BENCH SEAT	SAP3052	1
32	LONG BENCH HEATER PANEL	SAP30534	1
32	SHORT BENCH HEATER PANEL	SAP30554	1
33	MAGAZINE RACK	SAP3014	1
34	CUP HOLDER	SAP3013	2
35	DOUBLE TOWEL HOOK	SAP3015	1
36	MAIN POWER CABLE	SAP2704	1
37	2" (50mm) SCREW	SAP2411	6
37	1-1/2" (40mm) SCREW	SAP2411	10
37	1-1/8" (30mm) SCREW	SAP2411	8
37	3/4" (20mm) SCREW	SAP2411	35
38	SHORT BENCH SEAT	SAP3054	1
	BUCKLE WOODEN POWER CABLE COVER	SAP2607 SAP3128	9
	COLOR THERAPY CONTROL PANEL 4 PRONG WIRE	SAP3128 SAP2532	1
	COLOR THERAPY CONTROL PANEL 4 PRONG WIRE COLOR THERAPY CONTROL PANEL 5 PRONG WIRE	SAP2532 SAP2533	1 1
	CONTROL PANEL WIRE (SHORT)	SAP2535 SAP2536	1
	CONTROL PANEL WIRE (SHORT)	SAP25361	1
	CIRCUIT BOARD TO POWER SUPPLY BOX WIRE		1
	UNGULI DUARD TO FOWER SUFFLY BUX WIRE	SAP24281	I



Rev. 5/16

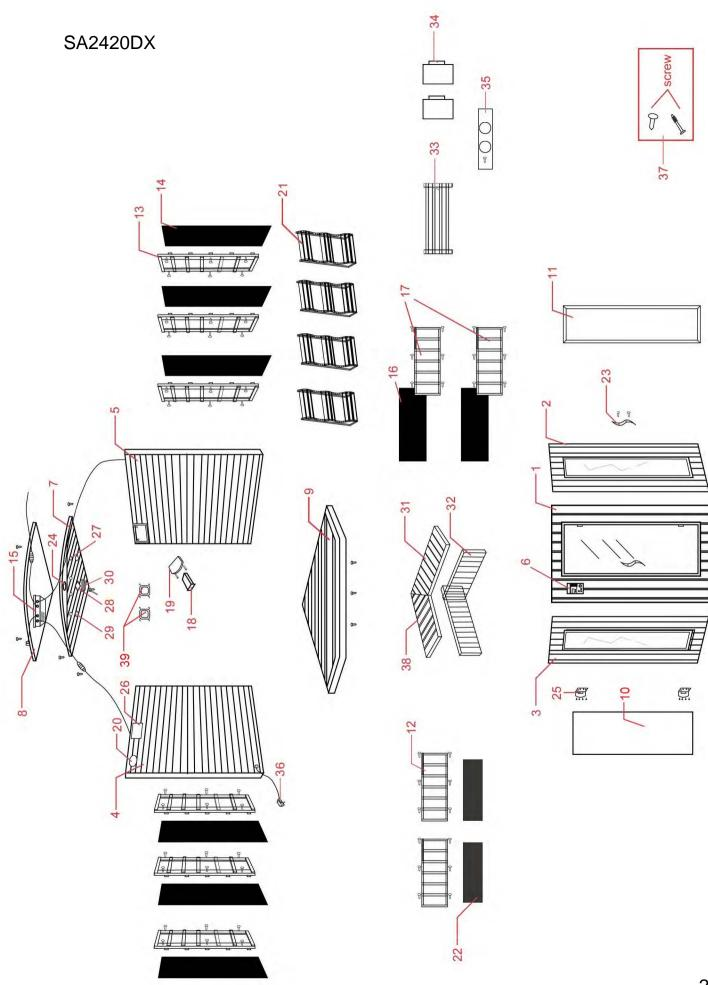
SA2412DX THREE-PERSON HEMLOCK CORNER SAUNA

REF. #	DESCRIPTION	PART NUMBER	QTY.
1	FRONT PANEL with GLASS DOOR	SAP31134	1
2	RIGHT PANEL	SAP31164	1
3	LEFT PANEL	SAP31144	1
	LEFT BACK PANEL	SAP31154	1
5	RIGHT BACK PANEL	SAP31174	1
4 5 6	CONTROL PANEL	SAP2406	1
7	ROOF	SAP31185	1
8	ROOF COVER	SAP3026	1
9	FLOOR	SAP3119	1
10	GLASS DOOR	SAP24574	1
10	GLASS CLIP - METAL	SAP2537	2
10	DOOR MAGNET	SAP25371	2
12	FLOOR HEATER	SAP3120	2 1 2 2
13,14	330W HEATER ELEMENT – LEFT BACK PANEL	SAP2418	2
13,14	330W HEATER ELEMENT – RIGHT BACK PANEL	SAP2418	2
15	POWER SUPPLY BOX	SAP24071	1
15	POWER SUPPLY RECEPTACLE	SAP24073	1
15	HEATER CIRCUIT BOARD	SAP2428	1
15	25 AMP OVERCURRENT PROTECTOR	SAP2530	1
16,17	180W HEATER ELEMENT – LONG BENCH HEATER	SAP2419	1
16,17	180W HEATER ELEMENT – SHORT BENCH HEATER	SAP2419	1
18	STEREO SHELF	SAP24024	1
19	AM/FM CD PLAYER with MP3 INPUT	SAP24085	1
20	OXYGEN IONIZER	SAP2409	1
21	BACKREST	SAP2412	3
22	80W HEATER ELEMENT – FLOOR HEATER	SAP2420	1
23	DOOR HANDLE	SAP2413	1 SET
24	EXTERIOR LIGHT BULB	SAP2404	2
24,27	LIGHT HOUSING	SAP2606	6
25	DOOR HINGE	SAP24154	2
26	COLOR THERAPY CONTROL PANEL	SAP2427	1
26	COLOR THERAPY CONTROL PANEL FRAME	SAP2417	1
27	INTERIOR LIGHT BULB	SAP2404	4
28	COLOR THERAPY LIGHT	SAP2410	1
29,39	SPEAKER	SAP2416	2
30	THERMOSTAT WIRE	SAP25314	1
31	LONG BENCH SEAT	SAP3121	1
32	LONG BENCH HEATER PANEL	SAP31224	1
32	SHORT BENCH HEATER PANEL	SAP31244	1
33	MAGAZINE RACK	SAP2414	1
34	CUP HOLDER	SAP2444	2
35	DOUBLE TOWEL HOOK	SAP2460	1
36		SAP2704	1
37	2" (50mm) SCREW	SAP2411	6
37	1-1/2" (40mm) SCREW	SAP2411	10
37	1-1/8" (30mm) SCREW	SAP2411	8
37	3/4" (20mm) SCREW	SAP2411	35
38	SHORT BENCH SEAT	SAP3123	1
		SAP2607	9
	WOODEN POWER CABLE COVER	SAP3128	1
	COLOR THERAPY CONTROL PANEL 4 PRONG WIRE		1
	COLOR THERAPY CONTROL PANEL 5 PRONG WIRE CONTROL PANEL WIRE (SHORT)	SAP2533 SAP2536	1
	CONTROL PANEL WIRE (SHORT) CONTROL PANEL WIRE (LONG)	SAP25361	1
	CIRCUIT BOARD TO POWER SUPPLY BOX WIRE	SAP25501 SAP24281	1
	UNCON DUAND TO FOURIN SUFFLI DUA WIRE	UNF 2420 1	I



SA2420DX FOUR-PERSON HEMLOCK CORNER SAUNA

REF. #	DESCRIPTION	PART NUMBER	QTY.
1	FRONT PANEL with GLASS DOOR	SAP31004	1
2	RIGHT PANEL	SAP31034	1
3	LEFT PANEL	SAP31014	1
4	LEFT BACK PANEL	SAP31024	1
5 6	RIGHT BACK PANEL	SAP31044	1
6	CONTROL PANEL	SAP2406	1
7	ROOF	SAP31055	1
8	ROOF COVER	SAP3049	1
9	FLOOR	SAP3106	1
10	GLASS DOOR	SAP24574	1
10	GLASS CLIP - METAL	SAP2537	2 2
10		SAP25371	
12 13,14	FLOOR HEATER	SAP3107	1 1
	300W HEATER ELEMENT – LEFT BACK PANEL – MIDDLE 225W HEATER ELEMENT – LEFT BACK PANEL	SAP2422 SAP2421	2
	300W HEATER ELEMENT – RIGHT BACK PANEL – MIDDLE		1
13,14	225W HEATER ELEMENT – RIGHT BACK PANEL – MIDDLE	SAP2422 SAP2421	2
15, 14	POWER SUPPLY BOX	SAP24071	1
15	POWER SUPPLY RECEPTACLE	SAP24073	1
	HEATER CIRCUIT BOARD	SAP2428	1
	25 AMP OVERCURRENT PROTECTOR	SAP2530	1
16,17	180W HEATER ELEMENT – LONG BENCH HEATER	SAP2419	1
16,17	180W HEATER ELEMENT – SHORT BENCH HEATER	SAP2419	1
18	STEREO SHELF	SAP24024	1
19	AM/FM CD PLAYER with MP3 INPUT	SAP24085	1
20	OXYGEN IONIZER	SAP2409	1
21	BACKREST	SAP2412	4
22	180W HEATER ELEMENT – FLOOR HEATER	SAP2419	1
22	80W HEATER ELEMENT – FLOOR HEATER	SAP2420	1
23	DOOR HANDLE	SAP2413	1 SET
24	EXTERIOR LIGHT BULB	SAP2404	2
24,27	LIGHT HOUSING	SAP2606	6 2
25	DOOR HINGE	SAP24154	
26	COLOR THERAPY CONTROL PANEL	SAP2427	1
26	COLOR THERAPY CONTROL PANEL FRAME	SAP2417	1
27		SAP2404	4
28	COLOR THERAPY LIGHT	SAP2410	1 2
29,39 30	SPEAKER THERMOSTAT WIRE	SAP2416 SAP25314	
30	LONG BENCH SEAT	SAP25314 SAP3108	1
32	LONG BENCH HEATER PANEL	SAP31094	1
32	SHORT BENCH HEATER PANEL	SAP31094 SAP31114	1
33	MAGAZINE RACK	SAP2414	1
34	CUP HOLDER	SAP2444	2
35	DOUBLE TOWEL HOOK	SAP2460	1
36	MAIN POWER CABLE	SAP2704	1
37	2" (50mm) SCREW	SAP2411	6
37	1-1/2" (40mm) SCREW	SAP2411	10
37	1-1/8" (30mm) SCREW	SAP2411	8
37	3/4" (20mm) ŚCREW	SAP2411	35
38	SHORT BENCH SEAT	SAP3110	1
	BUCKLE	SAP2607	9
	WOODEN POWER CABLE COVER	SAP3128	1
	COLOR THERAPY CONTROL PANEL 4 PRONG WIRE	SAP2532	1
	COLOR THERAPY CONTROL PANEL 5 PRONG WIRE	SAP2533	1
	CONTROL PANEL WIRE (SHORT)	SAP2536	1
	CONTROL PANEL WIRE (LONG)	SAP25361	1
	CIRCUIT BOARD TO POWER SUPPLY BOX WIRE	SAP24281	1



SAUNA WARRANTY REGISTRATION CARD

1. This sauna has a 7-Year Limited Warranty against defects in materials and workmanship from date of purchase. To receive the warranty, the card below must be filled out completely and returned within thirty (30) days from date of purchase. This 7-Year Limited Warranty covers the wood structure*. Heating elements and all electronics are covered by a 5-Year Limited Warranty. The radio/CD player (if included with your sauna) is covered by a limited 1-Year Warranty. The light bulbs are covered for 90 days.

2. This product is intended to be utilized for **private, non-commercial use**. Blue Wave Products sauna must be used as directed in the Product Operation Manual. Utilization of *non*-Blue Wave replacement parts or repairs which are not done by or under the direction of Blue Wave Products, Inc. shall also void any warranties/guarantees, expressed or implied.

3. This warranty does **not** cover defects or damage due to improper installation, alteration, accident, installation of unauthorized parts or any other event beyond the control of the Blue Wave Products. Defects or damage resulting from misuse, abuse or negligence will void this warranty. This warranty does **not** cover scratching or damage that may result from normal usage.

4. Please notify Blue Wave Products in advance of any sauna warranty claim prior to shipping the sauna back. Contact our warranty claim department at warranty@splashnetxpress.com. This warranty becomes valid at time of purchase and terminates either by specified time frame listed above, owner transfer, or relocation.

5. This warranty is nontransferable and is expressly limited to the repair or replacement of the defective product. During the warranty period, Blue Wave Products shall repair or replace defective parts at no cost to the purchaser. Shipping charges and insurance are **not** covered and are the responsibility of the purchaser. Labor charges and related expenses for removal, installation or replacement of the product or components are **not** covered under this warranty.

6. If the warranty claim department determines that the item must be returned, it must be returned with freight prepaid and a receipt showing date of purchase, purchase price, and the dealer from which the sauna was purchased. **No warranty claim will be honored without a receipt.**

7. Warranty claims will only be resolved with the repair of the current product, or shipment of a replacement product or parts at the sole discretion of Blue Wave Products. NO REFUNDS will be given.

8. Blue Wave Products reserves the right to make substitutions to warranty claims if parts are unavailable or obsolete.

9. Blue Wave Products shall **not** be liable for loss of use of the product or other consequential or incidental costs, expenses or damages incurred by the consumer of any other use. The user assumes all risk of injury resulting from the use of this product.

10. Improper installation, misuse or damages resulting from acts of nature will render this warranty null and void.

-----×

11. This warranty is in lieu of all other warranties expressed or implied and no responsibility is assumed for future damage due to misuse. This sauna is intended for **INDOOR USE ONLY** – outdoor installation of the sauna **WILL VOID THE WARRANTY**. Additional actions that will void the warranty are: Use of lacquer or paints on any part of the sauna, placing sauna on non-approved surface, and outdoor applications.

*Surface cracks are NOT considered defects in material or workmanship, as they are normal characteristics of all wood. This includes minor cracks due to wood expansion and contraction. Note: since the wood used in construction has been kiln dried, a certain amount of expansion and contraction is expected in the wood within a sauna environment. Also, over time the sauna wood may darken or change color tones. This color change is considered normal aging and is not covered under warranty.

To send in this w	arranty card:	
Fill out below, detach and mail		
to the following address:		
	Detach Here	

BLUE WAVE PRODUCTS 1745 Wallace Ave. Suite B St. Charles, IL 60174 For further warranty information or inquiries, please call 800-759-0977

Detach Here

SAUNA WARRANTY REGISTRATION FORM

Date Purchased://	
Name:	
Address:	
City/State/Zip:	
	Email:
Purchased from:	
ItemNumber:	_PurchasePrice:

To ensure product warranty, complete all information and mail this card within 30 days of purchase.