MILLENNIUM 8

 $71 \frac{1}{2} \times 71 \frac{1}{2} \times 33 \frac{1}{4}$ inches



Overflow located underneath fill spout



FEATURES

- Dual hydrotherapy bath with independent bathing zones
- Raised seating
- Sculpted armrests
- Molded footrests
- Two extra-soft magnetic comfort pillows
- Adjusta-level metal base
- Slip resistant floor
- Premium cast acrylic surface
- Limited lifetime warranty

COLOR & TRIM OPTIONS

Stock	Upgraded	Premium
White	Biscuit	Black Sterling Silver



AVAILABLE SYSTEMS

AIR-WHIRLPOOL COMBINATION

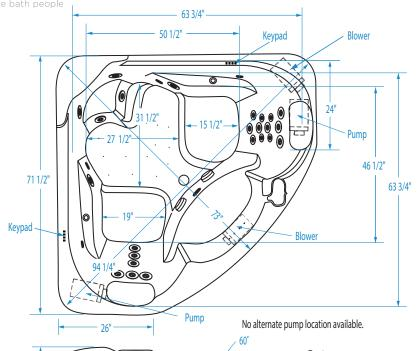


- 24 hydrotherapy jets
 - 12-jet heated-air shiatsu back massage system
 - Elbow and wrist jets
 - Knee and foot jets
 - Back massage jets
- 2 independent pumps (one for each bathing zone)
- 1.5kW inline maintenance heater

- High intensity LED chromatherapy lights (3)
- In-floor illusion air injectors
- Variable speed heated-air blower with wave and pulse modes
- Air system purge and dry cycle
- Floating remote control





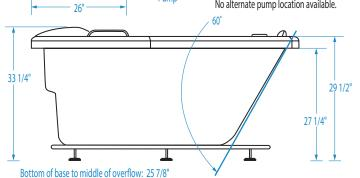


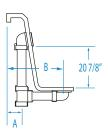
MILLENNIUM 8

71 ½ x 71 ½ x 33 ¼ inches



This unit has a 3/4" female waterfall fill spout connection.





Type and Model #	Material	Jets	Pump	Air System	Blower	Heater	Controls	Drain	Pkg. Wt.
Air-Whirlpool #AIMIL7272	Cast Acrylic	24	102 GPM (2)	Injector	Variable speed (2)	1.5 kw Inline	Electronic	Center	862

DIMENSIONS inches

Width	Depth	Height	Skirt
Overall / Net	Overall / Net	Overall / Net	Height
71 1/2)	711/2	33 1/4)	-

INTERIOR BATHING WELL inches

Capacity to	Min. Operating Capacity	WIDTH @ centerline		DEPTH @ centerline	
gal (ltr)	gal (ltr)	Тор	Bottom	Тор	Bottom
192	170	63 ¾	50 ½	63 ¾	46 1/2

PLUMBING DIMENSIONS inches (mm)

А	В	Drain Diameter / Clearance
6 1/5	41	2/3½

NOTES:

1) Where applicable, utilize cut-out templates packed with unit for deck cutouts.

2) 16 x 16 minimum access required at pump/blower location(s).

ELECTRICAL DATA

Component	Specification	Requirement
Electronic Control Package		(2) 240V; 15AMP w/ GFCI; 4-Wire w/ Dedicated Neutral

Rev. 07.23.18