
### **Prep Uncoated Wood or Concrete\***







Clean with wood cleaner such as No. 63 All-In-One Wood Cleaner



Rinse and allow wood to dry completely prior to applying coating

## **Apply ADVANCED DECKOVER Coating\***




**Prefill cracks** 

\*See product label for more details



Apply 1st coat at 75 sq. ft. per gallon



Apply 2nd coat at 75 sq. ft. per gallon

#### **Project Checklist**

- 1/2" Nap Roller Cover (for Smooth & Textured DECKOVER)
- Extra Textured Roller Cover (for Extra Textured finish)
- Painter's Tape
- Roller Frame & Extension Pole
- Stir Stick & Paint Tray

- Drop Cloth
- Nylon/Polyester Brush
- Protective Equipment (gloves, goggles, etc.)
- Plastic Watering Can
- Stiff Bristle Brush

- Hose or Pressure Washer
- Wood or Concrete Cleaners
- Concrete Surfaces: Paint Stripper to Remove Failing Coating (if necessary)
- Wood Surfaces: Stripper such as BEHR PREMIUM® Wood Stain & Finish Stripper to Remove Failing Coating (if necessary)

Cover Photo Deck (top left) - Dark Walnut PFC-25, Deck (bottom left) - Cape Cod Gray SC-365, Dancing (bottom right) - Redwood SC-330





Have a coating or product question? Visit behr.com or call 1-800-854-0133 Ext. 2 (U.S.).





**REV. 12/18** 



©2018 Behr Process Corporation • 1801 St. Andrew Place • Santa Ana, CA 92705 U.S.A.

C-DECK-OVER Item No. 50003180






# ADVANCED DECKOVER®

RESURFACES PROPERLY PREPARED WEATHERED WOOD AND CONCRETE

Smooth Finish
Textured or Extra Textured Finish



# **ADVANCED DECKOVER®** Resurfaces Properly Prepared Weathered Wood and Concrete



- Creates a Smooth, waterproofing finish
- Conceals splinters & cracks up to 1/4"



- Creates a **Textured**, waterproofing finish
- For Extra Textured finish, use Extra Textured Roller Cover

