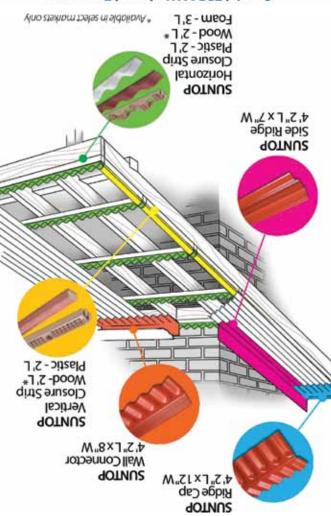


Special EPDM Washered Fasteners



Complete Your Project Accessories to Note: 26" panel covers 24" with 1 corrugation overlap.

7.71×M "97 · 7.8×M "97 ·

2 Standard Sizes


Transmission Mo Light Rain Forest Green



Transmission Mo Light Castle Gray



noissimsnaT Mo Light Sedona Brick



Opaque Colors

Available in Three



- Environmentally friendly material
 - Good thermal insulation
- Wide service temperature range
 - Bright and long-life colors
- (gnibned bloo) gnñoor bevruo seldena
 - Rust free
 - Lightweight and easy to install
 - Impact and UV resistant

Features and Benefits:

yearly temperature range. range beyond any environmental lightweight, with a service temperature combines rigidity, impact resistance and low-density polycarbonate sheet. SUNTOP breakthrough that yields a foamed, based on an in-house technological SUNTOP is a unique Palram product

Performance and Durability. The Ultimate In

этононтэхүөд рэшоод р<mark>атвалло</mark>



SUNTOP

The Ultimate In Performance and Durability.

	Feature	SUNTOP	METAL	
	Thermal Insulation	Good	Poor	
	Weight	Light	Heavy	
	Handling & Installation	Easy Requires ordinary tools	Difficult Requires special tools	
	Long Term Corrosion/ Rust Resistance	Will Not Corrode, Rust, Peel or Tear	Corrodes & Rusts	
	Impact Resistance	Good	Limited, will dent	
	Hail/Wind Resistance	Good	Good	
	Warranty	10-Year	Limited	

Typical Uses Around The Home & On The Farm

- Car ports
- Deck covers
- Patio covers
- Shade canopies
- Boat deck canopies Awnings
- Fences
- Tool sheds
- Horse arenas
- Firewood storage covers
- Camping canopies
- Out buildings
- Garbage enclosures • Mobile home roofovers
- Stables
- Cabanas

Just a few ideas of what you can do with **SUNTOP Corrugated Panels!**





9735 Commerce Circle • Kutztown, PA 19530 www.PalramAmericas.com

CORRUGATED FOAMED POLYCARBONATE SHEET **10 Year Warranty**

SUNTOP Foamed Polycarbonate Panels

are warranted against fading for a period of 10 years from the purchase date, not to lose more than 5% of their original color (when tested in accordance with ASTM E-308). The above warranties shall apply only if the panels are installed used and maintained in accordance with Palram


recommendations and specifications. See complete warranty, available from Palram Americas, for details.

Distributed by:

SUNTOP

Corrugated Foamed Polycarbonate Sheet

PALRAM







Before You Begin

Make sure the color of all panels match. Be sure Panel and Horizontal Closure Support Strip fit together... SUNTOP Polycarbonate Panels are round. Snow, wind and weather loads should be considered when designing the slope degree of your structure (Min. 1½" in 12"). Before installation, check local building codes for relevant specifications and recommendations. Follow local codes at all times.

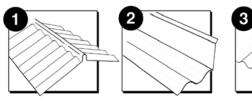
TRANSPORTATION, handling and storage: For outdoor storage, cover securely with a white opaque polyethylene sheet to avoid solar heat gain between the panels. Penetration of water between the sheets in storage will accentuate this heat gain. Therefore it is recommended to store the panels indoors. Panels will withstand heat when properly installed and ventilated. Store the panels stacked evenly on a horizontal flat surface with longer lengths on the bottom. Do not stack other items on top of panels. If panels are not stacked directly on floor, be sure to support evenly.

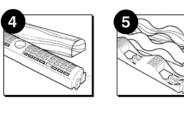
LOAD SUPPORT	Pounds per Sq. Ft.	25 psf	30 psf	40 psf
TABLE	Suntuf Purlin Spacing	24"	16"	12"

FLEXIBLE ENOUGH FOR CURVED STRUCTURES: SUNTOP panels may be used in curved applications, as long as the radius of the curve is not less than 20 feet.

SUNTOP ACCESSORIES

- 1. SUNTOP Ridge Cap Flashing 4' 2" L x 12" W
- 2. SUNTOP Side Ridge Flashing 4' 2" L x 7" W
- 3. SUNTOP Wall Connector Flashing 4' 2" L x 8" W
- SUNTOP Vertical Closure Strip Plastic - 7/8" H x 1-3/16" W x 24" L Wood - 7/8" H x 1-3/16" W x 24" L*
 SUNTUF Horizontal Closure Strip
- Plastic 3/4" H x 7/8" W x 24" L Foam - 3/4" H x 7/8" W x 36" L Wood - 3/4" H x 7/8" W x 24" L*
- 6. Special EPDM Washered Fasteners*Available in select markets only.



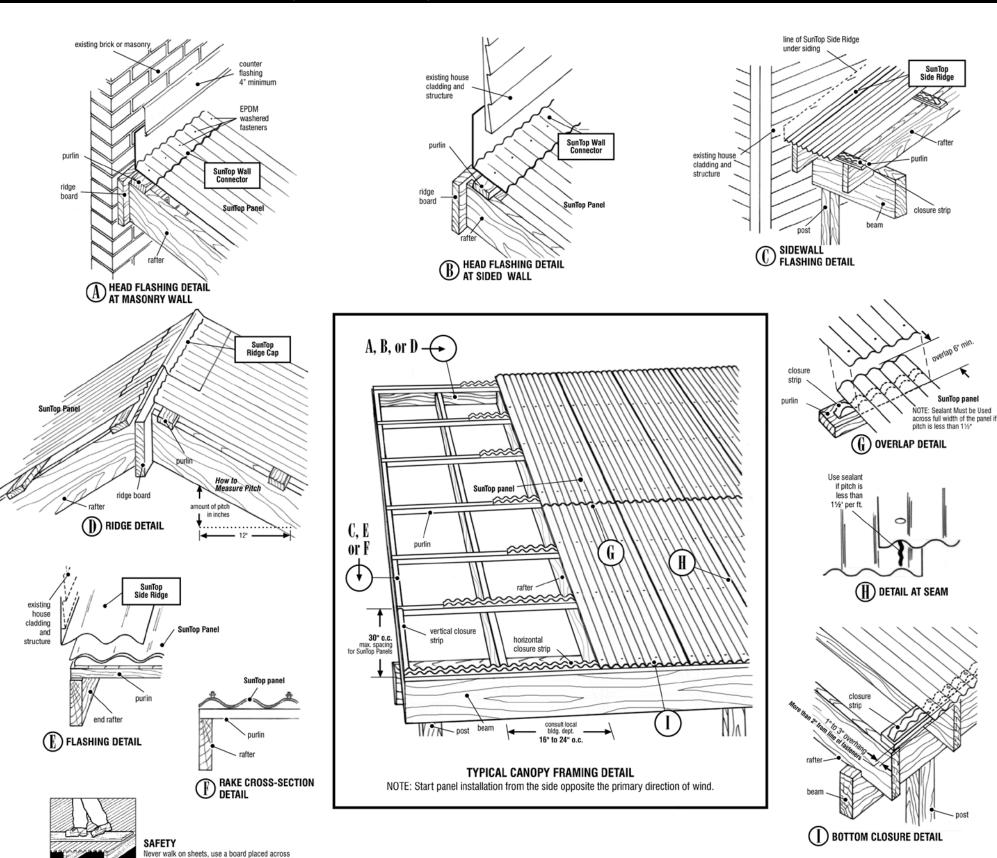




See information below

BE SURE TO CAREFULLY READ ALL INSTRUCTIONS

Installation details for a typical canopy structure



INSTALLATION NOTES:

Install panels with the label side facing toward the sky (sheet corrugations at each end will face down).

at least 3 rafters to spread the load.

To Cut Panels: Use either a circular saw with a plywood blade reversed. Support the sheets to avoid vibration and cut at slow speed. Up to five panels can be cut with a

Pitch: This is the amount of height in inches the rafter rises over a 12" run. Minimum slope is 1½" in 12" (see figure D). Never install panels on flat roofs.

Purlins/Cross Supports: Cross supports (purlins) must be no more than 30" apart. Cross Supports should be at least 2" \times 2" lumber.

Closure Strips: Made from either plastic, wood or foam, corrugated horizontal closure strips are required. They are used horizontally under the panels as fastener supports. Wood or plastic corrugated horizontal Closure Strips are recommended. Wood or plastic vertical Closure Strips are recommended for finishing the outside edges.

Fasteners: Use Palram Special EPDM Washered fasteners only. NEVER use nails. Predrill all fastener holes with a 3/16" drill bit to accommodate for the thermal movement of the panel. Failure to accommodate thermal movement will cause buckling of the sheet. Attach fasteners on the crown of every other rib in the horizontal direction. In high wind areas, fasten on the crown of every rib. Use 2" fasteners for all roof applications. DO NOT Overtighten Fasteners causing the rubber washer to compress.

TIP: Tighten all fasteners until they are "snug". If the black EPDM washer becomes deformed, the fastener is too tight!

Sealants: For Suntuf sheets, it is recommended you use any sealant adhesive that is recommended for polycarbonate materials (see figure H).

Care And Maintenance: Avoid contact with chemicals, paints, adhesives or other synthetic materials that are incompatible with polycarbonate. Never use glass cleaners with ammonia, or ammonia based products. Clean with lukewarm soapy solution using a soft cloth or sponge. Do not use abrasive brushes as these will mark the surface, as these will mark the surface.



Inasmuch as Palram Americas has no control over the use (and/or Installation method) to which others may put this material, it does not guarantee that the same results as those described herein will be obtained. Each user of the material should make their own test to determine the suitability of the material for their own particular use. In the event of a warranty claim for product failure, Palram Americas reserves the right to inspect any or all of the sheets involved and the installation site itself while the sheets are still in their original position and have not been removed or moved or altered in any way. For a complete copy of the SUNTUF Polycarbonate Warranty, contact Palram at 1-800-999-9459 or visit us on line at www.PalramAmericas.com.