

# BUNK IN A BOX WOOD TWIN OVER TWIN BUNK BED

Item No. 110510/110511/110512/110513

HILLSDALE

KIDS & TEEN

SAFETY

FIRSTI




- I. Follow the information on the warnings appearing on the upper Bunk end structure and on the carton. Do not remove warning label from bed.
- N entrapment or falls. Always use the recommended size mattress or mattress support, or both, to help prevent
- Surface of mattress must be at least 5 inches (127mm) below the upper edge of guardrails
- Do not allow children under 6 years of age to use the upper Bunk
- 0 4 D O Prohibit more than one person on the upper Bunk.
- Periodically, check and ensure that the guardrail, ladder, and other components are in their proper position, free from damage, and that all connectors are tight
- 7. Do not allow horseplay on or under the bed and prohibit jumping on the bed
- <u>o</u> Always use the ladder for entering and leaving the upper Bunk.
- <u>9</u> Do not use substitute parts. Contact the manufacturer or dealer for replacement parts
- 10. Use of a nightlight may provide added safety precaution for a child using the upper Bunk.
- 11. Always use guardrails on both long sides of the upper Bunk. If bunk bed will be placed next to the wall, the guardrail that runs the full length of the bed should be placed against the wall to prevent
- entrapment between the bed and wall
- The use of water or sleep flotation mattresses is prohibited
- 12. The use of water or sleep indumination management. 13. Keep these instructions for future reference.

### STRANGULATION HAZARD

including, but not limited to, hooks, belts and jump ropes Never attach or hang items to any part of the bunk bed that are not designed for use with the bed;

### SIZE OF MATTRESS AND FOUNDATION

Ensure thickness of mattress does not exceed 8 inches and the mattress is at Use only mattress which is 75 inches long and 38 ½ inches wide on lower Bunk. Use only mattress which is 75 inches long and 38 % inches wide on upper Bunk least 5 inches below upper edge of guardrails

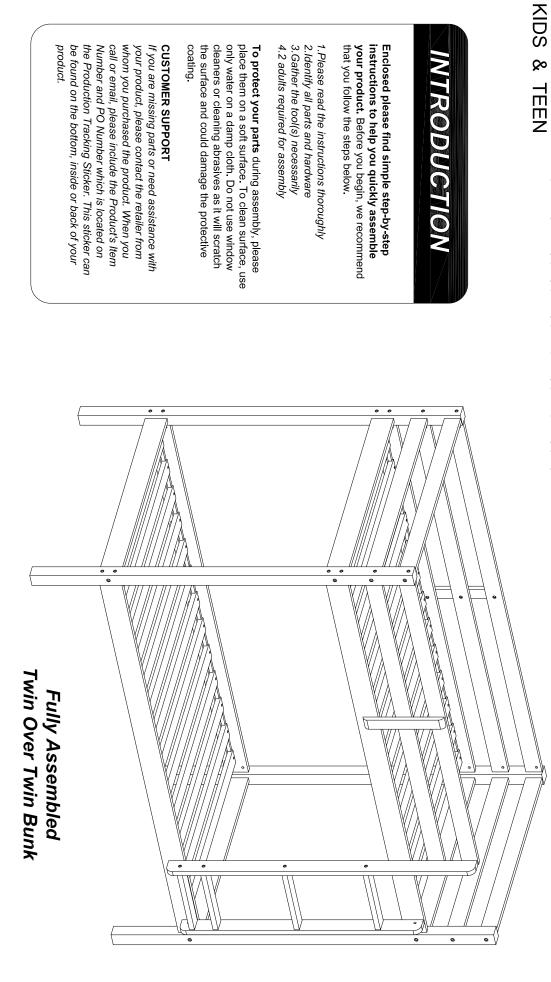




## BUNK IN A BOX WOOD TWIN OVER TWIN BUNK BED

Item No. 110510 /110511 /110512 /110513

HILLSDALE



HARDWARE FOR TWIN TWIN

### HILLSDALE KIDS & TEEN PARTS LIST

### 0 0 0 0 0 0 Ø . .... Under FRONT Side Rail X 1 Upper FRONT Side Rail X 1 Upper BACK Side Rail And And and Leg Front (LEFT) Leg Front (RIGHT) Leg Back (RIGHT) Bed End RAIL (1) X 4 Leg Back (LEFT) X 1 Bed End Rall (2) PARTS IDENTIFICATION × × 2 × 4 ×1 8 0 8 O 8 internet Vertical Support Guardrail X 2 Under BACK Side Rail X 1 Ladder Slat (RIGHT) X 1 Ladder Slat (LEFT) X 1 Fught of Stairs X **4** Short Guardrall X 2 Long Guardrail X 2 Slat X 26 Other Tools Required (Not Included) .Flathead Screwdriver .Phillips Screwdriver $\mathbf{+}$ $\bigcirc$ 6 For **BUNK** assembly $\odot$ 6 6 muuuu ۲ ()) ()) **CONTRACTOR**

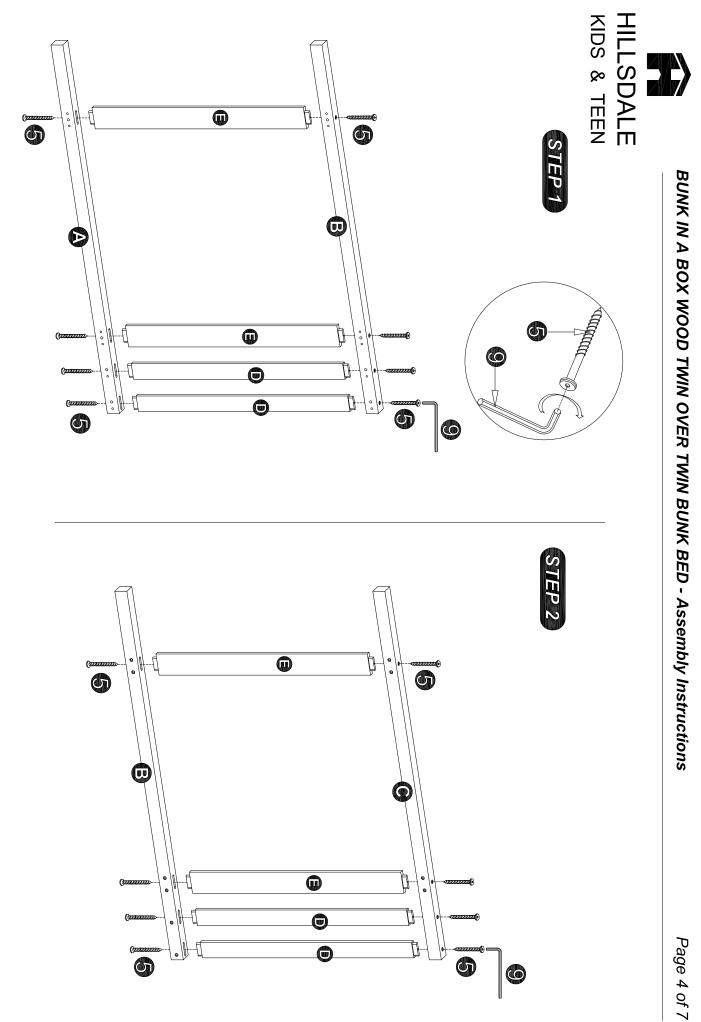
Ø10 x 40mm Wood Dowels Ø4x30mm Wood Screws X 52 Ø7x50mm Boulon Ø7x80mm Boulon Ø6x30mm Bolts X 6 Ø6x90mm Bolts X 22 Ø6x50mm Bolts Allen Wrench Barrel Nuts X **28**  $\times 46$ × 16  $\times 6$ × 8  $\times$ 

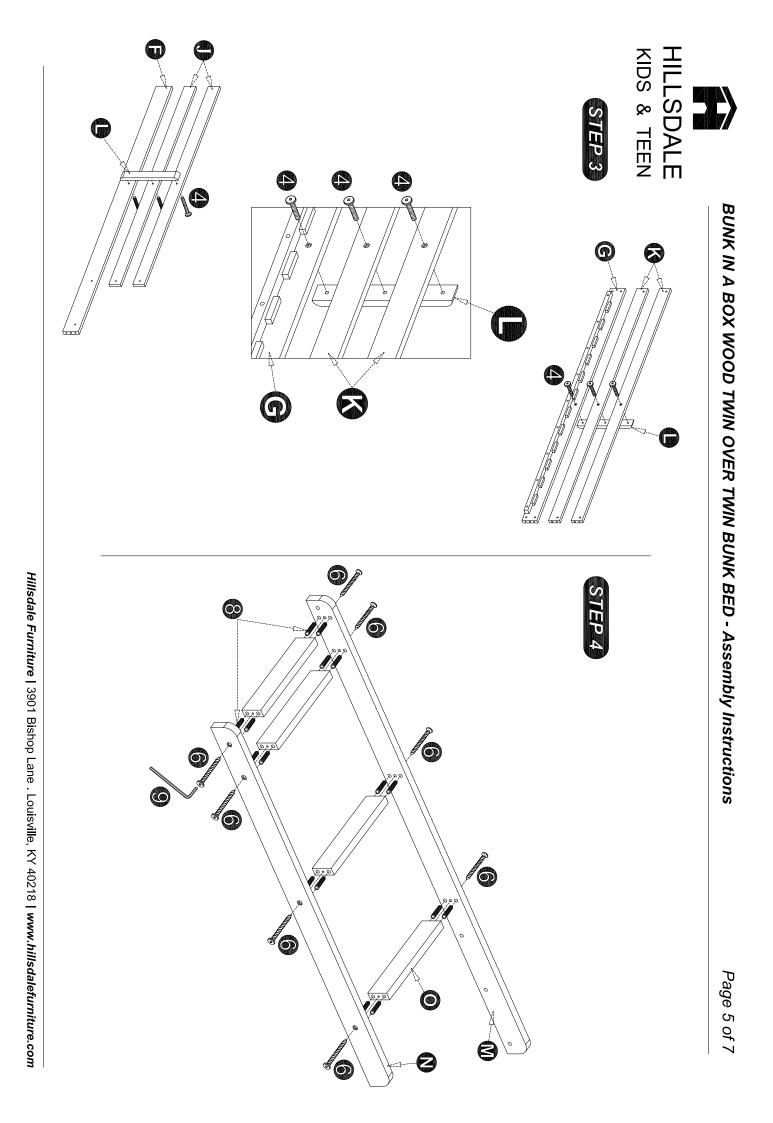
Hillsdale Furniture | 3901 Bishop Lane . Louisville, KY 40218 | www.hillsdalefurniture.com

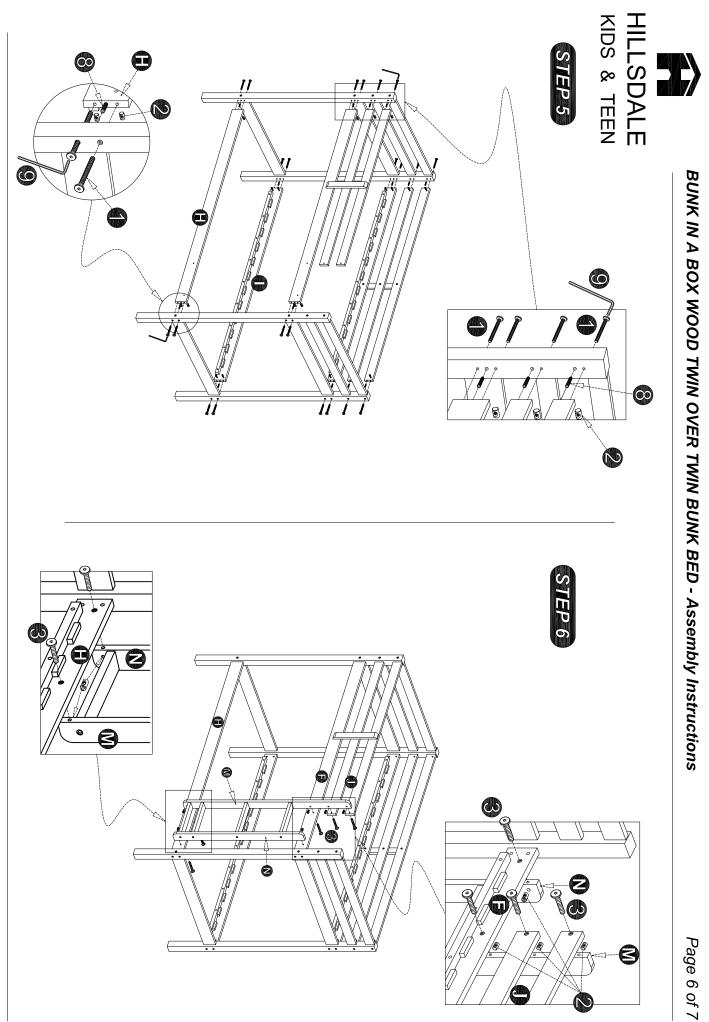
go to Page 4

For **BUNK** assembly

go to Page 4







Hillsdale Furniture | 3901 Bishop Lane . Louisville, KY 40218 | www.hillsdalefurniture.com

