

Heavy Duty Safety Switch Type VBII, 30 Amp, Type 4X (Stainless Steel)

Standards and Ratings

- UL Listed under file #E4776
- Meets UL98 for switches and UL 50 for enclosures
- Meets NEMA Standard KS-1 for enclosed switches
- Meets NEC wire bending space requirements
- Rated 10,000 AIC with Class H fuses or 200,000 AIC with Class R and J fuses
- Rated 100,000 AIC at 600Vdc with Class R or J fuses
- I²t rated (Amps² x Seconds = 50,000)
- 12X overload current rating exceeds 10X industry standard

• Suitable for use as service entrance equipment

Features

- Quick-make and break switching action
- Double break visible blade design
- Highly visible ON/OFF indication
- Rugged installer friendly enclosure design
- Modular design allows quick and easy replacement of parts
- Front removable lugs which can easily be converted to copper body or compression type lugs
- Defeatable dual cover interlock

General Information

Catalog			Shipping	
Number	Volts	Description	Weight (lbs.)	
HF221S	240	2 Pole, 2 Wire, Fusible	13	
HF321S	240	3 Pole, 3 Wire, Fusible	14	
HF321SS ⁵	240	3 Pole, 3 Wire, Fusible	14	
HF261S	600	2 Pole, 2 Wire, Fusible	15	
HF361S _	600	3 Pole, 3 Wire, Fusible	15	
HF361SS ⁵	600	3 Pole, 3 Wire, Fusible	15	

Horsepower Ratings 1 2 - 240 Volts

Catalog	1 Phase, 240V AC		3 Phase, 240V AC		250V	
Number	Std	Max	Std	Max	DC	
HF221S	11/2	3	3	71/2	5	
HF321S & HF321SS	1 ½	3	3	71/2	5	

Horsepower Ratings 12 - 600 Volts

Catalog	1 Phase, 480V AC		3 Phase, 600V AC		600V	
Number	Std	Max	Std	Max	DC	
HF261S	_	— ³	_	— ³	15 ,	
HF361S & HF361SS	5	15	7 ½	20	_4	

Mechanical Lug Wire Ranges (60/75°C, Cu/Al)

Description	Wire Range		
Line, Load	#12-6 AWG (AI) or		
Neutral	#14-6 AWG (Cu)		
Ground	#14-4 AWG		

¹ Dual horsepower ratings: Std - applies when non-time delay fuses are installed. Max - applies when time-delay fuses are installed.

Product Specification Sheet HD30.8

Answers for industry.

SIEMENS

² Horsepower ratings listed also apply to Design E motors with no derating.

³ Also rated 7 ½ HP at 480V, 1 phase and 10HP at 600V, 1 phase.

⁴ Also rated 5HP at 250V DC.

⁵ The enclosure of these switches is constructed from 316 grade stainless steel.

Product Specification Sheet #HD30.8 (page 2 of 2)

Accessories

Catalog	
Number	Description
HA161234	One Normally Open and Closed Auxiliary Switches
HA261234	Two Normally Open and Closed Auxiliary Switches
HA361234	Low Voltage Auxiliary Switch
HG61234	Equipment Ground Lug Kit
HG261234	Isolated Equipment Ground Lug Kit
HP61	Fuse Puller (3 per kit)
HN612	Neutral Kit
HR21	240 Volt Class R Fuse Clip Kit (3 fuse clips per kit)
	(HF221S, HF321S)
HR612	600 Volt Class R Fuse Clip Kit (3 fuse clips per kit)
	(HF261S, HF361S)
HLC612	Copper Lug Kit (9 lugs per kit)
HCL612	Compression Lug Neutral Barrier Kit
SSH075	0.75" Type 4/4X Hub
SSH100	1.00" Type 4/4X Hub

Replacement Parts

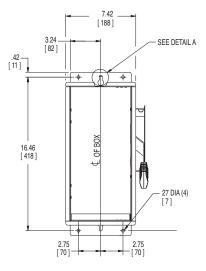
Catalog	
Number	Description
HFB21	240 Volt Line Side Replacement Base (HF221S, HF321S)
HBB21	240 Volt Load Side Replacement Base (HF221S, HF321S)
HFB612	600 Volt Line Side Replacement Base (HF261S, HF361S)
HBB612	600 Volt Load Side Replacement Base (HF261S, HF361S)
HH6123S	Replacement Handle/Handle Guard
HL612	Replacement Lugs (3 lugs per kit)
HM6123S	Replacement Mechanism
1	Replacement Door

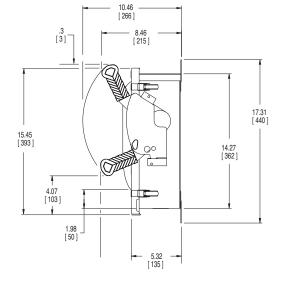
Compression Lugs 2

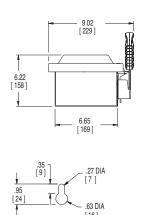
Wire Size	Burndy		Thomas-Betts		Ilsco	
	CU Only	CU/AL	CU Only	CU/AL	CU Only	CU/AL
#14-10				60096		
	YA8C-L BOX		54104	60097 60101	CRA-8	ACL-8
#8	YA8C-L1 BOX		54130	60102	CIVA-0	ACN-8
				61102		
#6				61107		

¹ Place "DOOR" at the end of the switch catalog number.

Dimension Drawing







No knockouts in the enclosures. Dimensions shown in inches and millimeters (). Dimension shown accurate to $\pm \frac{1}{8}$ inch.

	LINE SIDE	LOAD SIDE
	WIRE BEND	WIRE BEND
240V fused	3.02 (77)	5.36 (136)
600V fused	3.02 (77)	2.61 (66)

HF221S, HF321S, HF261S & HF361S Enclosure: 304 Stainless Steel .055 Thick (17 Gauge) HF321SS & HF361SS

DETAIL A

Enclosure: 316 Stainless Steel .055 Thick (17 Gauge)

² If compression lugs are used for the neutral, order compression lug neutral barrier kit HCL612.