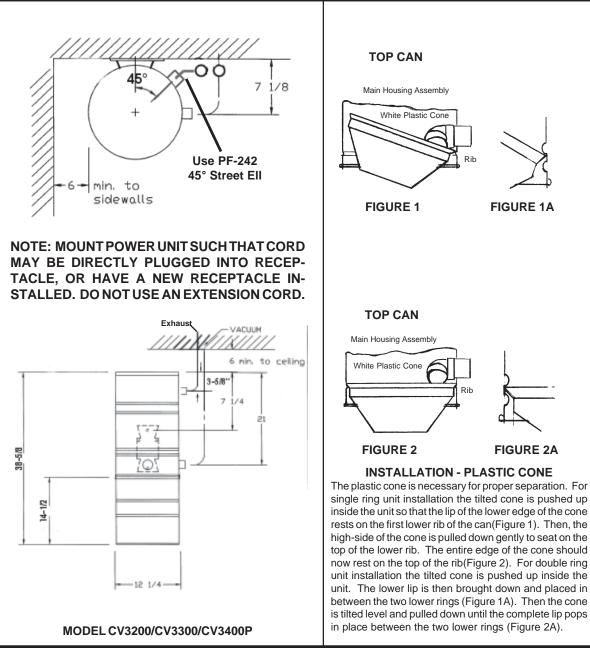
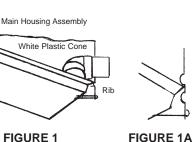
## **TYPICAL INSTALLATION - POWER UNITS**

NOTE: Exhaust should be vented outdoors using 2" tubing - Exhaust air should not be vented into a wall, ceiling or a concealed space of a building. Mount power unit such that cord may be directly plugged into receptacle or have new receptacle installed. DO NOT use an extension cord.





Rih

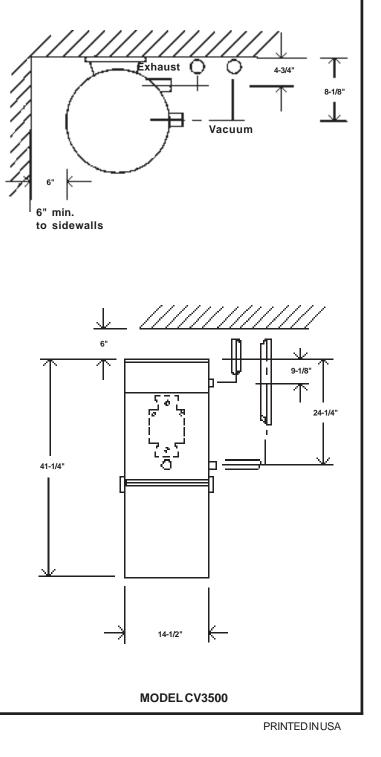
**INSTALLATION - PLASTIC CONE** 

**FIGURE 2A** 



**TOP CAN** 

**TOP CAN** 



## **TYPICAL INSTALLATION - POWER UNITS**

NOTE: Exhaust should be vented outdoors using 2" tubing - Exhaust air should not be vented into a wall, ceiling or a concealed space of a building. Mount power unit such that cord may be directly plugged into receptacle or have new receptacle installed. **DO NOT** use an extension cord.

