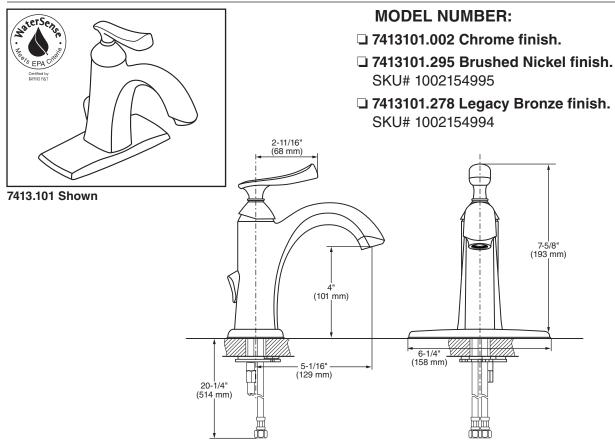


CHATFIELD™ 1-HANDLE MONOBLOCK BATH FAUCET









Effortless elegance, leading-edge style and thoughtful innovation combine to make American Standard faucets and accessories the perfect choice for those who are unwilling to sacrifice style for performance.

GENERAL DESCRIPTION:

Centerset lavatory faucet on 4" centers. 1/4 turn washerless ceramic disc valve cartridge. Durable non-metal water ways. Metal body and metal lever handle. Drain body with 1-1/4 inch (32 mm) tail piece. 1.2 gpm/4.5 L/min. maximum flow rate.

PRODUCT FEATURES:

- Durable Easy to clean.
- Ceramic Disc Valve Cartridge: Assures a lifetime of smooth handle operation and drip-free performance.
- Supply lines included.
- Lead Free: Faucet contains ≤0.25% total lead content by weighted average.
- Choice of Finishes: Chrome, Brushed Nickel or Legacy Bronze.

SUGGESTED SPECIFICATION

1-Handle 4" lavatory faucet shall feature metal spout. Shall also feature 1/4 turn washerless ceramic disc valve cartridge. Shall also feature a non-metal drain body. Fitting shall be American Standard Model # 7413101.002 Model # 7413101.295, SKU# 1002154995. Model # 7413101.278, SKU# 1002154994.

© 2019 AS America, Inc. 1/19

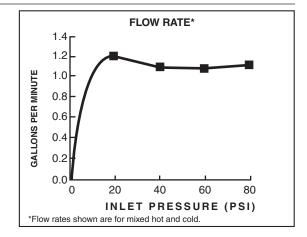


CHATFIELD™ 1-HANDLE MONOBLOCK BATH FAUCET

CODES AND STANDARDS

These products meet or exceed the following codes and standards:

ANSI A117.1 ASME A112.18.1 CSA B125.1 NSF 61/Section 9 NSF 372



Product Number	Description
7413101.002	1-Handle 4" lavatory faucet. Metal lever handle. Pop-up drain. Chrome finish.
7413101.295	1-Handle 4" lavatory faucet. Metal lever handle. Pop-up drain. Brushed Nickel finish. SKU #1002154995.
7413101.278	1-Handle 4" lavatory faucet. Metal lever handle. Pop-up drain. Legacy Bronze finish. SKU #1002154994.



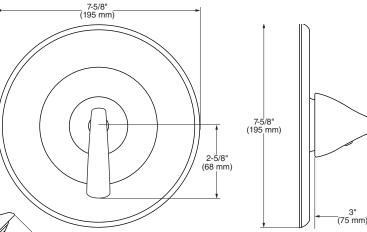


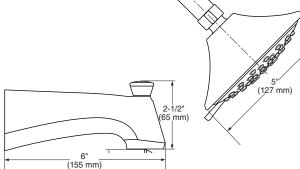
CHATFIELD™ 1 HANDLE TUB/SHOWER WITH 3-FUNCTION SHOWERHEAD



MODEL NUMBER:

- **7413508.002** Chrome finish. SKU# 1001-514-903.
- **7413508.295** Brushed Nickel finish. SKU# 1001-515-028.
- ☐ **7413508.278** Legacy Bronze finish. SKU# 1001-515-033.





Effortless elegance, leading-edge style and thoughtful innovation combine to make American Standard faucets the perfect choice for those who are unwilling to sacrifice style for performance.

GENERAL DESCRIPTION:

Cast brass valve body. Washerless 47 mm ceramic disc valve cartridge with temperature control. Hot limit safety stop. Pressure balancing cartridge maintains constant output temperature in response to changes in relative hot and cold supply pressures. 1/2" female I.P.S. inlets/outlets. Easy clean showerhead has 1.8 gpm/ 6.8 L/min flow restrictor. Metal lever handle. Rough-in plaster guard designed for use as thin-wall mounting adaptor. I.P.S. diverter tub spout.

PRODUCT FEATURES:

- Solid cast brass valve body:
 - Durable, ideal material for prolonged contact with water.
- Ceramic Disc Valve Cartridge:
 - Assures a lifetime of smooth handle operation and drip-free performance.
- Pressure Balancing Valve:
 - Maintains output temperature in response to changes in relative hot and cold supply pressure.
 - Diaphragm system engineered to eliminate cross flow and spool "thumping".
 - Avoids failure due to mineral deposits ideal for use with hard water.
- Adjustable Hot Limit Safety Stop:
 - Limits the amount of hot water allowed to mix with cold.
 - Reduces the risk of accidental scalding.
- Integral Plaster Guard and Mounting Plate:
 - Plaster guard designed to protect valve during installation and to serve as a mounting plate for thin wall installations.







SUGGESTED SPECIFICATION:

Bath/shower fitting shall feature 3-function showerhead with Max. 1.8 gpm (6.8 L/min) Max flow rate. Fitting shall be American Standard Model # 7413508.002, SKU# 1001-514-903. Model # 7413508.295, SKU# 1001-515-028. Model # 7413508.278, SKU# 1001-515-033.

© 2018 AS America Inc. 3/18

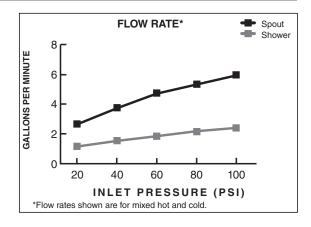


CHATFIELD™ 1 HANDLE TUB/SHOWER WITH 3-FUNCTION SHOWERHEAD

CODES AND STANDARDS

These products meet or exceed the following codes and standards:

ANSI A117.1 ASME A112.18.1 CSA B125.1



Product Number	Description
7413508.002	1-Handle Tub/Shower. Metal lever handle. Ceramic Disc Valve. 3-Function showerhead. Chrome finish. SKU #1001-514-903.
7413508.295	1-Handle Tub/Shower. Metal lever handle. Ceramic Disc Valve. 3-Function showerhead. Brushed Nickel finish. SKU #1001-515-028.
7413508.278	1-Handle Tub/Shower. Metal lever handle. Ceramic Disc Valve. 3-Function showerhead. Legacy Bronze finish. SKU #1001-515-033.

Meets the American Disabilities Act Guidelines

ANSI A117.1 Requirements for the
physically challenged.