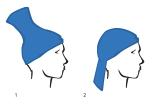
ARCTIC COVE The Essence of Cool.

MULTI WRAP INSTRUCTIONS 10+ WAYS TO WEAR

HEAD WRAP

- 1. Turn Multi-Wrap inside out.
- 2. Stretch Multi-Wrap over head
- 3. Twist the top of the wrap tightly to the head
- 4. Pull excess material down to desired position on the forehead



HAIR SHIELD

1. Stretch Multi-Wrap over head in desired position 2. All excess material to drape down over the back of the neck



FACE MASK

- 1. Slide Multi-Wrap over head and pull down over neck
- 2. Grab the top of the Multi-Wrap in the front and pull over the mouth and nose until it reaches the desired position. Adjust back as needed.

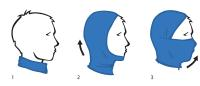


BANDANA

- 1. Tie a knot in the middle of the Multi-Wrap
- 2. Pull one end over the head into the desired position on the forehead 3. Move the knot to fit at the bottom of the hair line

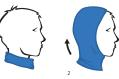


- BEANIE
- 1. Tie a knot at the middle of the Multi-Wrap
- 2. Pull one end over the head in the desired position on the forehead
- 3. Adjust the knot to fit at the top of the head



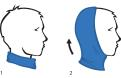
FULL FACE SHIELD

- 1. Slide Multi-Wrap over head and pull down over neck
- 2. Grab the top of the back of the Multi-Wrap and pull over the head until it reaches the desired position on the forehead
- 3. Pull the front of the Multi-Wrap over the mouth and nose



HOODIE

- 1. Slide Multi-Wrap over head and pull down over neck
- 2. Grab the top of the Multi-Wrap in the back and pull over the head until it reaches the desired position on the forehead



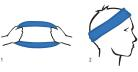
HALF HOODIE

- 1. Slide Multi-Wrap over head and pull down over neck
- 2. Grab the top of the back of the Multi-Wrap and pull upwards until it reached the desired position on top of the head



WRIST BAND

- 1. Stretch Multi-Wrap out to make a circle
- 2. Twist Multi-Wrap into a figure 8
- 3. Wrap both loops over the wrist and adjust accordingly



HEAD BAND

- 1. Stretch Multi-Wrap out to make a circle
- 2. Place around head as desired

WARNING!



NECK WRAP

1. Slide Multi-Wrap over head and pull down over neck

STRANGULATION HAZARD.

Not for use by children. Keep at least 3 feet away from cribs and children's beds. Wrap could become caught and result in strangulation or death. Do not use for dust or breathing protection