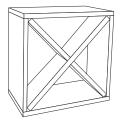
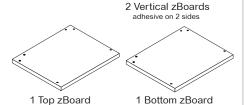
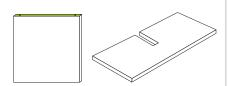
## **WINE CUBE 12 BOTTLES**





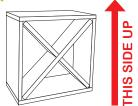






- 1 Back zBoard 2 Diagonal zBoards

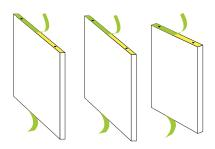
  WARNING: CHOKING HAZARD
  Small parts NOT for children under 3 years
- **Important**



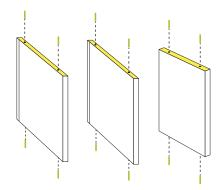
**CAUTION** placing unit on its side or back will compromise structural integrity. Use right side up.



- · Assemble your unit on a flat even surface
- Make sure zBoard surfaces are clean and dry
- When moving your Way Basics unit, lift from the bottom
- Indoor use only. Not in bathroom.



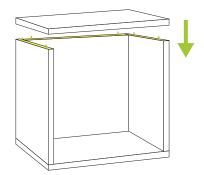
Carefully remove the protective layer leaving the 3M adhesive on zBoard (adhesive shown in yellow).



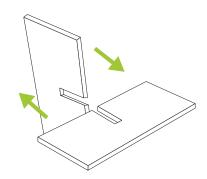
Place alignment pins in vertical zBoards and back zBoard.



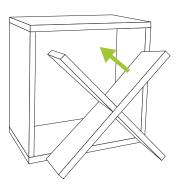
Align vertical zBoards and back zBoard to holes in the horizontal zBoard.



Align Top zBoard and press firmly to secure unit together.



Connect the Diagonal zBoards.



Position the Diagonal zBoards inside the cube as shown.

Enjoy building possibilities!