### WS603300TX

**Decorative Mirror** 

**Assembly Instruction** 



For assistance with assembly contact:
Southern Enterprises Inc.
Customer Service 1-800-633-5096
service@seidal.com
www.seidal.com



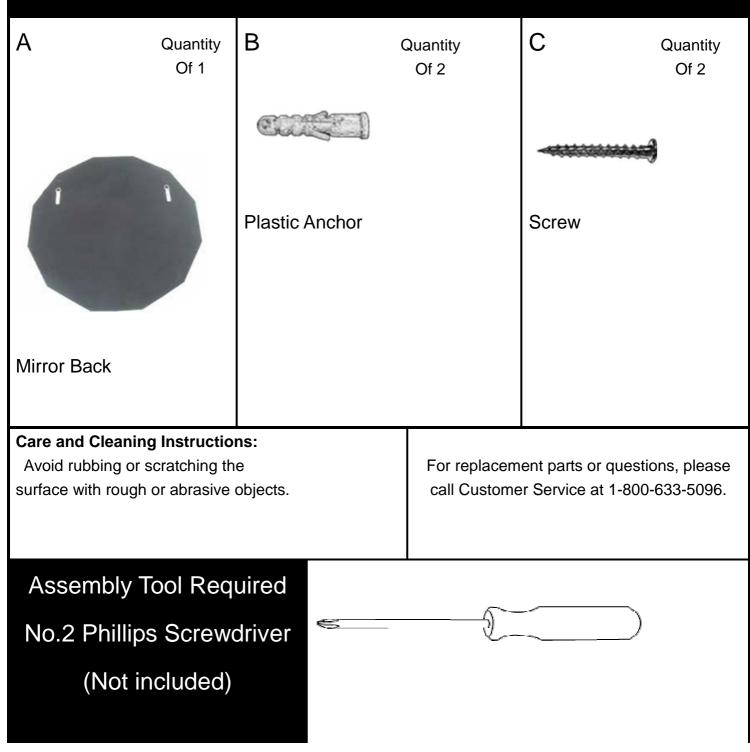
# WS603300TX Decorative Mirror Assembly Instruction

Please review all parts and hardware before disposing of any packaging.

Call Customer Service if missing hardware. Do not return to store/retailer.

Using a screw that is too long will cause damage.

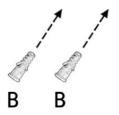
Before beginning assembly, separate each type of screw. Carefully study the screw diagrams below. You may receive extra hardware with your unit.




Tool List: Drill, 3/16" Drill Bit, Tape Measure and Pencil.

# WS603300TX Decorative Mirror Assembly Instruction

#### STEP:1



STEP: 2



#### STEP:

- Measure the distance between the 2 hinges located on the back of unit.
- 2. Locate a desired location on the wall, measure and mark the same distance as the back of unit.
- Drill two 3/16" diameter holes on wall. Insert Plastic Anchors (B) into the holes on wall.
- Insert Screws (C)
   into Plastic Anchors
   on the wall using
   Phillips screwdriver.
- 5. Hang the mirror using the hinges on the back of the unit onto the screws located on the wall and make sure it is secure.



Customer Service 1-800-633-5096 service@seidal.com Southern Enterprises, Inc. 600 Freeport Pkwy Ste: 200 Coppell, Texas 75019

| Parts Replacement Form   |             |                   |                 |
|--|-------------|-------------------|-----------------|
| Customer Information   |             |                   |                 |
| Name   |             |                   |                 |
| Address  |             |                   |                 |
| City/State/Zip Code  |             |                   |                 |
| Phone Number   |             |                   |                 |
| Please indicate where you purchased this item: Store/Website/Catalog |             |                   |                 |
|  |             |                   |                 |
| Please indicate color/size/style number:                             |             |                   |                 |
|  |             |                   |                 |
| Style No P   | arts Letter | Parts Description | Quantity Needed |
|  |             |                   |                 |
|  |             |                   |                 |

Please immediately examine this product carefully. Any request for missing parts or damage replacement must be received within 90 days of your receipt of the product. Replacement, if available, will be honored within this time frame. Parts will not be available for items arriving fully assembled. We do not recommend modifying product(s) and we are not responsible for any damages due to product modification(s). If damages or missing parts are not reported within 90 days of your receipt, we are under no obligation to provide parts or replacement merchandise.

Please contact Southern Enterprises at 800-633-5096 or in Dallas 972-869-0111/ 9am – 4pm Mon-Fri Central time if you have product issues or email us at service@seidal.com. Please ask for customer service representative for issues involving damages or replacement parts. Please ask for technical assistance

representative for any issues with product and assembly/construction.

Please contact the retailer that you purchased from for returns.



Customer Service
1-800-633-5096
service@seidal.com
Southern Enterprises, Inc.
600 Freeport Parkway, Suite 200
Coppell, Texas 75019