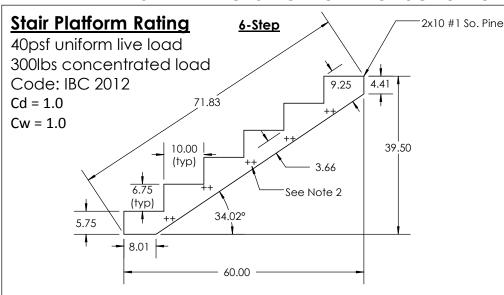
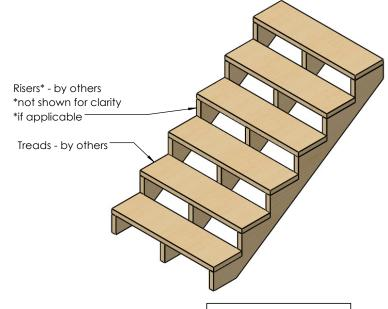
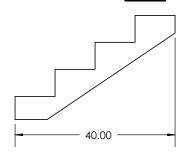
DRAFT - THIS DRAWING IS NOT FOR PRODUCTION OR FIELD REFERENCE UNTIL A FINAL DESIGN IS RELEASED





30.00

3-Step

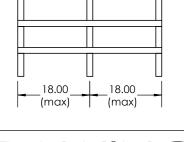


4-Step

Notes:

- Drawing provided for general review at merchant level to determine general compliance with building code requirements. Site specific design adjustments may be required, depending on service conditions. A site specific review by a registered design professional may be required - consult with local building official for site specific requirements.
- ++ Maximum 1" average knot size in body of the stringer (below tread blocks). 2. The continuous section is graded per SPIB grading rules for No. 1 SP.
- 3. This design was engineered and/or tested to meet the requirements of the building code and design loads stated above. Portions of this design may vary from the guidelines shown in AWC's Prescriptive Residential Wood Deck Construction Guide.
- Retain a qualified 3rd party inspection agency to conduct required quality 4. control inspections for pre-fabricated components.
- The determination of appropriate use conditions remains the responsibility of 5. the building designer or user/contractor.
- Fastening schedule by end user/contractor/building designer. 6. Copyright 2016, UFP Moultrie, LLC

5-Step 50.00



UNLESS OTHERWISE SPECIFIED:			NAME	DATE
DIMENSIONS ARE IN INCHES TOLERANCES: FRACTIONAL± ANGULAR: MACH± BEND ± TWO PLACE DECIMAL ± THREE PLACE DECIMAL ± MATERIAL WOOD	DRAWN		NDA	8/9/2016
	LAST REV.	1	NDA	8/18/2016
	ENG APPR.		JS	8/18/2016
	MFG APPR.			
FINISH	DO NOT COALE DRAWING			

UFP Moultrie, LLC

Natural DO NOT SCALE DRAWING

DRAWING

TITLE:

Home Depot Stair Stringer 6.75/10/2x10

SIZE	Job No.	84524		REV
A	Dwg No.	IN1813	IN181302	
SCAL	F: 1:24		SHFF	T 1 OF 1

PROPRIETARY AND CONFIDENTIAL

THE INFORMATION CONTAINED IN THIS DRAWING IS THE SOLE PROPERTY OF UFP. ANY REPRODUCTION IN PART OR AS A WHOLE WITHOUT THE WRITTEN PERMISSION OF UFP IS PROHIBITED.