Banbury® Technical Specification

Pivoting Paper Holder

Y2<u>608</u>

Stock Numbers:

- Y2608BN Pivoting Paper Holder **Brushed Nickel Finish**
- Y2608BRB Pivoting Paper Holder Mediterranean Bronze Finish
- Y2608CH Pivoting Paper Holder **Chrome Finish**

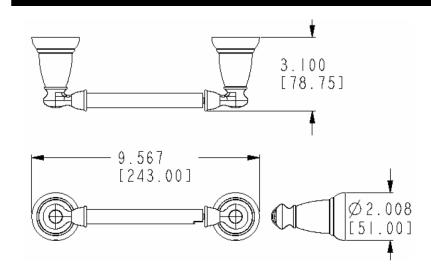
Materials:

Pivoting Paper Holder post is die cast from highest quality zinc alloy (Zamac). Casting is plated Chrome, **Brushed Nickel or Mediterranean** Bronze. The Pivoting Paper Holder arm is stainless steel.



for looks. Buy it fo

Dimensions:



Installation Instructions:

- 1. Position the mounting template on the wall in the desired location.
- 2. Using a level, align the template and tape it to the wall.
- Drill two 5/16" holes at each mounting plate location that 3. corresponds to your product.
- 4. We recommend using the horizontal holes for drywall installation.
- 5. Remove the template from the wall.
- 6. Fold ends of the plastic toggle together and insert into each hole in the wall.
- 7. Lightly tap anchors until flush with the wall.
- 8. One at a time, insert plastic pin into each of the anchors and lightly tap to activate anchor.
- 9. Remove pin and repeat on all anchors.
- 10. One at a time, place each mounting plate over anchors (notch facing downward) and insert screws through plate into anchors.
- 11. Tighten screws.
- 12. Position each end post with setscrews facing down and place over both mounting plates. Tighten the setscrews.

Cleaning Instructions:

To preserve the fine finish of this product, clean only with a soft damp cloth. Dry well. Do not use commercial or abrasive cleaners.

Stock Number:

Pivoting

Paper Holder By Creative Specialties

25300 AL MOEN DRIVE • NORTH OLMSTED, OH 44070 CORPORATE HEADQUARTERS: (800) 321-8809 • FAX: (800) 848-6636 INTERNATIONAL: (440) 962-2000 • FAX: (440) 962-2726 CUSTOMER SERVICE (USA): 800-882-0116 • FAX: (888) 379-2720 WWW.MOEN.COM

Banbury® Technical Specification

18" & 24" Towel Bars

Y2618 & Y2624

Stock Numbers:

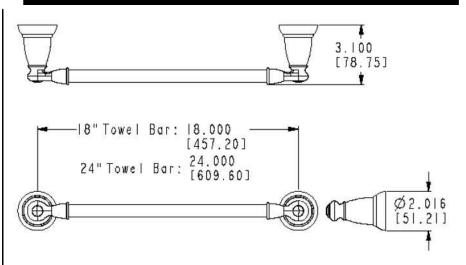
- Y2618BN 18" Towel Bar Brushed Nickel Finish
- Y2624BN 24" Towel Bar Brushed Nickel Finish
- Y2618BRB 18" Towel Bar Mediterranean Bronze Finish
- Y2624BRB 24" Towel Bar Mediterranean Bronze Finish
- Y2618CH 18" Towel Bar Chrome Finish
- Y2624CH 24" Towel Bar Chrome Finish

Materials:

Towel Bar post is die cast from highest quality zinc alloy (Zamac). Casting is plated Chrome, Brushed Nickel or Mediterranean Bronze. **Towel Bar** is aluminum for Brushed Nickel and Chrome finishes and stainless steel for Mediterranean Bronze.



Dimensions:



Installation Instructions:

- 1. Position the mounting template on the wall in the desired location.
- 2. Using a level, align the template and tape it to the wall.
- 3. Drill two 5/16" holes at each mounting plate location that corresponds to your product.
- 4. We recommend using the horizontal holes for drywall installation.
- 5. Remove the template from the wall.
- 6. Fold ends of the plastic toggle together and insert into each hole in the wall.
- 7. Lightly tap anchors until flush with the wall.
- 8. One at a time, insert plastic pin into each of the anchors and lightly tap to activate anchor.
- 9. Remove pin and repeat on all anchors.
- 10. One at a time, place each mounting plate over anchors (notch facing downward) and insert screws through plate into anchors.
- 11. Tighten screws.
- 12. Assemble the Towel Bar and posts.
- 13. While assembled, position each end post with setscrews facing down and place over both mounting plates. Tighten the setscrews.

Cleaning Instructions:

To preserve the fine finish of this product, clean only with a soft damp cloth. Dry well. Do not use commercial or abrasive cleaners.

Stock Number:_

Towel Bar

By Creative Specialties

25300 AL MOEN DRIVE • NORTH OLMSTED, OH 44070 CORPORATE HEADQUARTERS: (800) 321-8809 • FAX: (800) 848-6636 INTERNATIONAL: (440) 962-2000 • FAX: (440) 962-2726 CUSTOMER SERVICE (USA): 800-882-0116 • FAX: (888) 379-2720 WWW.MOEN.COM

©Copyright Creative Specialties International

Banbury® Technical Specification

Towel Ring

Y2686

Stock Numbers:

- Y2686BN Towel Ring **Brushed Nickel Finish**
- Y2686BRB Towel Ring Mediterranean Bronze Finish
- Y2686CH – Towel Ring Chrome Finish

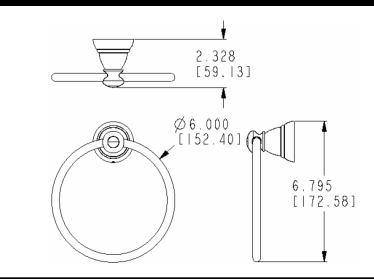
Materials:

Towel Ring post is die cast from highest quality zinc alloy (Zamac). Casting is plated in Chrome, Brushed Nickel or Mediterranean Bronze. **Towel ring** is aluminum for Brushed Nickel and Chrome finishes and stainless steel for Mediterranean Bronze.



a Division of 🚺 MOEN for looks. Buy it fo

Dimensions:



Installation Instructions:

- Remove mounting plate from hardware pack. 1.
- 2. Position the mounting plate on the wall at desired location with "UP" facing you. Mark hole locations.
- 3. Drill two holes as marked using a 5/16" drill bit.
- 4. Fold ends of the plastic toggle together and insert into each hole in the wall.
- 5. Lightly tap anchors until flush with the wall.
- 6. One at a time, insert plastic pin into each anchor and lightly tap to activate anchor.
- 7. Place the mounting plate on the wall over the installed wall anchors with "UP" facing you.
- 8. Tighten screws.
- 9. Place decorative product over the mounting plate with setscrew facing down and tighten setscrew.

Cleaning Instructions:

To preserve the fine finish of this product, clean only with a soft damp cloth. Dry well. Do not use commercial or abrasive cleaners.

Stock Number:

Towel Ring

By Creative Specialties

25300 AL MOEN DRIVE • NORTH OLMSTED, OH 44070 CORPORATE HEADQUARTERS: (800) 321-8809 • FAX: (800) 848-6636 INTERNATIONAL: (440) 962-2000 • FAX: (440) 962-2726 CUSTOMER SERVICE (USA): 800-882-0116 • FAX: (888) 379-2720 WWW.MOEN.COM

©Copyright Creative Specialties International