# 30"FARMER SINK

Cat. No. FS30





Top: 29-3/4" W x 17-7/8" D

Base: 29-1/2" W x 17-1/4" D

H: 10"

#### FS30 WIRE GRID available

\*Please do NOT cut countertop without template or actual product.

## **Interior Dimensions:**

Top: 27-%"W x 15-%"D Base: 27-%"W x 15-½"D Basin Depth: 8-3%"

# **Features:**

- ► Fine fire clay for durability
- ► Walls are 1" thick
- ► Can be used with garbage disposals
- ► Flange extension NOT required
- ► No overflow
- ►IAPMO approved
- ► Finished on all 4 sides

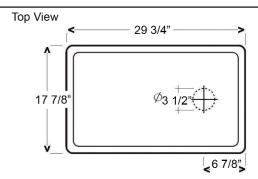
## **Colors:**

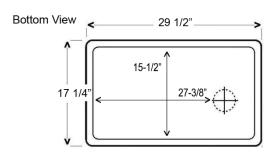
WH White BQ Bisque




### **Compliance Certification**

Meets or exceeds the following specifications: ASME 112.19.2.2013 for fine fire clay for durability.







Dimensions of fixture are nominal and may vary within the range of tolerances established by ANSI Standard A112.19.2.2013 Dimensions and specifications subject to change without notice.