

Type of Appliance

• Temperature controlled, continuous flow, gas hot water system

• Certified for installation in manufactured (mobile) homes

• Forced combustion

Rinnai Model Number

Operation / Installation

Minimum/Maximum Gas Rate (Input)

**Electrical** 

**Electrical Consumption** 

**Amperage** 

**Ignition System** 

**Hot Water Capacity** 

**Temperature** 

**Temperature (without remote)** 

Installation

**Uniform Energy Factor (UEF)** 

**Service Connections** 

**Isolation & Pressure Relief Valves Included** 

**Water Flow Control** 

Minimum/Maximum Water Supply Pressure

REU-VC2528WD-US

Forced combustion; outdoor only

10,300 - 180,000 BTU/h

Appliance: AC 120 Volts - 60 Hz

Controller: DC 12 Volts

Normal: 57 w Standby: 2 w Anti-frost protection: 104 w Max with pump: 8A Max without pump: 4A Fuse: 10A

Direct electronic ignition

Minimum flow rate: 0.26 GPM (1 I/min)

Minimum activation flow rate: 0.4 GPM (1.5 l/min)

Maximum flow rate: 7.5 GPM (28.4 l/min)

98° - 120° F (37° - 49° C) (factory default) Maximum temperature is selectable at 120° F(49° C) or at 140° F(60° C); 98° - 160° F(37° - 71° C) available with the MCC-91-2 controller for commercial and hydronic applications

120° F (49° C) (factory default) or 140° F (60° C)

Outdoor only

0.81

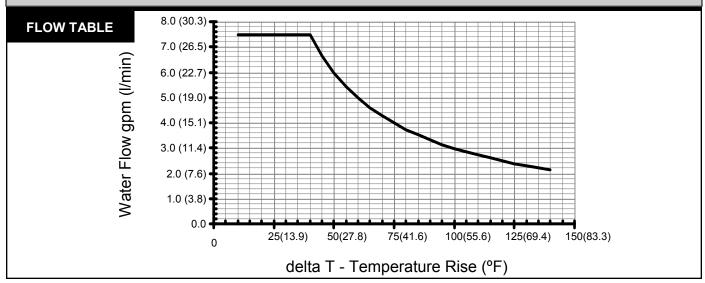
Gas supply: 3/4 inch MNPT Cold water inlet: 3/4 inch MNPT

Hot water outlet: 3/4 inch MNPT

Isolation Valves are certified to NSF/ANSI 61 for potable water

Water flow sensor, electronic water control device and fixed by-pass 20 - 150 PSI (138-1035 KPa) (recommended 30-80 PSI (209 - 552 KPa for optimal performance)

Rinnai is continually updating and improving products; therefore, specifications are subject to change without prior notice. Local, state, provincial and federal codes must be adhered to prior to installation.











## RL75e (VC2528WD-US

**External Recirculation Pump Control** 

**Water Temperature Control** 

Controller

**Controller Cable Safety Devices** 

**Clearances from Combustibles** 

**Clearances from Non-combustibles** 

\*24 inches required for serviceability

Min. / Max. Gas Supply Pressure

Manifold Gas Pressure (inches W.C.) (sea level)

**NOx** 

Rinnai Circ-Logic™: Recirculation program cycles external pump

Simulation feed forward and feedback

MC-91-2US (included)

Deluxe controller: MC-100V-1US (optional) Bathroom controller: BC-100V-1US (optional)

MCC-91-2US (optional; for hydronic and commercial applications)

MC-195T-US (optional; for use with Circ-Logic)

Non-polarized two-core cable, minimum 22 AWG

- Flame failure Flame Rod
- Boiling protection
- Combustion fan rpm check
- Over current glass fuse
- Remaining flame (OHS)
- · Thermal fuse
- · Automatic frost protection
- Top of heater 12 inches(305mm)
- Front (Panel) 24 inches(610mm)
- Front (Exhaust) 24 inches(610mm) •
- Top of heater 2 inches(51mm)
- Front (Panel) 0 inches \*
- Back of heater 0 inches
- Bottom of heater 12 inches(305mm)
- Sides of heater 6 inches(152mm)
- · Back of heater 0 inches
- Bottom of heater 2 inches(51mm)
- Front (Exhaust) 24 inches(610mm) Sides of heater 1/8 inch(3.2mm)

Natural Gas: min 4" W.C. (10mbar) max 10.5" W.C. (26.1mbar) Propane Gas: min 8" W.C. (20mbar) max 13.5" W.C. (33.6mbar)

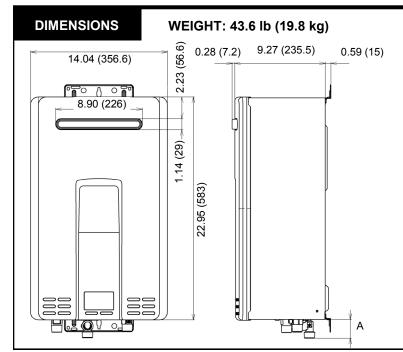
Natural Gas: high fire 2.0" W.C. (5.0mbar) low fire 0.52" W.C. (1.30mbar) Propane Gas: high fire 3.5" W.C. (8.7mbar) low fire 0.80" W.C. (2.00mbar)

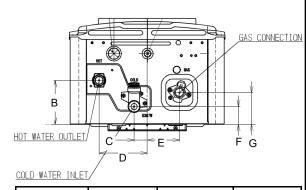
Complies with South Coast Air Quality Management District 14 ng/J or 20 ppm NOx emission levels

## Limited Warranty

Heat exchanger: 12 years\* for residential, 10 years for residential and space heating, and 5 years\* for commercial; All other parts: 5 years\*; Labor: 1 year;

(\* 3 years from date of purchase when used as a recirculating water heater within a hot water recirculation loop, where the water heater is in series with a recirculation system and all recirculating water flows through the water heater, and where an aquastat/thermostat, timer, or an on-demand recirculation system is not incorporated.) Refer to the manual for complete warranty information.





DIMENSION	Inches (mm)	DIMENSION	Inches (mm)
A (GAS)	1.31 (33.2)	D	4.33 (110)
A (COLD)	1.93 (49)	E	2.91 (73.8)
A (HOT)	1.35 (34.4)	F	1.61 (40.8)
В	3.96 (100.7)	G	2.87 (73)
С	1.17 (29.8)		