

Kidde Wire-Free Alarm Network Setup

Please Read All Instructions First!



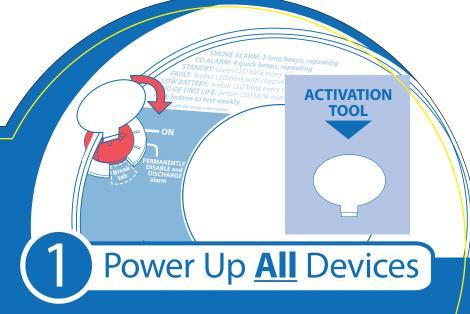


Section 1 Quick Start Wire-Free Network Setup

Section 2

Adding a Device to an Existing Network

Section 3
Resetting a Device



Locate the red wheel on the back of the device. Turn the red wheel to the "ON" position on ALL devices using the included tool.

Once powered, the light rings will glow red.



Press & hold the button on only <u>ONE</u> device until you hear 2 beeps. Release button. You will hear "Searching for other devices."

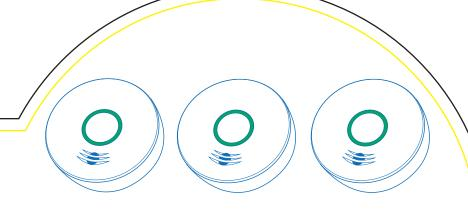
The light will pulse green and device will sound a continuous "sonar" ping until step 4 is completed.



Wait until all devices have connected to network.
Once connected, each device will speak:
"Success now connected!"

Once connected, the lights will glow green.



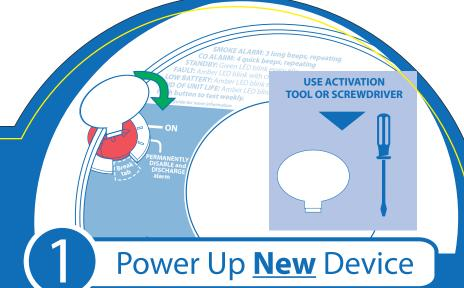


Setup Complete!

If all devices flash green and the "sonar" ping has stopped, the devices are now connected. Congratulations!

Please mount alarms in your home.
Refer to user guide for detailed
installation instructions.

Section 2 Adding a Device to an Existing Network



Locate the red wheel on the back of the device being added to the network. Using the activation tool or a standard screwdriver, turn the red wheel to the "on" position.

Once powered, the light ring will glow red.



The light will pulse green and device will sound a continuous "sonar" ping until step 4 is completed.




Wait until the new device has connected to the network. Once connected, the new device will speak: "Success now connected!"

Once connected, the light ring will glow green.



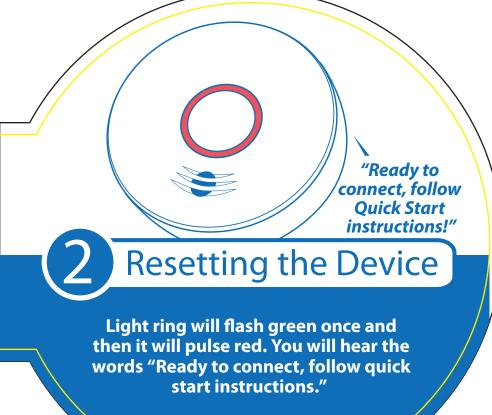
Section 3 **Resetting Your Device**

If you encounter an issue at any point during the wire-free network setup process, you may reset the device by following the subsequent directions.



Resetting the Device

Press & hold the button on the device for 8-9 seconds until you hear 3 beeps. Release button. You will hear the words "Resetting wireless settings."



Device has been reset.

Need more help getting started?

Visit **kidde.com/wirefreealarms** to view video tutorials or scan the QR code below.





Consult the User Guide for more detailed instructions on product installation and use.

2556-7203-00 Rev A