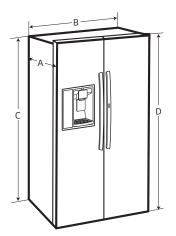
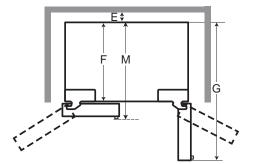


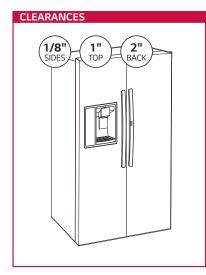
## LSXS26326\* **QUICK INSTALL & CLEARANCES**

For full installation directions/clearances please refer to the corresponding User Manual and Installation Guide.

DIMENSIONS/CLEARANCES/WEIGHT				
Α	Depth without Handles		34"	
В	Width		35-7/9"	
С	Height to Top of Case		69-3/8"	
D	Height to Top of Door Hinge		70-1/4"	
Е	Back Clearance		2"	
F	Depth without Door		29-1/16"	
G	Depth (Total with Door Open)	)	51-1/8"	
Μ	Depth with Handles		36-5/16"	
Width (Door Open 90° with Handle)			44-1/5"	
Width (Door Open 90° without Handle)			39-1/4"	
Door Edge Clearance with Handle			1-3/8"	
Door Edge Clearance without Handle		ndle	3/8"	
Installation Clearance		Sides	Sides 1/8", Top 1", Back 2"	
Weight (Unit/Carton)			278 lbs. / 304 lbs.	
Car	rton Dimensions (WxHxD)	38 -1/2" x 7	72-1/4" x 37-31/64"	









## CONNECTING POWER AND SECURING SPACE FOR WATER SUPPLY PIPE

(1

(152mr

(14)

8-1/2"(220n 

ace for po

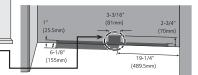
Installation space for

water supply pipe

## Power connection

The location of the 115V 60Hz power connector must be located on the rear side of the product as shown in the picture.

When installing the product, make sure to check whether the cord is hung on the hook on the rear side so that it is not pressed on the refrigerator. Damaged power cord can cause a fire.



## Place the water hose for ice maker and water dispenser as shown in the picture, and prepare hose to rote up from the floor. (Copper pipe with diameter of 5/16"(8mm) is recommended for the water hose.) If the water pipe and water hose is located far from the product, bury the water hose on the floor and provide appropriate treatment.

- A Make sure the location of the water supply pipe is within the marked range.
- A Before connecting the power, always make sure to ground the product. (If the product is not grounded, the user may be able to feel the electricity due to the minute leakage current when touching the refrigerator door handle or side corner and when the product) group of the product of the second secon even when there is no issue with the product.)
- ▲ Do not ground the product to gas pipe, plastic water pipe or telephone wire etc. It can cause electric shock and explosion.